# **REQUEST FOR BIDS BURIEN PARK** FIRE MONITORING SYSTEM UPGRADE 500 S.W. 148<sup>TH</sup> STREET **BURIEN, WA 98166 RELEASED BY:** King County Housing Authority **CAPITAL CONSTRUCTION DEPARTMENT** 700 ANDOVER PARK WEST, SUITE C **TUKWILA, WA 98188 BID DATES ISSUANCE DATE: MARCH 8, 2023 DUE DATE: MARCH 29, 2023 TIME: 1:00PM**



# **TABLE OF CONTENTS SECTIONS**

- A. INFORMATIONAL FORMS
- **B. BID PROPOSAL**
- **BB.** NO PARTICIPATION RESPONSE FORM
- C. CONTRACT DOCUMENTS
- **D.** THIRD PARTY REPORTS
- **E. DRAWINGS AND SPECIFICATIONS**



# **A - SECTION**

### INFORMATIONAL FORMS

- A.1 Invitation to Bid
- A.2 Notice to All Bidders
- A.3 Instructions to Bidders for Contracts (form HUD 5369)
- A.4 Fair Housing / Accessibility Notice
- A.5 Pre-Bid Conference MANDATORY ATTENDANCE
- A.6 **Project Wage Rates**
- A.7 Tax Applications
- A.8 Section 3
  - a. Clause
  - b. Supplemental Instruction to Bidders
- A.9 Progress Payment Suspension Criteria
- A.10 Executive Order 11246 (as Amended)
- A.11 Compliance with Executive Order 13496
- A.12 Requirements for Public Works Jobs
  - a. Requirements for Public Works Jobs
  - b. Screenshots of Intent
  - c. Requirements for Certified Payroll



# **INVITATION FOR BID**

# DUE DATE: March 29, 2023

The King County Housing Authority (KCHA) will accept bids from qualified general contractors to furnish labor, materials and necessary equipment to perform the following:

### SCOPE OF WORK: BURIEN PARK FIRE MONITORING SYSTEM UPGRADE

Burien Park was built in 1983 and consists of one-hundred and two (102) one (1) bedroom apartments in a three plus (3+) story wood framed apartment building. The building has two (2) elevators, one (1) lobby, and a basement which contains the following: maintenance room, crawl space, one (1) electrical room, one (1) elevator machine room, one (1) storage room, one (1) lounge area, one (1) laundry room, one (1) garbage room, one (1) office room, and (1) common corridor, three (3) three-story stairwells, two (2) elevators. The first, second and the third floors all contain two (2) lounge rooms, two (2) laundry rooms, two (2) storage rooms, two (2) elevators and common corridors. The first floor also contains a front entry, one (1) multi-purpose room and two (2) restrooms. In addition, the building houses ten (10) ADA type units, two (2) on the first floor and four (4) on the second and third floors. The majority of the population consists of the elderly and disabled. KCHA had hazardous materials testing completed in 2022 with no detection of Asbestos Containing Material (ACM) or Led Base Paint (LBP).

The Burien Park Fire Monitoring System Upgrade is design-build in nature and shall be allinclusive for a complete turnkey system that meets all standards, KCHA specifications and plans, applicable codes, and permit requirements. KCHA has added elements to the system that may exceed jurisdictional standards. To ensure all KCHA project details are included in the Contractor's design, the Contractor will need to submit shop drawings of the new fire monitoring system to KCHA for approval before being submitted for review by the Fire Marshall. In the bid documents, KCHA has provided a site assessment of existing fire monitoring system with upgrade recommendations, and a system code analysis for new system requirements. It is up to the Contractor to design a system using the recommendations provided.

All new wiring must be concealed behind Gypsum Wall Board (GWB) or in KCHA-approved line covers. There may be variations in the layout from the plan depictions, and it is the Contractor's responsibility to verify actual conditions. The Contractor is to carry a contingency in their bid proposal accounting for variations and will be responsible for all wiring, device installation, routing, connections, testing, and restoration of the interior and exterior elements affected by the work. The Contractor will keep the active alarm system running until the new fire monitoring system is activated. The duration of this project is ninety (90) calendar days from Notice to Proceed.

The Contractor must take all precautions to provide a safe work site for the residents, staff, and workers. The Contractor is to provide two-week look-ahead schedules throughout the project so that KCHA staff can notify residents of unit entries 48 hours in advance. The Contractor is responsible for protecting both tenant/KCHA physical assets and is required to mitigate dust and debris using tarps, zip walls, HEPA vacuums, etc. The Contractor to provide the Owner a turnkey fire monitoring system and include all design, reviews, permits, testing, materials, labor, and equipment in bid.

For complete scope, please see E.1 Scope of Work and Technical Specifications



### **DRAWINGS – PROJECT MANUAL DISTRIBUTION:**

Drawing and bid documents can be downloaded from: <u>https://www.kcha.org/business/construction/open</u>

### **PRE-BID CONFERENCE:**

PRE-BID CONFERE	INCE:
Date:	March 15, 2023
Time:	11:00 am
Jobsite Address:	500 S.W. 148th Street, Burien, WA 98166
Notation:	Attendance of the Pre-Bid Site Visit is MANDATORY.
Questions /	Direct Questions, Requests or Clarification by Email or Fax to:
Contact Person:	Project Manager: Don Hatfield
	Email Address: donaldh@kcha.org
	Phone Number: 206-574-1213
	No Later Than: March 22, 2023
Website Posting:	https://www.kcha.org/business/construction/open
Webbite Fosting.	All responses shall be in the form of Addenda
	All Addenda(s) will post As Occurs
	Plan Holder's List posts every Friday
	Than Holder's List posts every Theay
<b>BIDS ARE DUE:</b>	
Date:	March 29, 2023
Time:	1:00 pm
	•
Address:	King County Housing Authority
	600 Andover Park West, Tukwila, WA 98188
Submittal Procedure:	Envelope MUST BE:
	a. Sealed
	b. List Name and Address of your Firm/Company
	c. List Due Date and Time
	d. List Project Name:
	BURIEN PARK FIRE MONITORING SYSTEM UPGRADE
	e. Mailing / Shipping Package or Wrapping <b>must also be marked</b> with this
	information.
KCHA Process:	All Bids MUST BE Time and Date Stamped at King County Housing
	Authority's Central Campus by the above Due Date and Time.
	a. No Bids will be accepted after that Date and Time.
	b. No Bids Faxed or Emailed will be accepted.
	c. Bids should be dropped off at the front desk at
	600 Andover Park West, Tukwila, WA 98188.
	d. Bids will be accepted between <b>NOON – 1:00PM ONLY</b> .
	e. A KCHA representative will be present at the front desk to time stamp
	bids.
	f. There will be NO PUBLIC READING of the bids.
	g. At 1:00PM bidding will be closed and KCHA staff (project manager,
	project specialist and a department manager acting as witness) will
	tabulate the bids and notify bidders by email of the bid results.
	<b>**NOTE:</b> Contractors have the option to mail in bids, but bids must be received
	by the deadline of 1:00PM. KCHA does not recommend mailing in bids due to
	possible complications or difficulties that may arise with the mail delivery.
	possible complications of anticatiles that may arise with the mail derivery.



### **BID BOND OR CERTIFIED CHECK:**

Amount:	Five (5%) Percent of the Total bid must accompany Each Bid greater than one
	hundred fifty (\$150,000) dollars.
Payable to:	King County Housing Authority
Process:	Bid Bond or Certified Check will be returned to the Unsuccessful Bidders within
	Ten (10) Days after the Contract Award.

BONDS MUST BE ORIGINAL, NO PHOTOCOPIES OR SCANNED BONDS WILL BE ALLOWED

### **COVID-19 REQUIRED COMPLIANCE**

Contractor's employees and all sub-contractors' employees will be required to wear a mask if they are in a building or a resident's unit. Contractor shall report to KCHA any COVID positive or exposed employees so KCHA can determine if any follow-up is required. All sub-contractors are to report any COVID positive or exposed employees to the Contractor.

#### **ASSURANCE OF COMPLETION:**

Projects valued over one hundred fifty thousand (\$150,000) dollars **require** a one hundred (100%) percent Performance and Payment Bond. (See Section C – Contract Documents)

### **BONDING CAPACITY:**

Provide **with your bid proposal**, a written statement from the contractor's bonding agent of the contractor's ability and capacity for providing a one hundred (100%) percent Performance and Payment Bond for the project. The statement shall be made on the official letterhead of the bonding company and signed by an authorized agent of the bonding company.

### **BONDING & INSURANCE FOR CONTRACT AWARD:**

The contract award will be contingent on full performance bonding, or equivalent and contractor's ability to meet KCHA insurance requirements as outlined in the bid documents.

### HUD NON-ROUTINE MAINTENANCE WAGE RATES:

Bidders should note that the current HUD Non-Routine Maintenance wage rates and weekly payroll reporting requirements apply to this project.

#### WASHINGTON STATE REQUIREMENT:

All contractors and subcontractors working on this project are required to file a "Statement of Intent to Pay Prevailing Wages", "Affidavit of Wages Paid" and certified payroll with L&I. (See Form **A.12** for additional information.)

#### **EEOE:**

The King County Housing Authority is an Equal Employment Opportunity Employer and strongly encourages minority-owned and women-owned businesses, socially and economically disadvantaged businesses, and small businesses to submit bids or to participate as subcontractors and suppliers on KCHA Contracts.

### KCHA RESERVED RIGHTS:

The King County Housing Authority reserves the right to reject any or all bids or to waive any informality in the bidding. No bid shall be withdrawn for a period of thirty (30) calendar days subsequent to the opening of the bids without the written consent of KCHA.

The King County Housing Authority also reserves the right to reject all bids, for any reason, prior to Contract Execution.



### **PUBLIC RECORDS:**

All information submitted to KCHA will become public records, as per RCW 42.56. If you are submitting information, which you think is confidential and/or proprietary to your business, KCHA recommends that you do not submit that information, as KCHA cannot guarantee that type of information will be withheld from a public disclosure request.

### **PLAN CENTERS:**

Bid documents, including drawings, specifications and conditions of the agreements may be examined at the following offices:

BUILDERS EXCHANGE OF WA	CONTRACTOR PLAN CENTER	
2607 Wetmore Ave.	5468 SE International Way	
Everett, WA 98201	Milwaukie, OR 97222	
www.bxwa.com	www.contractorplancenter.com	
425-258-1303	503-650-0148	
DAILY JOURNAL OF COMMERCE	DODGE CONSTRUCTION	ISOFT
	NETWORK	C
<u>www.djc.com</u>	www.construction.com	<u>www.isqft.com</u>
206-622-8272	877-784-9556	800-364-2059 x7051

The King County Housing Authority is an Equal Employment Opportunity Employer and strongly encourages minority-owned and women-owned businesses, socially and economically disadvantaged businesses, and small businesses to submit bids or to participate as subcontractors and suppliers on KCHA Contracts.

The King County Housing Authority reserves the right to reject any or all bids or to waive any informality in the bidding. No bid shall be withdrawn for a period of thirty (30) calendar days subsequent to the opening of the bids without the written consent of KCHA.

<b>PUBLICATION:</b>	Daily Journal of Commerce	Daily
	The Seattle Medium	Wednesday
	Northwest Asian Weekly	Thursday
	KCHA Web Site	www.kcha.org/business/construction/open

### **CONTACT PERSON:**

Don Hatfield 206-574-1213 Donaldh@kcha.org Project Manager Phone Number Email Address



### EXAMPLE OF <u>SEALED</u> ENVELOPE PROCEDURE / PREPARATION:

FROM:

ENTER YOUR COMPANY NAME Street Address City, State, Zip Code

TO:

KING COUNTY HOUSING AUTHORITY CAPITAL CONSTRUCTION DEPARTMENT 700 Andover Park West, Suite C Tukwila, WA 98188

BID DUE:

Date: March 29, 2023 Time: 1:00 PM

PROJECT NAME: BURIEN PARK FIRE MONITORING SYSTEM UPGRADE

### Upon Receipt, the Envelope will be Time and Date Stamped by King County Housing Authority



# NOTICE TO ALL BIDDERS

In order to be considered as **RESPONSIVE BIDS**, all bidders <u>MUST</u> submit Signed Section B forms no later than the **Bid Due Date and Time**:

- B.1 Bid Form
- **B.2** Bidder's Experience Record
- **B.3** Contractor Certification
- **B.4** Non-Collusive Affidavit
- **B.5** Equal Opportunity
- **B.6** Bid Security (Submit only for bids greater than \$150,000)
- **B.7** Debarment / Suspension Compliance Certification
- **B.8** Proposed Subcontractor List
- B.9 Section 3
  - a. Business Certification
  - b. Subcontractor Work Plan
- **B.10** Harassment and Discrimination Policies
- **B.11** WMBE Survey (Form is not required to be responsive, but requested)
- B.12 Preliminary Project Schedule Provided by Contractor

# From HUD Website 2021

# U.S. Department of Housing and Urban Development

Office of Public and Indian Housing

# Instructions to Bidders for Contracts Public and Indian Housing Programs

Previous edition is obsolete

# FORM 5369

### Instructions to Bidders for Contracts

Public and Indian Housing Programs

### **Table of Contents**

Cla	ause	Page
1.	Bid Preparation and Submission	1
2.	Explanations and Interpretations to Prospective Bidders	s 1
З.	Amendments to Invitations for Bids	1
4.	Responsibility of Prospective Contractor	1
5.	Late Submissions, Modifications, and Withdrawal of Bid	s 1
6.	Bid Opening	2
7.	Service of Protest	2
8.	Contract Award	2
9.	Bid Guarantee	3
10	. Assurance of Completion	3
11	. Preconstruction Conference	3
<del>12</del>	. Indian Preference Requirements	<del>3</del>

### 1. Bid Preparation and Submission

(a) Bidders are expected to examine the specifications, drawings, all instructions, and, if applicable, the construction site (see also the contract clause entitled **Site Investigation and Conditions Affect-***ing the Work* of the *General Conditions of the Contract for Construc-tion*). Failure to do so will be at the bidders' risk.

(b) All bids must be submitted on the forms provided by the Public Housing Agency/Indian Housing Authority (PHA/IHA). Bidders shall furnish all the information required by the solicitation. Bids must be signed and the bidder's name typed or printed on the bid sheet and each continuation sheet which requires the entry of information by the bidder. Erasures or other changes must be initialed by the person signing the bid. Bids signed by an agent shall be accompanied by evidence of that agent's authority. (Bidders should retain a copy of their bid for their records.)

#### (c) Bidders must submit as part of their bid a completed form HUD-5369-A, "Representations, Certifications, and Other-Statements of Bidders." NO LONGER REQUIRED BY HUD

(d) All bid documents shall be sealed in an envelope which shall be clearly marked with the words "Bid Documents," the Invitation for Bids (IFB) number, any project or other identifying number, the bidder's name, and the date and time for receipt of bids.

(e) If this solicitation requires bidding on all items, failure to do so will disqualify the bid. If bidding on all items is not required, bidders should insert the words "No Bid" in the space provided for any item on which no price is submitted.

(f) Unless expressly authorized elsewhere in this solicitation, alternate bids will not be considered.

(g) Unless expressly authorized elsewhere in this solicitation, bids submitted by telegraph or facsimile (fax) machines will not be considered.

(h) If the proposed contract is for a Mutual Help project (as described in 24 CFR Part 905, Subpart E) that involves Mutual Help contributions of work, material, or equipment, supplemental information regarding the bid advertisement is provided as an attachment to this solicitation.

# 2. Explanations and Interpretations to Prospective Bidders

(a) Any prospective bidder desiring an explanation or interpretation of the solicitation, specifications, drawings, etc., must request it at least 7 days before the scheduled time for bid opening. Requests may be oral or written. Oral requests must be confirmed in writing. The only oral clarifications that will be provided will be those clearly related to solicitation procedures, i.e., not substantive technical information. No other oral explanation or interpretation will be provided. Any information given a prospective bidder concerning this solicitation will be furnished promptly to all other prospective bidders as a written amendment to the solicitation, if that information is necessary in submitting bids, or if the lack of it would be prejudicial to other prospective bidders.

(b) Any information obtained by, or provided to, a bidder other than by formal amendment to the solicitation shall not constitute a change to the solicitation.

### 3. Amendments to Invitations for Bids

(a) If this solicitation is amended, then all terms and conditions which are not modified remain unchanged.

(b) Bidders shall acknowledge receipt of any amendment to this solicitation (1) by signing and returning the amendment, (2) by identifying the amendment number and date on the bid form, or (3) by letter, telegram, or facsimile, if those methods are authorized in the solicitation. The PHA/IHA must receive acknowledgement by the time and at the place specified for receipt of bids. Bids which fail to acknowledge the bidder's receipt of any amendment will result in the rejection of the bid if the amendment(s) contained information which substantively changed the PHA's/IHA's requirements.

(c) Amendments will be on file in the offices of the PHA/IHA and the Architect at least 7 days before bid opening.

### 4. Responsibility of Prospective Contractor

(a) The PHA/IHA will award contracts only to responsible prospective contractors who have the ability to perform successfully under the terms and conditions of the proposed contract. In determining the responsibility of a bidder, the PHA/IHA will consider such matters as the bidder's:

- (1) Integrity;
- (2) Compliance with public policy;
- (3) Record of past performance; and
- (4) Financial and technical resources (including construction and technical equipment).

(b) Before a bid is considered for award, the bidder may be requested by the PHA/IHA to submit a statement or other documentation regarding any of the items in paragraph (a) above. Failure by the bidder to provide such additional information shall render the bidder nonresponsible and ineligible for award.

#### 5. Late Submissions, Modifications, and Withdrawal of Bids

(a) Any bid received at the place designated in the solicitation after the exact time specified for receipt will not be considered unless it is received before award is made and it:

(1) Was sent by registered or certified mail not later than the fifth calendar day before the date specified for receipt of offers (e.g., an offer submitted in response to a solicitation requiring receipt of offers by the 20th of the month must have been mailed by the 15th);

(2) Was sent by mail, or if authorized by the solicitation, was sent by telegram or via facsimile, and it is determined by the PHA/IHA that the late receipt was due solely to mishandling by the PHA/IHA after receipt at the PHA/IHA; or

(3) Was sent by U.S. Postal Service Express Mail Next Day Service - Post Office to Addressee, not later than 5:00 p.m. at the place of mailing two working days prior to the date specified for receipt of proposals. The term "working days" excludes weekends and observed holidays.

(b) Any modification or withdrawal of a bid is subject to the same conditions as in paragraph (a) of this provision.

(c) The only acceptable evidence to establish the date of mailing of a late bid, modification, or withdrawal sent either by registered or certified mail is the U.S. or Canadian Postal Service postmark both on the envelope or wrapper and on the original receipt from the U.S. or Canadian Postal Service. Both postmarks must show a legible date or the bid, modification, or withdrawal shall be processed as if mailed late. "Postmark" means a printed, stamped, or otherwise placed impression (exclusive of a postage meter machine impression) that is readily identifiable without further action as having been supplied and affixed by employees of the U.S. or Canadian Postal Service on the date of mailing. Therefore, bidders should request the postal clerk to place a hand cancellation bull's-eye postmark on both the receipt and the envelope or wrapper.

(d) The only acceptable evidence to establish the time of receipt at the PHA/IHA is the time/date stamp of PHA/IHA on the proposal wrapper or other documentary evidence of receipt maintained by the PHA/IHA.

(e) The only acceptable evidence to establish the date of mailing of a late bid, modification, or withdrawal sent by Express Mail Next Day Service-Post Office to Addressee is the date entered by the post office receiving clerk on the "Express Mail Next Day Service-Post Office to Addressee" label and the postmark on both the envelope or wrapper and on the original receipt from the U.S. Postal Service. "Postmark" has the same meaning as defined in paragraph (c) of this provision, excluding postmarks of the Canadian Postal Service. Therefore, bidders should request the postal clerk to place a legible hand cancellation bull's eye postmark on both the receipt and Failure by a bidder to acknowledge receipt of the envelope or wrapper.

(f) Notwithstanding paragraph (a) of this provision, a late modification of an otherwise successful bid that makes its terms more favorable to the PHA/IHA will be considered at any time it is received and may be accepted.

(g) Bids may be withdrawn by written notice, or if authorized by this solicitation, by telegram (including mailgram) or facsimile machine transmission received at any time before the exact time set for opening of bids; provided that written confirmation of telegraphic or facsimile withdrawals over the signature of the bidder is mailed and postmarked prior to the specified bid opening time. A bid may be withdrawn in person by a bidder or its authorized representative if, before the exact time set for opening of bids, the identity of the person requesting withdrawal is established and the person signs a receipt for the bid.

### 6. Bid Opening

All bids received by the date and time of receipt specified in the solicitation will be publicly opened and read. The time and place of opening will be as specified in the solicitation. Bidders and other interested persons may be present.

#### 7. Service of Protest

(a) Definitions. As used in this provision:

"Interested party" means an actual or prospective bidder whose direct economic interest would be affected by the award of the contract.

"Protest" means a written objection by an interested party to this solicitation or to a proposed or actual award of a contract pursuant to this solicitation.

(b) Protests shall be served on the Contracting Officer by obtaining written and dated acknowledgement from —

Contracting Officer Capital Construction Department King County Housing Authority 600 Andover Park West Tukwila, WA 98188

[Contracting Officer designate the official or location where a protest may be served on the Contracting Officer]

(c) All protests shall be resolved in accordance with the PHA's/ IHA's protest policy and procedures, copies of which are maintained at the PHA/IHA.

### 8. Contract Award

(a) The PHA/IHA will evaluate bids in response to this solicitation without discussions and will award a contract to the responsible bidder whose bid, conforming to the solicitation, will be most advantageous to the PHA/IHA considering only price and any price-related factors specified in the solicitation.

(b) If the apparent low bid received in response to this solicitation exceeds the PHA's/IHA's available funding for the proposed contract work, the PHA/IHA may either accept separately priced items (see 8(e) below) or use the following procedure to determine contract award. The PHA/IHA shall apply in turn to each bid (proceeding in order from the apparent low bid to the high bid) each of the separately priced bid deductible items, if any, in their priority order set forth in this solicitation. If upon the application of the first deductible item to all initial bids, a new low bid is within the PHA's/IHA's available funding, then award shall be made to that bidder. If no bid is within the available funding amount, then the PHA/IHA shall apply the second deductible item. The PHA/IHA shall continue this process until an evaluated low bid, if any, is within the PHA's/IHA's available funding. If upon the application of all deductibles, no bid is within the PHA's/IHA's available funding, or if the solicitation does not request separately priced deductibles, the PHA/IHA shall follow its written policy and procedures in making any award under this solicitation.

(c) In the case of tie low bids, award shall be made in accordance with the PHA's/IHA's written policy and procedures.

(d) The PHA/IHA may reject any and all bids, accept other than the lowest bid (e.g., the apparent low bid is unreasonably low), and waive informalities or minor irregularities in bids received, in accordance with the PHA's/IHA's written policy and procedures.

(e) Unless precluded elsewhere in the solicitation, the PHA/IHA may accept any item or combination of items bid.

(f) The PHA/IHA may reject any bid as nonresponsive if it is materially unbalanced as to the prices for the various items of work to be performed. A bid is materially unbalanced when it is based on prices significantly less than cost for some work and prices which are significantly overstated for other work.

(g) A written award shall be furnished to the successful bidder within the period for acceptance specified in the bid and shall result in a binding contract without further action by either party.

#### 9. Bid Guarantee (applicable to construction and equipment contracts exceeding \$25,000)

# KCHA Procurement Policy requires Bid Guarantees for Projects valued at \$150,000 or more.

All bids must be accompanied by a negotiable bid guarantee which shall not be less than five percent (5%) of the amount of the bid. The bid guarantee may be a certified check, bank draft, U.S. Government Bonds at par value, or a bid bond secured by a surety company acceptable to the U.S. Government and authorized to do business in the state where the work is to be performed. In the case where the work under the contract will be performed on an Indian reservation area, the bid guarantee may also be an irrevocable Letter of Credit (see provision 10, Assurance of Completion, below). Certified checks and bank drafts must be made payable to the order of the PHA/IHA. The bid guarantee shall insure the execution of the contract and the furnishing of a method of assurance of completion by the successful bidder as required by the solicitation. Failure to submit a bid guarantee with the bid shall result in the rejection of the bid. Bid guarantees submitted by unsuccessful bidders will be returned as soon as practicable after bid opening.

### 10. Assurance of Completion

(a) Unless otherwise provided in State law, the successful bidder shall furnish an assurance of completion prior to the execution of any contract under this solicitation. This assurance may be [Contracting Officer check applicable items] —

[X] (1) a performance and payment bond in a penal sum of 100 percent of the contract price; or, as may be required or permitted by State law;

[ ] (2) separate performance and payment bonds, each for 50 percent or more of the contract price;

[] (3) a 20 percent cash escrow;

[] (4) a 25 percent irrevocable letter of credit; or,

[ ] (5) an irrevocable letter of credit for 10 percent of the total contract price with a monitoring and disbursements agreement with the IHA (applicable only to contracts awarded by an IHA under the Indian Housing Program).

(b) Bonds must be obtained from guarantee or surety companies acceptable to the U.S. Government and authorized to do business in the state where the work is to be performed. Individual sureties will not be considered. U.S. Treasury Circular Number 570, published annually in the Federal Register, lists companies approved to act as sureties on bonds securing Government contracts, the maximum underwriting limits on each contract bonded, and the States in which the company is licensed to do business. Use of companies listed in this circular is mandatory. Copies of the circular may be downloaded on the U.S. Department of Treasury website http://www.fms.treas.gov/c570/index.html, or ordered for a minimum fee by contacting the Government Printing Office at (202) 512-2168.

(c) Each bond shall clearly state the rate of premium and the total amount of premium charged. The current power of attorney for the person who signs for the surety company must be attached to the bond. The effective date of the power of attorney shall not precede the date of the bond. The effective date of the bond shall be on or after the execution date of the contract.

(d) Failure by the successful bidder to obtain the required assurance of completion within the time specified, or within such extended period as the PHA/IHA may grant based upon reasons determined adequate by the PHA/IHA, shall render the bidder ineligible for award. The PHA/IHA may then either award the contract to the next lowest responsible bidder or solicit new bids. The PHA/IHA may retain the ineligible bidder's bid guarantee.

# 11. Preconstruction Conference (applicable to construction contracts)

After award of a contract under this solicitation and prior to the start of work, the successful bidder will be required to attend a preconstruction conference with representatives of the PHA/IHA and its architect/engineer, and other interested parties convened by the PHA/IHA. The conference will serve to acquaint the participants with the general plan of the construction operation and all other requirements of the contract (e.g., Equal Employment Opportunity, Labor Standards). The PHA/IHA will provide the successful bidder with the date, time, and place of the conference.

#### 12. Indian Preference Requirements (applicable only if this solicitation is for a contract to be performed on a project for an Indian Housing Authority)

(a) HUD has determined that the contract awarded under this solicitation is subject to the requirements of section 7(b) of the Indian Self-Determination and Education Assistance Act (25 U.S.C. 450e(b)). Section 7(b) requires that any contract or subcontract entered into for the benefit of Indians shall require that, to the greatest extent feasible

(1) Preferences and opportunities for training and employment (other than core crew positions; see paragraph (h) below) in connection with the administration of such contracts or subcontracts be given to qualified "Indians." The Act defines "Indians" to mean persons who are members of an Indian tribe and defines "Indian tribe" to mean any Indian tribe, band, nation, or other organized group or community, including any Alaska Native village or regional or village corporation as defined in or established pursuant to the Alaska Native Claims Settlement Act, which is recognized as eligible for the special programs and services provided by the United States to Indians because of their status as Indians; and,

(2) Preference in the award of contracts or subcontracts in connection with the administration of contracts be given to Indian organizations and to Indian-owned economic enterprises, as defined in section 3 of the Indian Financing Act of 1974 (25 U.S.C. 1452). That Act defines "economic enterprise" to mean any Indianowned commercial, industrial, or business activity established or organized for the purpose of profit, except that the Indian ownership must constitute not less than 51 percent of the enterprise; "Indian organization" to mean the governing body of any Indian tribe or entity established or recognized by such governing body; "Indian" to mean any person who is a member of any tribe, band, group, pueblo, or community which is recognized by the Federal Government as eligible for services from the Bureau of Indian Affairs and any "Native" as defined in the Alaska Native Claims Settlement Act; and Indian "tribe" to mean any Indian tribe, band, group, pueblo, or community including Native villages and Native groups (including

Treasury website: https://www.fiscal.treasury.gov/surety-bonds/

eorporations organized by Kenai, Juneau, Sitka, and Kodiak) as defined in the Alaska Native Claims Settlement Act, which is recognized by the Federal Government as eligible for services from the Bureau of Indian Affairs.

(b) (1) The successful Contractor under this solicitation shall comply with the requirements of this provision in awarding all subcontracts under the contract and in providing training and employment opportunities.

(2) A finding by the IHA that the contractor, either (i) awarded a subcontract without using the procedure required by the IHA, (ii) falsely represented that subcontracts would be awarded to Indian enterprises or organizations; or, (iii) failed to comply with the contractor's employment and training preference bid statement shall be grounds for termination of the contract or for the assessment of penalties or other remedies.

(c) If specified elsewhere in this solicitation, the IHA may restrict the solicitation to qualified Indian-owned enterprises and Indian organizations. If two or more (or a greater number as specified elsewhere in the solicitation) qualified Indian-owned enterprises or organizations submit responsive bids, award shall be made to the qualified enterprise or organization with the lowest responsive bid. If fewer than the minimum required number of qualified Indian-owned enterprises or organizations submit responsive bids, the IHA shall reject all bids and readvertise the solicitation in accordance with paragraph (d) below.

(d) If the IHA prefers not to restrict the solicitation as described in paragraph (c) above, or if after having restricted a solicitation an insufficient number of qualified Indian enterprises or organizations submit bids, the IHA may advertise for bids from non-Indian as well as Indian-owned enterprises and Indian organizations. Award shall be made to the qualified Indian enterprise or organization with the lowest responsive bid if that bid is –

(1) Within the maximum HUD-approved budget amount established for the specific project or activity for which bids are being solicited; and

(2) No more than the percentage specified in 24 CFR 905.175(c) higher than the total bid price of the lowest responsive bid from any qualified bidder. If no responsive bid by a qualified Indian-owned economic enterprise or organization is within the stated range of the total bid price of the lowest responsive bid from any qualified enterprise, award shall be made to the bidder with the lowest bid.

(e) Bidders seeking to qualify for preference in contracting or subcontracting shall submit proof of Indian ownership with their bids. Proof of Indian ownership shall include but not be limited to:

(1) Certification by a tribe or other evidence that the bidder is an Indian. The IHA shall accept the certification of a tribe that an individual is a member.

(2) Evidence such as stock ownership, structure, management, control, financing and salary or profit sharing arrangements of the enterprise. (f) (1) All bidders must submit with their bids a statement describing how they will provide Indian preference in the award of subcontracts. The specific requirements of that statement and the factors to used by the IHA in determining the statement's adequacy are included as an attachment to this solicitation. Any bid that fails to include the required statement shall be rejected as nonresponsive. The IHA may require that comparable statements be provided by subcontractors to the successful Contractor, and may require the Contractor to reject any bid or proposal by a subcontractor that fails to include the statement.

(2) Bidders and prospective subcontractors shall submit a certification (supported by credible evidence) to the IHA in any instance where the bidder or subcontractor believes it is infeasible to provide Indian preference in subcontracting. The acceptance or rejection by the IHA of the certification shall be final. Rejection shall disqualify the bid from further consideration.

(g) All bidders must submit with their bids a statement detailing their employment and training opportunities and their plans to provide preference to Indians in implementing the contract; and the number or percentage of Indians anticipated to be employed and trained. Comparable statements from all proposed subcontractors must be submitted. The criteria to be used by the IHA in determining the statement(s)'s adequacy are included as an attachment to this solicitation. Any bid that fails to include the required statement(s), or that includes a statement that does not meet minimum standards required by the IHA shall be rejected as nonresponsive.

(h) Core crew employees. A core crew employee is an individual who is a bona fide employee of the contractor at the time the bid is submitted; or an individual who was not employed by the bidder at the time the bid was submitted, but who is regularly employed by the bidder in a supervisory or other key skilled position when work is available. Bidders shall submit with their bids a list of all core crew employees.

(i) Preference in contracting, subcontracting, employment, and training shall apply not only on-site, on the reservation, or within the IHA's jurisdiction, but also to contracts with firms that operate outside these areas (e.g., employment in modular or manufactured housing construction facilities).

(j) Bidders should contact the IHA to determine if any additional local preference requirements are applicable to this solicitation.

(k) The IHA [] does [] does not [Contracting Officer check applicable box] maintain lists of Indian-owned economic enterprises and Indian organizations by specialty (e.g., plumbing, electrical, foundations), which are available to bidders to assist them in meeting their responsibility to provide preference in connection with the administration of contracts and subcontracts.



### FAIR HOUSING/ACCESSIBILITY NOTICE

### A. <u>SUBJECT:</u>

Accessibility Notice: Section 504 of the Rehabilitation Act of 1973; the Americans with Disabilities Act of 1990; the Architectural Barriers Act of 1968 and the Fair Housing Act of 1988.

### B. <u>PURPOSE:</u>

The purpose of this Notice is to remind recipients of Federal funds (in this instance, the Public Housing Authority) of their obligation to comply with pertinent laws and implementing regulations which provide for non-discrimination and accessibility in Federally funded housing and non-housing programs for people with disabilities.

### C. <u>NOTIFICATIONS:</u>

Public housing agencies (PHAs) and other recipients of Federal PIH funds are responsible for providing this Notice to all current and future contractors participating in covered programs / activities or performing work covered under the above subject legislation and implementing regulations.

### D. <u>TO READ THE FULL TEXT OF THE NOTICE:</u>

Go to <u>www.kcha.org/business/requirements</u> Scroll down to Fair Housing Laws and Read: <u>Fair Housing / Accessibility Notice</u>



# **PRE-BID CONFERENCE**

There will be a Pre-Bid Conference prior to the date of the bid opening for the purpose of providing a general discussion and review of any questions that might pertain to the bidding documents and procedures. All interested contractors are required to attend this meeting after reading the Project Manual. Please bring Project Manual and drawings, if any, to this conference. Project Manuals will be available for purchase at the Pre-Bid Conference. ATTENDANCE OF THE PRE-BID CONFERENCE IS REQUIRED FOR ACCEPTANCE OF BID FROM THE CONTRACTOR.

PROJECT SITE ADDRESS:	Burien Park 500 S.W. 148 <sup>th</sup> Street Burien, WA 98166
CONFERENCE DATE:	March 15, 2023
TIME:	11:00 AM
CONTACT NAME:	Don Hatfield
EMAIL:	donaldh@kcha.org



# **PROJECT WAGE RATES**

### A. DAVIS BACON WAGE RATES (NA)

### **B. HUD NON-ROUTINE MAINTENANCE WAGES (NA)**

### TYPE OF WAGE RATES:HUD NON-ROUTINE MAINTENANCE

### WAGE DATE:

### <u>02/01/2023</u>

For contracts entered into pursuant to competitive bidding procedures, the bid opening date "locks-in" the Non-Routine Maintenance Wage Rates that will be used during the course of the project.

**NOTE:** The awarded bidder will be required to submit, along with other contractual documentation, Form C.9 Certification of Compliance with Washington State Wage Payment Statutes.

Maintenance Wage Rate Determination	U.S. Department of Housing and Urban Development Office of Labor Relations			
Agency Name:	LR 2000 Agency ID No:	Wage Decision Type:		
King County Housing Authority 600 Andover Park W.	WA23-ALL	Routine Maintenance		
Tukwila, WA 98188		☑ Nonroutine Maintenance		
(Sedro Woolley, King County HA)	Effective Date:	Expiration Date:		
	February 1, 2023	December 31, 2025		
The following wage rate determination is made pursuant to Section 12(a) of the U.S. Housing Act of 1937, as amended, (public housing agencies), or pursuant to Section 104(b) of the Native American Housing Assistance and Self-determination Act of 1996, as amended, (Indian housing agencies). The agency and its contractors may pay to maintenance laborers and mechanics no less than the wage rate(s) indicated for the type of work they actually perform.				

Melanie Hertel HUD Labor Relations (Name, Title, Signature)	revised 1.23.2023 Date	_			
	HOURLY WAGE RATES				
WORK CLASSIFICATION(S)	BASIC WAGE	FRINGE BENEFIT(S) (if any)			
Asphalt Painter	\$23.57	\$6.30			
Asphalt Raker	\$23.57	\$6.30			
Asphalt Roller/Cement Mixer over 16yds.	\$32.24	\$10.49			
Backhoe Operator	\$30.52	\$8.85			
Carpenter	\$32.24	\$10.49			
Cement Mason - Finisher	\$32.24	\$10.49			
Concrete Saw Operator	\$30.52	\$8.85			
Drywaller	\$30.52	\$8.85			
Electrician	\$32.24	\$10.49			
Elevator Mechanic	\$56.22	\$39.76			
Fence Erector	\$23.57	\$6.30			
Glazier	\$30.52	\$8.85			
HVAC/Furnace Mechanic	\$32.24	\$10.49			
Ironworker	\$46.76	\$31.00			
Laborer	\$30.10	\$8.27			
Landscape/Cleaner	\$23.57	\$6.30			
Low Voltage Technician	\$32.24	\$10.49			
Motor Grader	\$30.52	\$8.85			
Nozzleman for Cement Mixer	\$30.52	\$8.85			
		The agency employee benefit program has been determined b HUD to be acceptable for meetin the prevailing fringe benefit requirements. (HUD Labor Relations: If applicable, check box and initial below.)			
		LR Staff Initial         FOR HUD USE ONLY         LR2000:			
		Log in:			
		Log Out:			

Maintenance Wage Rate Determination	U.S. Department of Housing and Urban Development Office of Labor Relations	
Agency Name:	LR 2000 Agency ID No:	Wage Decision Type:
King County Housing Authority 600 Andover Park W.	WA23-ALL	Routine Maintenance
Tukwila, WA 98188		Nonroutine Maintenance
(Sedro Woolley, King County HA)	Effective Date:	Expiration Date:
(Searo woolley, King County HA)	February 1, 2023	December 31, 2025

The following wage rate determination is made pursuant to Section 12(a) of the U.S. Housing Act of 1937, as amended, (public housing agencies), or pursuant to Section 104(b) of the Native American Housing Assistance and Self-determination Act of 1996, as amended, (Indian housing agencies). The agency and its contractors may pay to maintenance laborers and mechanics no less than the wage rate(s) indicated for the type of work they actually perform.

Paver/Roller/(Sakai Roller)\$32.24\$10.49Paving Machine Operator - Self Propelled\$30.52\$8.85Pipefitter\$23.57\$6.30Pipe Reliner\$32.24\$10.49Plumber\$32.24\$10.49Pressure Washer\$23.57\$6.30Refrigeration Mechanic\$32.24\$10.49Roofer\$30.52\$8.85Screedman\$30.52\$8.85Screedman\$30.52\$8.85Sheet Metal Worker\$30.52\$8.85Soft Floor Layer\$30.52\$8.85Tree Trimmer/Tree Climber\$23.57\$6.30Truck Driver - All Yardage\$30.52\$8.85Welder\$56.68\$28.02	/s/ Melanie Hertel HUD Labor Relations (Name, Title, Signature)	Revised 1.23.2023 Date				
PainterBASIC WAGEFRINGE BENEFIT(\$) (if any)Painter\$30.52\$8.85Paver/Roller/(Sakai Roller)\$32.24\$10.49Paving Machine Operator – Self Propelled\$33.52\$8.35Pipe feliner\$32.24\$10.49Plumber\$32.24\$10.49Pressure Washer\$32.24\$10.49Refrigeration Mechanic\$32.24\$10.49Roofer\$33.52\$8.85Screedman\$33.52\$8.85Sheet Metal Worker\$33.52\$8.85Sheet Metal Worker\$33.52\$8.85Sheet Metal Worker\$33.52\$8.85Sheet Metal Worker\$33.52\$8.85Sheet Metal Worker\$33.52\$8.85Welder\$33.52\$8.85Welder\$56.68\$28.02Welder\$56.68\$28.02Log in:Log in:Log in:		HOURLY WAGE RATES				
Paver/Roller/(Sakai Roller)       \$32.24       \$10.49         Paving Machine Operator – Self Propelled       \$30.52       \$8.85         Pipefilter       \$23.57       \$6.30         Pipe Reliner       \$32.24       \$10.49         Pumber       \$32.24       \$10.49         Pressure Washer       \$23.57       \$6.30         Refrigeration Mechanic       \$32.24       \$10.49         Roofer       \$30.52       \$8.85         Screedman       \$30.52       \$8.85         Screedman       \$30.52       \$8.85         Screedman       \$30.52       \$8.85         Soft Floor Layer       \$30.52       \$8.85         Tree Timmer/Tree Climber       \$23.57       \$6.30         Truck Driver – All Yardage       \$30.52       \$8.85         Welder       \$56.68       \$28.02         Image: The agency employee benefit requirements.       "HUD to be acceptable for meetin the prevailing fring benefit requirements."         Program has been determined to the prevailing tring benefit requirements.       "HUD to be acceptable for meetin the prevailing tring benefit requirements."         Image: Tree Timmer/Tree Climber       \$23.57       \$2.68       \$28.02         Image: Tree Trimmer/Tree Climber       \$27.57       \$2.30       \$2.30<	WORK CLASSIFICATION(S)	BASIC WAGE	FRINGE BENEFIT(S) (if any)			
Paver/Roller/(Sakai Roller)       \$32.24       \$10.49         Paving Machine Operator – Self Propelled       \$30.52       \$8.85         Pipefilter       \$23.57       \$6.30         Pipe Reliner       \$32.24       \$10.49         Pumber       \$32.24       \$10.49         Pressure Washer       \$23.57       \$6.30         Refrigeration Mechanic       \$32.24       \$10.49         Roofer       \$30.52       \$8.85         Screedman       \$30.52       \$8.85         Screedman       \$30.52       \$8.85         Screedman       \$30.52       \$8.85         Soft Floor Layer       \$30.52       \$8.85         Tree Timmer/Tree Climber       \$23.57       \$6.30         Truck Driver – All Yardage       \$30.52       \$8.85         Welder       \$56.68       \$28.02         Image: The agency employee benefit requirements.       "HUD to be acceptable for meetin the prevailing fring benefit requirements."         Program has been determined to the prevailing tring benefit requirements.       "HUD to be acceptable for meetin the prevailing tring benefit requirements."         Image: Tree Timmer/Tree Climber       \$23.57       \$2.68       \$28.02         Image: Tree Trimmer/Tree Climber       \$27.57       \$2.30       \$2.30<	Painter	\$30.52	\$8.85			
Paving Machine Operator – Self Propelled     \$30.52     \$8.85       Pipefilter     \$23.57     \$6.30       Pipe Reliner     \$32.24     \$10.49       Plumber     \$32.24     \$10.49       Pressure Washer     \$23.57     \$6.30       Refrigeration Mechanic     \$32.24     \$10.49       Roofer     \$30.52     \$8.85       Screedman     \$30.52     \$8.85       Screedman     \$30.52     \$8.85       Soft Floor Layer     \$30.52     \$8.85       Tree Climber     \$23.57     \$6.30       Truck Driver – All Yardage     \$30.52     \$8.85       Welder     \$56.68     \$28.02	Paver/Roller/(Sakai Roller)		\$10.49			
Pipe Reliner       \$32.24       \$10.49         Plumber       \$32.24       \$10.49         Pressure Washer       \$23.57       \$6.30         Refrigeration Mechanic       \$32.24       \$10.49         Roofer       \$30.52       \$8.85         Roto-mill/Roto-grinder Operator       \$30.52       \$8.85         Screedman       \$30.52       \$8.85         Sheet Metal Worker       \$32.24       \$10.49         Soft Floor Layer       \$30.52       \$8.85         Tree Trimmer/Tree Climber       \$30.52       \$8.85         Truck Driver – All Yardage       \$30.52       \$8.85         Welder       \$56.68       \$28.02         Image: Truck Driver – All Yardage       \$30.52       \$8.85         Welder       \$56.68       \$28.02         Image: Truck Driver – All Yardage       \$30.52       \$8.85         Welder       \$56.68       \$28.02         Image: Truck Driver – All Yardage       \$30.52       \$8.85         Welder       \$56.68       \$28.02         Image: Truck Driver – All Yardage       \$10.49       \$10.49         Image: Truck Driver – All Yardage       \$10.49       \$10.49         Image: Truck Driver – All Yardage       \$10.68 <t< td=""><td>Paving Machine Operator – Self Propelled</td><td>\$30.52</td><td>\$8.85</td></t<>	Paving Machine Operator – Self Propelled	\$30.52	\$8.85			
Pipe Reliner       \$32.24       \$10.49         Plumber       \$32.24       \$10.49         Pressure Washer       \$23.57       \$6.30         Refrigeration Mechanic       \$32.24       \$10.49         Roofer       \$30.52       \$8.85         Roto-mill/Roto-grinder Operator       \$30.52       \$8.85         Screedman       \$30.52       \$8.85         Sheet Metal Worker       \$30.52       \$8.85         Soft Floor Layer       \$30.52       \$8.85         Tree Trimmer/Tree Climber       \$30.52       \$8.85         Truck Driver – All Yardage       \$30.52       \$8.85         Welder       \$56.68       \$28.02         Image: Comparison of the program has been determined to the HUD to be acceptable for meeting the program has been determined to the HUD to be acceptable for meeting the proventing the provention of the proventing the provention of the proventing the provention of the provention of the provention	Pipefitter	\$23.57	\$6.30			
Plumber       \$32.24       \$10.49         Pressure Washer       \$23.57       \$6.30         Refrigeration Mechanic       \$32.24       \$10.49         Roofer       \$30.52       \$8.85         Roto-mill/Roto-grinder Operator       \$30.52       \$8.85         Sceedman       \$30.52       \$8.85         Sheet Metal Worker       \$30.52       \$8.85         Soft Floor Layer       \$30.52       \$8.85         Tree Trimmer/Tree Climber       \$23.57       \$6.30         Truck Driver – All Yardage       \$30.52       \$8.85         Welder       \$56.68       \$28.02         The agency employee benefit requirements.         (HUD Labor Relations: If applicable, check box and initial below)       I.R Staff Initial         FOR HUD USE ONLY LR2000:         Log in:       Log in:		\$32.24	\$10.49			
Pressure Washer       \$23.57       \$6.30         Refrigeration Mechanic       \$32.24       \$10.49         Roofer       \$30.52       \$8.85         Roto-mil/Roto-grinder Operator       \$30.52       \$8.85         Screedman       \$30.52       \$8.85         Scheet Metal Worker       \$30.52       \$8.85         Soft Floor Layer       \$30.52       \$8.85         Tree Timmer/Tree Climber       \$23.57       \$6.30         Truck Driver – All Yardage       \$30.52       \$8.85         Welder       \$56.68       \$28.02         The agency employee benefit the prevailing fringe benefit	Plumber					
Refrigeration Mechanic       \$32.24       \$10.49         Roofer       \$30.52       \$8.85         Roto-mill/Roto-grinder Operator       \$30.52       \$8.85         Screedman       \$30.52       \$8.85         Sheet Metal Worker       \$32.24       \$10.49         Soft Floor Layer       \$30.52       \$8.85         Tree Trinmer/Tree Climber       \$30.52       \$8.85         Truck Driver – All Yardage       \$30.52       \$8.85         Welder       \$56.68       \$28.02         Image: Comparison of the program has been determined to the progra	Pressure Washer					
Roofer       \$30.52       \$8.85         Roto-mill/Roto-grinder Operator       \$30.52       \$8.85         Screedman       \$30.52       \$8.85         Sheet Metal Worker       \$30.52       \$8.85         Sheet Metal Worker       \$30.52       \$8.85         Soft Floor Layer       \$30.52       \$8.85         Tree Trimmer/Tree Climber       \$22.57       \$6.30         Truck Driver – All Yardage       \$30.52       \$8.85         Welder       \$56.68       \$28.02         Image: Drogram has been determined be HUD to be acceptable for meetit the prevailing fringe benefit requirements.       (HUD Labor Relations if applicable, check box and initial below.)         Image: Drogram Lage       Image: Drogram Lage       Image: Drogram Lage         Velder       Image: Drogram Lage       Image: Drogram Lage         Image: Drogram Lage       Image: Drogram Lage       Image: Drogram Lage         Image: Drogram Lage       Image: Drogram Lage       Image: Drogram Lage         Image: Drogram Lage       Image: Drogram Lage       Image: Drogram Lage         Image: Drogram Lage       Image: Drogram Lage       Image: Drogram Lage         Image: Drogram Lage       Image: Drogram Lage       Image: Drogram Lage         Image: Drogram Lage       Image: Drogram Lage       Ima						
Roto-mill/Roto-grinder Operator       \$30.52       \$8.85         Screedman       \$30.52       \$8.85         Sheet Metal Worker       \$30.52       \$8.85         Soft Floor Layer       \$30.52       \$8.85         Tree Trimmer/Tree Climber       \$23.57       \$6.30         Truck Driver – All Yardage       \$30.52       \$8.85         Welder       \$56.68       \$28.02         Image: State of the prevailing fringe benefit t						
Screedman       \$30.52       \$8.85         Sheet Metal Worker       \$32.24       \$10.49         Soft Floor Layer       \$30.52       \$8.85         Tree Trimmer/Tree Climber       \$23.57       \$6.30         Truck Driver – All Yardage       \$30.52       \$8.85         Welder       \$56.68       \$28.02         Image: State of the program has been determined to the prevailing fringe benefit program has been determined to the prevailing fringe benefit requirements.       (HUD Labor Relations: if applicable, check box and initial below.)         Image: Imag						
Sheet Metal Worker       \$32.24       \$10.49         Soft Floor Layer       \$30.52       \$8.85         Tree Trimmer/Tree Climber       \$23.57       \$6.30         Truck Driver – All Yardage       \$30.52       \$8.85         Welder       \$56.68       \$28.02         Image: Comparison of the program has been determined to the prevailing fringe benefit requirements.       (HUD Labor Relations: If applicable, check box and initial below.)         Image: Comparison of the prevailing fringe benefit requirements.       Image: Comparison of the prevailing fringe benefit requirements.         Image: Comparison of the prevailing fringe benefit requirements.       Image: Comparison of the prevailing fringe benefit requirements.         Image: Comparison of the prevailing fringe benefit requirements.       Image: Comparison of the prevailing fringe benefit requirements.         Image: Comparison of the prevailing fringe benefit requirements.       Image: Comparison of the prevailing fringe benefit requirements.         Image: Comparison of the prevailing fringe benefit requirements.       Image: Comparison of the prevailing fringe benefit requirements.         Image: Comparison of the prevailing fringe benefit requirements.       Image: Comparison of the prevailing fringe benefit requirements.         Image: Comparison of the prevailing fringe benefit requirements.       Image: Comparison of the prevailing fringe benefit requirements.         Image: Comparison of the prevailing fringe benefit requirements						
Soft Floor Layer       \$30.52       \$8.85         Tree Trimmer/Tree Climber       \$23.57       \$6.30         Truck Driver – All Yardage       \$30.52       \$8.85         Welder       \$56.68       \$28.02         The agency employee benefit program has been determined be HUD to be acceptable for meeti the prevailing fringe benefit requirements.       (HUD Labor Relations: If applicable, check box and initial below.)         In The Staff Initial       FOR HUD USE ONLY LR2000:       Log in:						
Tree Trimmer/Tree Climber       \$23.57       \$6.30         Truck Driver – All Yardage       \$30.52       \$8.85         Welder       \$56.68       \$28.02         The agency employee benefit program has been determined be HUD to be acceptable for meeting the prevailing fringe benefit requirements.       (HUD Labor Relations: If applicable, check box and initial below.)         Image: the true of						
Truck Driver – All Yardage       \$30.52       \$8.85         Welder       \$56.68       \$28.02         The agency employee benefit       program has been determined benefit         HUD to be acceptable for meeting the prevailing fringe benefit       requirements.         (HUD Labor Relations: If applicable, check box and initial below.)       I.R Staff Initial         FOR HUD USE ONLY       LR2000:       Log in:						
Welder       \$56.68       \$28.02						
Image: program has been determined by HUD to be acceptable for meeting the prevailing fringe benefit requirements.       HUD Labor Relations: If applicable, check box and initial below.)         Image:	Welder					
FOR HUD USE ONLY LR2000: Log in:			program has been determined by HUD to be acceptable for meeting the prevailing fringe benefit requirements. (HUD Labor Relations: If applicable, check			
LR2000: Log in:			LR Staff Initial			
Log Out:			Log in:			
			Log Out:			



# TAX APPLICATIONS

### TAX APPLICATIONS

If you have questions regarding the application of the retail sales tax exemption to the King County Housing Authority, please call your personal tax advisor or the Washington State Department of Revenue Office toll-free for one-on-one help: Telephone Information Center 1-800-647-7706.

### WAC 458-20-17001

Government contracting -- Construction, installations, or improvements to government real property.

(1) Special business and occupation tax applications and special sales/use tax applications pertain for prime and subcontractors who perform certain construction, installation, and improvements to real property of or for the United States, its instrumentalities, or a county or city housing authority created pursuant to chapter 35.82 RCW. These specific construction activities are excluded from the definition of "sale at retail" under RCW 82.04.050. All other sales to the United States, its agencies or instrumentalities are taxable as retail sales or wholesale sales, as appropriate. See WAC 458-20-190.

(2) The definitions of terms and general provisions contained in WAC 458-20-170 apply equally for this rule, as appropriate. In addition, the terms, "clearing land" and "moving earth" include well drilling, core drilling, and hole digging, whether or not casing materials are installed and any grading or clearing of land, including the razing of buildings or other structures.

### **Business and Occupation Tax**

(3) Amounts derived from constructing, repairing, decorating, or improving new or existing buildings or other structures, including installing or attaching tangible personal property therein or thereto, and clearing land or moving earth, of or for the United States, its instrumentalities, or county or city housing authorities of chapter 35.82 RCW are taxable under the government contracting classification of business and occupation tax. The measure of the tax is the gross contract price.

(4) Government contractors who manufacture or produce any tangible personal property for their own commercial or industrial use as consumers in performing government contracting activities are subject to the manufacturing classification of business and occupation tax measured by the value of the property manufactured or produced. See also, WAC 458-20-134. The manufacturing tax applies even though the property manufactured or produced for commercial use may be subsequently incorporated into buildings or other structures under the government contract and may thereby enhance the gross contract price.

### **Retail Sales Tax**

(5) The retail sales tax does not apply to the gross contract price, or any part thereof, for any business activities taxable under the government contracting classification. Prime and subcontractors who perform such activities are themselves included within the statutory definition of "consumer" under RCW 82.04.190 and are required to pay retail sales tax upon all purchases of materials, including prefabricated and precast items, equipment, and other tangible personal property which is installed, applied, attached, or otherwise incorporated in their government contracting work. This applies for all such purchases of tangible personal property for installation, etc., even though the full purchase price of such property will be reimbursed by the government or housing authority in the gross contract price. It also applies notwithstanding that the contract may contain an immediate title vesting clause which provides that the title to the property vests in the government or housing authority immediately upon its acquisition by the contractor.



(6) Also, the retail sales tax must be paid by government contractors upon their purchases and leases or rentals of tools, consumables, and other tangible personal property used by them as consumers in performing government contracting.

### Use Tax

(7) The use tax applies upon the value of all materials, equipment, and other tangible personal property purchased at retail, acquired as a bailee or donee, or manufactured or produced by the contractor for commercial or industrial use in performing government contracting and upon which no retail sales tax has been paid by the contractor, its bailor or donor.

(8) Thus the use tax applies to all property provided by the federal government to the contractor for installation or inclusion in the contract work as well as to all government provided tooling.

(9) The use tax is to be reported and paid by the government contractor who actually installs or applies the property to the contract. Where the actual installing contractor pays the tax, no further use tax is due upon such property by any other contractor.

(10) Note to contractors: The United States Supreme Court has sustained the government contracting tax applications for this state, even though the ultimate economic burden of the tax is borne by the United States Government (Washington v. US, 75 L.Ed 2d 264, 1983).

(11) This rule does not apply to public road construction. See WAC 458-20-171. [Statutory Authority: RCW 82.32.300. 86-10-016 (Order ET 86-9), § 458-20-17001, filed 5/1/86.]



# **SECTION 3 - CLAUSE**

- A. The work to be performed under this contract is subject to the requirements of Section 3 of the Housing and Urban Development Act of 1968, as amended, 12 U.S.C. 1701u (Section 3) as implemented by HUD under 24 CFR Part 75 (collectively, the "Section 3 Regulations"). The purpose of Section 3 is to ensure that employment and other economic opportunities generated by HUD assistance or HUD- assisted projects covered by Section 3, shall, to the greatest extent feasible, be directed to low- and very low-income persons, including persons who are recipients of HUD assistance for housing, with preference for both targeted workers living in the service area or neighborhood of the Development and YouthBuild participants.
- B. The parties to this contract agree to comply with Section 3 Regulations. As evidenced by their execution of this contract, the parties to this contract certify that they are under no contractual obligation or other impediment that would prevent them from complying with Section 3 Regulations.
- C. The Contractor agrees to send to each labor organization or representative of workers with which the Contractor has a collective bargaining agreement or other understanding, if any, a notice advising the labor organization or workers' representative of the Contractor's commitments under this Section 3 clause, and will post copies of the notice in conspicuous places at the work site where both employees and applicants for training and employment positions can see the notice. The notice shall describe the Section 3 preference, shall set forth minimum number and job titles subject to hire, availability of apprenticeship and training positions, the qualifications for each; and the name and location of the person(s) taking applications for each of the positions; and the anticipated date the work shall begin.
- D. The Contractor agrees to include this Section 3 clause in every subcontract subject to compliance with Section 3 Regulations, and agrees to take appropriate action, as provided in an applicable provision of the subcontract or in this Section 3 clause, upon a finding that the subcontractor is in violation of Section 3 Regulations. The Contractor will not subcontract with any subcontractor where the Contractor has notice or knowledge that the subcontractor has been found in violation of Section 3 Regulations.
- E. The Contractor will certify that any vacant employment positions, including training positions, that are filled; (1) after the Contractor is selected but before the contract is executed, and (2) with persons other than those to whom Section 3 Regulations require employment opportunities to be directed, were not filled to circumvent the Contractor's obligations under Section 3 Regulations.
- F. Noncompliance with HUD's Section 3 Regulations may result in sanctions, termination of this contract for default, and debarment or suspension from future HUD assisted contracts.
- G. Section 3 Employment and Training. Without limiting Contractor's obligation to comply with Section 3 Regulations, the Contractor specifically agrees to use best efforts to provide employment and training opportunities to Section 3 workers in the following order of priority:
  - 1. To residents of the KCHA development where the work is being performed;
  - 2. To residents of other KCHA developments or for residents of Section 8-assisted housing managed by KCHA;
  - 3. To participants in YouthBuild programs; and



- 4. To low- and very low-income persons residing within the Puget Sound Region.
- H. Section 3 Contracting. Without limiting Contractor's obligation to comply with Section 3 Regulations, Contractor specifically agrees to use best efforts to award contracts and subcontracts to business concerns that provide economic opportunities to Section 3 workers in the following order of priority:
  - 1. To Section 3 business concerns that provide economic opportunities for KCHA residents of the development where the work is being performed;
  - 2. To Section 3 business concerns that provide economic opportunities for KCHA residents of other KCHA developments or Section–8 assisted housing managed by KCHA;
  - 3. To YouthBuild programs; and
  - 4. To Section 3 business concerns that provide economic opportunities to Section 3 workers residing within the Puget Sound Region.

# **SECTION 3 – SUPPLEMENTAL INSTRUCTIONS TO BIDDERS**

### LOCAL RESIDENT HIRING AND CONTRACTING (SECTION 3) REQUIREMENTS:

The Owner's or King County Housing Authority's (KCHA) goal for this project is to participate in Section 3 activities by including efforts that will provide employment opportunities to Section 3 workers and contracting opportunities to Section 3 businesses. (Section 3 workers and Section 3 Businesses are defined below and in 24 CFR 75.)

The Contractor and its Subcontractors at all tiers for this specific contract will partner with the Owner to contribute to the Owner's overall "Section 3" goals, as described below.

Because local hiring and contracting requirements are defined under Section 3 of the Housing and Community Development Act of 1968, these requirements are commonly referred to as Section 3. The definitions and goals are defined in Sections A and B below. Section C describes the process. Section D discusses consequences of non-compliance with Section 3 goals and Section E describes some local hiring resources. For more information on the Owner's employment and training efforts, or compliance with Section 3, please contact KCHA by email at Section3@kcha.org.

### A. Section 3 Definitions

For the purposes of this solicitation:

- 1. "Section 3 worker" means any worker who currently fits or when hired within the past five years fit at least one of the following categories, as documented:
  - a. The worker's income for the previous or annualized calendar year is below the income limit established by HUD. (See Pg. 4 of this section for HUD income limits)
  - b. The worker is employed by a Section 3 business concern.
  - c. The worker is a YouthBuild participant.
- 2. "Targeted Section 3 worker" means a Section 3 worker who is:
  - a. A worker employed by a Section 3 business concern; or
  - b. A worker who currently fits or when hired fit at least one of the following categories, as documented within the past five years:
    - i. A resident of public housing or Section 8-assisted housing;
    - ii. A resident of other public housing projects or Section 8–assisted housing managed by the PHA that is providing the assistance; or
    - iii. A YouthBuild participant.
- 3. "Business concern" means a business entity formed in accordance with State law, and which is licensed under State, county, or municipal law to engage in the type of business activity for which it was formed.
- 4. "Section 3 business concern" means a business concern meeting at least one of the following criteria, documented within the last six-month period:
  - a. It is at least 51 percent owned and controlled by low- or very low-income persons;
  - b. Over 75 percent of the labor hours performed for the business over the prior three-month period are performed by Section 3 workers; or
  - c. It is a business at least 51 percent owned and controlled by current public housing residents or residents who currently live in Section 8–assisted housing.
- 5. The greatest extent feasible means:
  - a. Completing and submitting a Section 3 Work Plan to designated Owner staff prior to contract signing (template to be provided by the Owner).
  - b. If contracting with Section 3 business concerns:
    - i. Placing qualified business enterprises on solicitation lists.

- ii. Dividing total requirements, when economically feasible, into smaller tasks or quantities to permit maximum participation of qualified Section 3 businesses.
- iii. Using the services and assistance of the U.S. Small Business Administration, the Minority Business Development Agency of the U.S. Department of Commerce and State and local governmental small business agencies to identify potential Section 3 businesses.
- iv. Ensuring that small and minority businesses and women's business enterprises are solicited whenever they are potential sources.
- c. If hiring Section 3 workers:
  - i. Post job opportunities for a mutually agreed upon length of time through the Owner's employment agency service partners and at project site as appropriate.
  - ii. Conduct interviews with qualified Section 3 workers.
  - iii. Notify designated Owner (KCHA) staff of all new hires.
- d. For both: Complete Section 3 compliance and tracking paperwork as necessary.

### **B.** Section 3 Goals

The Owner will require, to the greatest extent feasible, for the Contractor to demonstrate participation in the local hiring and contracting requirements as defined under Section 3 of the Housing and Community Development Act of 1968.

- 1. Bidders shall demonstrate compliance with the Section 3 goals by making a best faith effort to achieve the following benchmarks:
  - a. Twenty-five (25) percent or more of the total number of labor hours worked by all workers are Section 3 workers; and
  - b. Five (5) percent or more of the total number of labor hours worked by all workers are Targeted Section 3 workers.
- 2. The successful bidder and covered subcontractors shall direct their efforts to provide Section 3 employment opportunities to Section 3 workers in the following order of priority:
  - a. First Priority: Current residents of KCHA development(s) benefitting from project.
  - b. Second Priority: Other Owner public housing and Section 8 voucher- assisted residents.
  - c. Third Priority: Participants in HUD Youthbuild programs.
  - d. Fourth Priority: Other low or very low income individuals in the Housing Authorities metropolitan area (Puget Sound region) who are at or below the Area's Low Income calculation.
- 3. The Contractor and covered subcontractors shall direct their efforts to award contracts to Section 3 business concerns in the following order of priority:
  - a. First Priority: To Section 3 business concern that provides economic opportunities for KCHA residents at the site(s) where the work will take place.
  - b. Second Priority: To Section 3 business concerns that provide economic opportunities for residents of other KCHA developments or Section–8 assisted housing managed by KCHA.
     a. Third Priority: A subcontractor that is a UUD Youthbuild company.
  - c. Third Priority: A subcontractor that is a HUD Youthbuild company.
  - d. Fourth Priority: To Section 3 business concerns that provide economic opportunities to Section 3 workers residing within the metropolitan area (Puget Sound).
- 4. Sealed Bidding

In order for KCHA to meet or exceed its adopted goal that 3% of all non-construction contracts and 10% of construction contracts paid in whole or in part with HUD funds be awarded to Section 3 businesses, KCHA may elect, on a contract-by-contract basis, to award a competitively bid contract to a responsible bidder other than the lowest responsive bidder by using the following procedure:

Bids shall be solicited from both Section 3 and non-Section 3 business concerns. KCHA may award the contract to the qualified Section 3 business concern with the highest priority ranking



and with the lowest responsive bid if:

- a. the specific project or KCHA as an agency is otherwise not expected to meet Section 3 utilization goals; and,
- b. the bid is within the maximum total contract price established in KCHA's budget for the specific project for which bids are being taken; and,
- c. the sources of funds for the project are such that there are no conflicts between this procedure and applicable state law; and,
- d. the bid is not more than five percent (5%) higher than the total bid price for the lowest responsive bid from any responsible, bidder.

If no responsive bid by a Section 3 business concern meets the requirements above, the contract shall be awarded to a responsible bidder with the lowest responsive bid.

### C. The Process

- 1. Contract is awarded to lowest responsible Bidder.
- 2. Section 3 orientation with Owner. Once the Notice of Intent to Award has been issued to the successful Bidder, Owner's staff will contact that Bidder and arrange for a meeting to discuss local hiring and contracting goals and strategies in greater detail. At this meeting, the Contractor will be provided a packet that will include a Section 3 overview, Section 3 certification form, and all Section 3 compliance and tracking forms that will be used throughout the contract.
- 3. Contractor reports on Section 3 activities monthly.

### D. Penalties for Non-compliance

Owner's commitment to this program is reflected in part by the cost of administering the program. Failure to make a good faith effort to the greatest extent feasible negates such funding and impairs the Owner's efforts to promote workforce diversity and to provide fair and equal opportunities to the public as a whole as a result of the expenditure of public funds. Therefore, if awarded this contract, the parties will mutually agree that failure to meet the requirements, including but not limited to the submission of required documentation, constitutes a material breach of contract. In the event of such breach, Owner may take any or all of the actions as contained in the Contract Documents.

### E. Local Hiring Resources

Contact KCHA by email at <u>Section3@kcha.org</u> to obtain a list of local hiring resources.

	Income Limit 1 person			
Location	Extremely Low Income		Very Low Income	Low Income
Kitsap County (Bremerton, Silverdale)	\$21,600		\$36,050	\$57,650
King/ Snohomish Counties (Seattle, Bellevue, Everett)	\$27,200		\$45,300	\$66,750
Pierce County (Tacoma)	\$21,350		\$35 <i>,</i> 550	\$56,850
Skagit County (Sedro-Woolley)	\$18,100		\$30,150	\$48,250
Thurston County (Olympia, Tumwater)	\$21,200		\$35,350	\$56,500

# **SECTION 3 – 2022 INCOME GUIDELINES**



# PROGRESS PAYMENT SUSPENSION CRITERIA

### **CRITERIA** will include:

- 1. Non-submittal of Certified Payroll documents (see Informational Form A.12)
- 2. Non-submittal of Section 3 Labor Hours Benchmark Status Report (see Section C for sample)
- 3. No lien release with Application for Payment
- 4. Insurance expires
- 5. Federal and/or State liens on general contractor
- 6. Suspension/expiration of WA State contractor's license
- 7. Work not accomplished
- 8. Work not approved/ accepted
- 9. Repeated safety violations not resolved if warnings from KCHA are ignored
- 10. Incorrect Application for Payment or invoice (whichever is applicable)
- 11. Non-submittal of the GC Certification Upon Application for Payment (see Section E, Division 1 for sample of KCHA Pay Application which includes the continuation sheet, the payment application and the GC Certification)



# **EXECUTIVE ORDER 11246 (as AMENDED)**

### ---DISCLAIMER--- http://www.dol.gov/general/disclaim#statutory

### Executive Order 11246 - Equal Employment Opportunity

SOURCE: The provisions of Executive Order 11246 of Sept. 24, 1965, appear at 30 FR 12319, 12935, 3 CFR, 1964-1965 Comp., p.339, unless otherwise noted.

Under and by virtue of the authority vested in me as President of the United States by the Constitution and statutes of the United States, it is ordered as follows:

### Part I - Nondiscrimination in Government Employment

[Part I superseded by EO 11478 of Aug. 8, 1969, 34 FR 12985, 3 CFR, 1966-1970 Comp., p. 803]

### Part II - Nondiscrimination in Employment by Government Contractors and Subcontractors Subpart A - Duties of the Secretary of Labor

**SEC. 201.**The Secretary of Labor shall be responsible for the administration and enforcement of Parts II and III of this Order. The Secretary shall adopt such rules and regulations and issue such orders as are deemed necessary and appropriate to achieve the purposes of Parts II and III of this Order.

[Sec. 201 amended by EO 12086 of Oct. 5, 1978, 43 FR 46501, 3 CFR, 1978 Comp., p. 230]

### Subpart B - Contractors' Agreements

**SEC. 202.** Except in contracts exempted in accordance with Section 204 of this Order, all Government contracting agencies shall include in every Government contract hereafter entered into the following provisions:

During the performance of this contract, the contractor agrees as follows:

(1) The contractor will not discriminate against any employee or applicant for employment because of race, color, religion, sex, or national origin. The contractor will take affirmative action to ensure that applicants are employed, and that employees are treated during employment, without regard to their race, color, religion, sex or national origin. Such action shall include, but not be limited to the following: employment, upgrading, demotion, or transfer; recruitment or recruitment advertising; layoff or termination; rates of pay or other forms of compensation; and selection for training, including apprenticeship. The contractor agrees to post in conspicuous places, available to employees and applicants for employment, notices to be provided by the contracting officer setting forth the provisions of this nondiscrimination clause.

(2) The contractor will, in all solicitations or advancements for employees placed by or on behalf of the contractor, state that all qualified applicants will receive consideration for employment without regard to race, color, religion, sex or national origin.

(3) The contractor will send to each labor union or representative of workers with which he has a collective bargaining agreement or other contract or understanding, a notice, to be provided by the agency contracting officer, advising the labor union or workers' representative of the contractor's commitments under Section 202 of Executive Order No. 11246 of September 24, 1965, and shall post copies of the notice in conspicuous places available to employees and applicants for employment.

(4) The contractor will comply with all provisions of Executive Order No. 11246 of Sept. 24, 1965, and of the rules, regulations, and relevant orders of the Secretary of Labor.



(5) The contractor will furnish all information and reports required by Executive Order No. 11246 of September 24, 1965, and by the rules, regulations, and orders of the Secretary of Labor, or pursuant thereto, and will permit access to his books, records, and accounts by the contracting agency and the Secretary of Labor for purposes of investigation to ascertain compliance with such rules, regulations, and orders.

(6) In the event of the contractor's noncompliance with the nondiscrimination clauses of this contract or with any of such rules, regulations, or orders, this contract may be cancelled, terminated, or suspended in whole or in part and the contractor may be declared ineligible for further Government contracts in accordance with procedures authorized in Executive Order No. 11246 of Sept. 24, 1965, and such other sanctions may be imposed and remedies invoked as provided in Executive Order No. 11246 of September 24, 1965, or by rule, regulation, or order of the Secretary of Labor, or as otherwise provided by law.

(7) The contractor will include the provisions of paragraphs (1) through (7) in every subcontract or purchase order unless exempted by rules, regulations, or orders of the Secretary of Labor issued pursuant to Section 204 of Executive Order No. 11246 of September 24, 1965, so that such provisions will be binding upon each subcontractor or vendor. The contractor will take such action with respect to any subcontract or purchase order as may be directed by the Secretary of Labor as a means of enforcing such provisions including sanctions for noncompliance: Provided, however, that in the event the contractor becomes involved in, or is threatened with, litigation with a subcontractor or vendor as a result of such direction, the contractor may request the United States to enter into such litigation to protect the interests of the United States."

[Sec. 202 amended by EO 11375 of Oct. 13, 1967, 32 FR 14303, 3 CFR, 1966-1970 Comp., p. 684, EO 12086 of Oct. 5, 1978, 43 FR 46501, 3 CFR, 1978 Comp., p. 230]

**SEC. 203.** Each contractor having a contract containing the provisions prescribed in Section 202 shall file, and shall cause each of his subcontractors to file, Compliance Reports with the contracting agency or the Secretary of Labor as may be directed. Compliance Reports shall be filed within such times and shall contain such information as to the practices, policies, programs, and employment policies, programs, and employment statistics of the contractor and each subcontractor, and shall be in such form, as the Secretary of Labor may prescribe.

(b) Bidders or prospective contractors or subcontractors may be required to state whether they have participated in any previous contract subject to the provisions of this Order, or any preceding similar Executive order, and in that event to submit, on behalf of themselves and their proposed subcontractors, Compliance Reports prior to or as an initial part of their bid or negotiation of a contract.

(c) Whenever the contractor or subcontractor has a collective bargaining agreement or other contract or understanding with a labor union or an agency referring workers or providing or supervising apprenticeship or training for such workers, the Compliance Report shall include such information as to such labor union's or agency's practices and policies affecting compliance as the Secretary of Labor may prescribe: Provided, That to the extent such information is within the exclusive possession of a labor union or an agency referring workers or providing or supervising apprenticeship or training and such labor union or agency shall refuse to furnish such information to the contractor, the contractor shall so certify to the Secretary of Labor as part of its Compliance Report and shall set forth what efforts he has made to obtain such information.

(d) The Secretary of Labor may direct that any bidder or prospective contractor or subcontractor shall submit, as part of his Compliance Report, a statement in writing, signed by an authorized officer or agent on behalf of any labor union or any agency referring workers or providing or supervising apprenticeship or other training, with which the bidder or prospective contractor deals, with supporting information, to the effect that the signer's practices and policies do not discriminate on the grounds of race, color, religion, sex or national origin, and that the signer either will affirmatively cooperate in the implementation of the policy and provisions of this Order or that it consents and agrees that recruitment, employment, and the terms and conditions of employment under the proposed contract shall be in accordance with the purposes and



provisions of the order. In the event that the union, or the agency shall refuse to execute such a statement, the Compliance Report shall so certify and set forth what efforts have been made to secure such a statement and such additional factual material as the Secretary of Labor may require.

[Sec. 203 amended by EO 11375 of Oct. 13, 1967, 32 FR 14303, 3 CFR, 1966-1970 Comp., p. 684; EO 12086 of Oct. 5, 1978, 43 FR 46501, 3 CFR, 1978 Comp., p. 230]

**SEC. 204** (a) The Secretary of Labor may, when the Secretary deems that special circumstances in the national interest so require, exempt a contracting agency from the requirement of including any or all of the provisions of Section 202 of this **Order** in any specific contract, subcontract, or purchase **order**.

(b) The Secretary of Labor may, by rule or regulation, exempt certain classes of contracts, subcontracts, or purchase orders (1) whenever work is to be or has been performed outside the United States and no recruitment of workers within the limits of the United States is involved; (2) for standard commercial supplies or raw materials; (3) involving less than specified amounts of money or specified numbers of workers; or (4) to the extent that they involve subcontracts below a specified tier.

(c) Section 202 of this **Order** shall not apply to a Government contractor or subcontractor that is a religious corporation, association, educational institution, or society, with respect to the employment of individuals of a particular religion to perform work connected with the carrying on by such corporation, association, educational institution, or society of its activities. Such contractors and subcontractors are not exempted or excused from complying with the other requirements contained in this **Order**.

(d) The Secretary of Labor may also provide, by rule, regulation, or **order**, for the exemption of facilities of a contractor that are in all respects separate and distinct from activities of the contractor related to the performance of the contract: provided, that such an exemption will not interfere with or impede the effectuation of the purposes of this **Order**: and provided further, that in the absence of such an exemption all facilities shall be covered by the provisions of this **Order**."

[Sec. 204 amended by EO 13279 of Dec. 16, 2002, 67 FR 77141, 3 CFR, 2002 Comp., p. 77141 - 77144]

### Subpart C - Powers and Duties of the Secretary of Labor and the Contracting Agencies

**SEC. 205.** The Secretary of Labor shall be responsible for securing compliance by all Government contractors and subcontractors with this Order and any implementing rules or regulations. All contracting agencies shall comply with the terms of this Order and any implementing rules, regulations, or orders of the Secretary of Labor. Contracting agencies shall cooperate with the Secretary of Labor and shall furnish such information and assistance as the Secretary may require.

[Sec. 205 amended by EO 12086 of Oct. 5, 1978, 43 FR 46501, 3 CFR, 1978 Comp., p. 230]

**SEC. 206.** The Secretary of Labor may investigate the employment practices of any Government contractor or subcontractor to determine whether or not the contractual provisions specified in Section 202 of this Order have been violated. Such investigation shall be conducted in accordance with the procedures established by the Secretary of Labor.

(b) The Secretary of Labor may receive and investigate complaints by employees or prospective employees of a Government contractor or subcontractor which allege discrimination contrary to the contractual provisions specified in Section 202 of this Order.

[Sec. 206 amended by EO 12086 of Oct. 5, 1978, 43 FR 46501, 3 CFR, 1978 Comp., p. 230]

**SEC. 207.** The Secretary of Labor shall use his/her best efforts, directly and through interested Federal, State, and local agencies, contractors, and all other available instrumentalities to cause any labor union



engaged in work under Government contracts or any agency referring workers or providing or supervising apprenticeship or training for or in the course of such work to cooperate in the implementation of the purposes of this Order. The Secretary of Labor shall, in appropriate cases, notify the Equal Employment Opportunity Commission, the Department of Justice, or other appropriate Federal agencies whenever it has reason to believe that the practices of any such labor organization or agency violate Title VI or Title VII of the Civil Rights Act of 1964 or other provision of Federal law.

[Sec. 207 amended by EO 12086 of Oct. 5, 1978, 43 FR 46501, 3 CFR, 1978 Comp., p. 230]

**SEC. 208.** The Secretary of Labor, or any agency, officer, or employee in the executive branch of the Government designated by rule, regulation, or order of the Secretary, may hold such hearings, public or private, as the Secretary may deem advisable for compliance, enforcement, or educational purposes.

(b) The Secretary of Labor may hold, or cause to be held, hearings in accordance with Subsection of this Section prior to imposing, ordering, or recommending the imposition of penalties and sanctions under this Order. No order for debarment of any contractor from further Government contracts under Section 209(6) shall be made without affording the contractor an opportunity for a hearing.

### **Subpart D - Sanctions and Penalties**

**SEC. 209.** In accordance with such rules, regulations, or orders as the Secretary of Labor may issue or adopt, the Secretary may:

(1) Publish, or cause to be published, the names of contractors or unions which it has concluded have complied or have failed to comply with the provisions of this Order or of the rules, regulations, and orders of the Secretary of Labor.

(2) Recommend to the Department of Justice that, in cases in which there is substantial or material violation or the threat of substantial or material violation of the contractual provisions set forth in Section 202 of this Order, appropriate proceedings be brought to enforce those provisions, including the enjoining, within the limitations of applicable law, of organizations, individuals, or groups who prevent directly or indirectly, or seek to prevent directly or indirectly, compliance with the provisions of this Order.

(3) Recommend to the Equal Employment Opportunity Commission or the Department of Justice that appropriate proceedings be instituted under Title VII of the Civil Rights Act of 1964.

(4) Recommend to the Department of Justice that criminal proceedings be brought for the furnishing of false information to any contracting agency or to the Secretary of Labor as the case may be.

(5) After consulting with the contracting agency, direct the contracting agency to cancel, terminate, suspend, or cause to be cancelled, terminated, or suspended, any contract, or any portion or portions thereof, for failure of the contractor or subcontractor to comply with equal employment opportunity provisions of the contract. Contracts may be cancelled, terminated, or suspended absolutely or continuance of contracts may be conditioned upon a program for future compliance approved by the Secretary of Labor.

(6) Provide that any contracting agency shall refrain from entering into further contracts, or extensions or other modifications of existing contracts, with any noncomplying contractor, until such contractor has satisfied the Secretary of Labor that such contractor has established and will carry out personnel and employment policies in compliance with the provisions of this Order.

(b) Pursuant to rules and regulations prescribed by the Secretary of Labor, the Secretary shall make reasonable efforts, within a reasonable time limitation, to secure compliance with the contract provisions of this Order by methods of conference, conciliation, mediation, and persuasion before proceedings shall be instituted under subsection (a)(2) of this Section, or before a contract shall be cancelled or terminated in whole or in part under subsection (a)(5) of this Section.



[Sec. 209 amended by EO 12086 of Oct. 5, 1978, 43 FR 46501, 3 CFR, 1978 Comp., p. 230]

**SEC. 210.** Whenever the Secretary of Labor makes a determination under Section 209, the Secretary shall promptly notify the appropriate agency. The agency shall take the action directed by the Secretary and shall report the results of the action it has taken to the Secretary of Labor within such time as the Secretary shall specify. If the contracting agency fails to take the action directed within thirty days, the Secretary may take the action directly.

[Sec. 210 amended by EO 12086 of Oct. 5, 1978, 43 FR 46501, 3 CFR, 1978 Comp., p 230]

**SEC. 211.** If the Secretary shall so direct, contracting agencies shall not enter into contracts with any bidder or prospective contractor unless the bidder or prospective contractor has satisfactorily complied with the provisions of this Order or submits a program for compliance acceptable to the Secretary of Labor. [Sec. 211 amended by EO 12086 of Oct. 5, 1978, 43 FR 46501, 3 CFR, 1978 Comp., p. 230]

**SEC. 212.** When a contract has been cancelled or terminated under Section 209(a)(5) or a contractor has been debarred from further Government contracts under Section 209(a)(6) of this Order, because of noncompliance with the contract provisions specified in Section 202 of this Order, the Secretary of Labor shall promptly notify the Comptroller General of the United States.

[Sec. 212 amended by EO 12086 of Oct. 5, 1978, 43 FR 46501, 3 CFR, 1978 Comp., p. 230]

### **Subpart E - Certificates of Merit**

**SEC. 213.** The Secretary of Labor may provide for issuance of a United States Government Certificate of Merit to employers or labor unions, or other agencies which are or may hereafter be engaged in work under Government contracts, if the Secretary is satisfied that the personnel and employment practices of the employer, or that the personnel, training, apprenticeship, membership, grievance and representation, upgrading, and other practices and policies of the labor union or other agency conform to the purposes and provisions of this Order.

**SEC. 214.** Any Certificate of Merit may at any time be suspended or revoked by the Secretary of Labor if the holder thereof, in the judgment of the Secretary, has failed to comply with the provisions of this Order.

**SEC. 215.** The Secretary of Labor may provide for the exemption of any employer, labor union, or other agency from any reporting requirements imposed under or pursuant to this Order if such employer, labor union, or other agency has been awarded a Certificate of Merit which has not been suspended or revoked.

### Part III - Nondiscrimination Provisions in Federally Assisted Construction Contracts

**SEC. 301.** Each executive department and agency, which administers a program involving Federal financial assistance shall require as a condition for the approval of any grant, contract, loan, insurance, or guarantee thereunder, which may involve a construction contract, that the applicant for Federal assistance undertake and agree to incorporate, or cause to be incorporated, into all construction contracts paid for in whole or in part with funds obtained from the Federal Government or borrowed on the credit of the Federal Government pursuant to such grant, contract, loan, insurance, or guarantee, or undertaken pursuant to any Federal program involving such grant, contract, loan, insurance, or guarantee, the provisions prescribed for Government contracts by Section 202 of this Order or such modification thereof, preserving in substance the contractor's obligations thereunder, as may be approved by the Secretary of Labor, together with such additional provisions as the Secretary deems appropriate to establish and protect the interest of the United States in the enforcement of those obligations. Each such applicant shall also undertake and agree (1) to assist and cooperate actively with the Secretary of Labor in obtaining the compliance of contractors and subcontractors with those contract provisions and with the rules, regulations as the Secretary may require



for the supervision of such compliance, (3) to carry out sanctions and penalties for violation of such obligations imposed upon contractors and subcontractors by the Secretary of Labor pursuant to Part II, Subpart D, of this Order, and (4) to refrain from entering into any contract subject to this Order, or extension or other modification of such a contract with a contractor debarred from Government contracts under Part II, Subpart D, of this Order.

[Sec. 301 amended by EO 12086 of Oct. 5, 1978, 43 FR 46501, 3 CFR, 1978 Comp., p. 230]

**SEC. 302.**"Construction contract" as used in this Order means any contract for the construction, rehabilitation, alteration, conversion, extension, or repair of buildings, highways, or other improvements to real property.

(b) The provisions of Part II of this Order shall apply to such construction contracts, and for purposes of such application the administering department or agency shall be considered the contracting agency referred to therein.

(c) The term "applicant" as used in this Order means an applicant for Federal assistance or, as determined by agency regulation, other program participant, with respect to whom an application for any grant, contract, loan, insurance, or guarantee is not finally acted upon prior to the effective date of this Part, and it includes such an applicant after he/she becomes a recipient of such Federal assistance.

**SEC. 303.** The Secretary of Labor shall be responsible for obtaining the compliance of such applicants with their undertakings under this Order. Each administering department and agency is directed to cooperate with the Secretary of Labor and to furnish the Secretary such information and assistance as the Secretary may require in the performance of the Secretary's functions under this Order.

(b) In the event an applicant fails and refuses to comply with the applicant's undertakings pursuant to this Order, the Secretary of Labor may, after consulting with the administering department or agency, take any or all of the following actions: (1) direct any administering department or agency to cancel, terminate, or suspend in whole or in part the agreement, contract or other arrangement with such applicant with respect to which the failure or refusal occurred; (2) direct any administering department or agency to refrain from extending any further assistance to the applicant under the program with respect to which the failure or refusal occurred of future compliance has been received by the Secretary of Labor from such applicant; and (3) refer the case to the Department of Justice or the Equal Employment Opportunity Commission for appropriate law enforcement or other proceedings.

(c) In no case shall action be taken with respect to an applicant pursuant to clause (1) or (2) of subsection (b) without notice and opportunity for hearing.

[Sec. 303 amended by EO 12086 of Oct. 5, 1978, 43 FR 46501, 3 CFR, 1978 Comp., p. 230]

**SEC. 304.** Any executive department or agency which imposes by rule, regulation, or order requirements of nondiscrimination in employment, other than requirements imposed pursuant to this Order, may delegate to the Secretary of Labor by agreement such responsibilities with respect to compliance standards, reports, and procedures as would tend to bring the administration of such requirements into conformity with the administration of requirements imposed under this Order: Provided, That actions to effect compliance by recipients of Federal financial assistance with requirements imposed pursuant to Title VI of the Civil Rights Act of 1964 shall be taken in conformity with the procedures and limitations prescribed in Section 602 thereof and the regulations of the administering department or agency issued thereunder.

### Part IV - Miscellaneous

**SEC. 401.** The Secretary of Labor may delegate to any officer, agency, or employee in the Executive branch of the Government, any function or duty of the Secretary under Parts II and III of this Order.



[Sec. 401 amended by EO 12086 of Oct. 5, 1978, 43 FR 46501, 3 CFR, 1978 Comp., p. 230]

**SEC. 402.** The Secretary of Labor shall provide administrative support for the execution of the program known as the "Plans for Progress."

**SEC. 403.** Executive Orders Nos. 10590 (January 19, 1955), 10722 (August 5, 1957), 10925 (March 6, 1961), 11114 (June 22, 1963), and 11162 (July 28, 1964), are hereby superseded and the President's Committee on Equal Employment Opportunity established by Executive Order No. 10925 is hereby abolished. All records and property in the custody of the Committee shall be transferred to the Office of Personnel Management and the Secretary of Labor, as appropriate.

(b) Nothing in this Order shall be deemed to relieve any person of any obligation assumed or imposed under or pursuant to any Executive Order superseded by this Order. All rules, regulations, orders, instructions, designations, and other directives issued by the President's Committee on Equal Employment Opportunity and those issued by the heads of various departments or agencies under or pursuant to any of the Executive orders superseded by this Order, shall, to the extent that they are not inconsistent with this Order, remain in full force and effect unless and until revoked or superseded by appropriate authority. References in such directives to provisions of the superseded orders shall be deemed to be references to the comparable provisions of this Order.

[Sec. 403 amended by EO 12107 of Dec. 28, 1978, 44 FR 1055, 3 CFR, 1978 Comp., p, 264]

**SEC. 404.** The General Services Administration shall take appropriate action to revise the standard Government contract forms to accord with the provisions of this Order and of the rules and regulations of the Secretary of Labor.

**SEC. 405.** This Order shall become effective thirty days after the date of this Order.



### **EXECUTIVE ORDER 13496**

### New Employee Notification Requirements for Federal Contractors and Subcontractors

Under Department of Labor regulations, <u>www.gpo.gov/fdsys/pkg/FR-2010-05-20/pdf/2010-11639.pdf</u>, contractors holding contracts with the Federal government and their subcontractors are required, beginning on June 21, 2010, to post notices informing employees of their rights under the National Labor Relations Act (NLRA). The notice to employees required by the regulations inform employees about their rights under the NLRA to form, join and assist a union and to bargain collectively with their employer; provides examples of unlawful employer and union conduct that interferes with those rights; and indicates how employees can contact the National Labor Relations Board, the Federal agency that enforces those rights, with questions or to file complaints. Contractors that violate the Labor Department's regulations requiring employee notification of these rights may be subject to sanctions, including suspension or cancellation of the contract.

The regulations require Federal contractors:

- 1. to post the required employee notice conspicuously in and around their plants and offices so that it is prominent and readily seen by employees who are covered by the NLRA and who engage in contract-related activity;
- 2. to post the required notice electronically if they communicate with employees electronically, which requires posting a link to the Department of Labor's website containing the employee notice where they customarily place other electronic notices to employees about their jobs; and
- 3. to insert provisions in their subcontracts that require their subcontractors to comply with the same posting requirements as well.

Contractors and subcontractors may obtain the required poster in any of the three ways. The Labor Department will print posters and provide them to Federal contracting departments and agencies for supply to contractors and subcontractors. In addition, contractors and subcontractors can request posters from the field offices of the Labor Department's Office of Federal Contract Compliance Programs (http://www.dol.gov/ofccp/contacts/ofnation2.htm), or Office of Labor-Management Standards (OLMS) (http://www.dol.gov/olms/contacts/lmskeyp.htm). Finally, contractors and subcontractors can acquire the poster from OLMS' website by downloading it from http://www.dol.gov/olms or by calling (202) 693-0123. Compliance information for contractors and subcontractors can be found at OFCCP's website Construction Compliance Checks Frequently Asked Questions | U.S. Department of Labor (dol.gov)

### **EXECUTIVE ORDER 13496 - FREQUENTLY ASKED QUESTIONS**

Executive Order 13496 Frequently Asked Questions | U.S. Department of Labor (dol.gov)



## **REQUIREMENTS FOR PUBLIC WORKS PROJECTS**

**REQUIREMENTS FOR PUBLIC WORKS PROJECTS** – All projects require that the contractor and all subcontractors performing labor on the project site must file the Statement of Intent with L&I regardless of the wage determination is set as HUD Non-Routine Maintenance, State Prevailing wages or Davis-Bacon.

### <u>Statement of Intent to Pay Prevailing Wages</u> - filed at the start of the project

- A. **Filed Immediately** after the contract is awarded and before work begins, if that is possible. **NO PAYMENTS CAN BE MADE** until the contractor has submitted an Intent form that has been approved by the Industrial Statistician.
- B. SUBCONTRACTORS must file using the PRIME CONTRACTOR'S "Form ID Number" after the PRIME has received approval for their Statement of Intent.
- C. Wage payment requirements for this project are determined to be
  - 1. Davis-Bacon (NA)

### 2. HUD Non-Routine Maintenance

- a. The Intent is then filed with the question "Is this a Housing Act of 1937 Project?" answered as **Yes.**
- b. See the Informational Form A.13b for the sample of Intent to Pay Prevailing Wages with the highlighted statement shown on the form.

### **Certified Payroll** - filed each week for the duration of the project

- A. Submitted on a weekly basis, beginning with the first week that the Contractor works on the Project, and for every week afterward until the Contractor completes the Work.
- B. Consisting of a certified payroll report and a statement of compliance.
- C. See Informational Form A.13c for more information. *NOTE:* These requirements will also apply to HUD Non-Routine Maintenance Wages.

### Affidavit of Wages Paid - filed at the end of the project

A. Submitted at the end of the project once all of the work has been completed, showing the wages paid to employees who worked on the project.



# SCREEN SHOTS OF INTENT

STEP 1 Select Contract Type STEP 2 Project Details Intent Details	STEP 4     STEP 5     STEP 6       Add Wages     Review Intent     Payment Details
Project Details	
Contract Type	Bid-Build (Traditional)
Bid Due Date (required) 🚺	mm/dd/yyyy
Contract Award Date (required) (i)	mm/dd/yyyy
Awarding Agency	KING COUNTY HOUSING AUTHORITY
Awarding Agency Address	700 ANDOVER PARK SW TUKWILA, WA - 98188
Awarding Agency Contact Name (required)	
Awarding Agency Contact Phone Number (required)	Ext
Awarding Agency Contract Number (required) 🗿	
Project Name (required)	
Is apprentice utilization required? (required)	◯ Yes ◯ No
Is OMWBE utilization required? (required)	◎ Yes ◎ No
Is this a Housing Act of 1937 project? (required)	Ves No
Project Site Address or Directions (	



# REQUIREMENTS FOR CERTIFIED PAYROLL per CFR TITLE 29 SUBTITLE A DAVIS BACON & RELATED ACTS PROVISIONS & PROCEDURES

# § 5.5 Contract provisions and related matters.

- (a) The Agency head shall cause or require the contracting officer to insert in full in any contract in excess of \$2,000 which is entered into for the actual construction, alteration and/or repair, including painting and decorating, of a public building or public work, or building or work financed in whole or in part from Federal funds or in accordance with guarantees of a Federal agency or financed from funds obtained by pledge of any contract of a Federal agency to make a loan, grant or annual contribution (except where a different meaning is expressly indicated), and which is subject to the labor standards provisions of any of the acts listed in § 5.1, the following clauses (or any modifications thereof to meet the particular needs of the agency, *Provided*, That such modifications are first approved by the Department of Labor):
  - (1) Minimum wages.
    - (i) All laborers and mechanics employed or working upon the site of the work (or under the United States Housing Act of 1937 or under the Housing Act of 1949 in the construction or development of the project), will be paid unconditionally and not less often than once a week, and without subsequent deduction or rebate on any account (except such payroll deductions as are permitted by regulations issued by the Secretary of Labor under the Copeland Act (29 CFR part 3)), the full amount of wages and bona fide fringe benefits (or cash equivalents thereof) due at time of payment computed at rates not less than those contained in the wage determination of the Secretary of Labor which is attached hereto and made a part hereof, regardless of any contractual relationship which may be alleged to exist between the contractor and such laborers and mechanics. Contributions made or costs reasonably anticipated for bona fide fringe benefits under section 1(b)(2) of the Davis-Bacon Act on behalf of laborers or mechanics are considered wages paid to such laborers or mechanics, subject to the provisions of paragraph (a)(1)(iv) of this section; also, regular contributions made or costs incurred for more than a weekly period (but not less often than quarterly) under plans, funds, or programs which cover the particular weekly period, are deemed to be constructively made or incurred during such weekly period. Such laborers and mechanics shall be paid the appropriate wage rate and fringe benefits on the wage determination for the classification of work actually performed, without regard to skill, except as provided in § 5.5(a)(4). Laborers or mechanics performing work in more than one classification may be compensated at the rate specified for each classification for the time actually worked therein: *Provided*, That the employer's payroll records accurately set forth the time spent in each classification in which work is performed. The wage determination (including any additional classification and wage rates conformed under paragraph (a)(1)(ii) of this section) and the Davis- Bacon poster (WH-1321) shall be posted at all times by the contractor and its subcontractors at the site of the work in a prominent and accessible place where it can be easily seen by the workers.
    - (ii)
- (A) The contracting officer shall require that any class of laborers or mechanics, including helpers, which is not listed in the wage determination and which is to be employed under the contract shall be classified in conformance with the wage determination. The contracting officer shall approve an additional classification and wage rate and fringe benefits therefore only when the following criteria have been met:
  - (1) The work to be performed by the classification requested is not performed



by a classification in the wage determination; and

- (2) The classification is utilized in the area by the construction industry; and
- (3) The proposed wage rate, including any bona fide fringe benefits, bears a reasonable relationship to the wage rates contained in the wage determination.
- (B) If the contractor and the laborers and mechanics to be employed in the classification (if known), or their representatives, and the contracting officer agree on the classification and wage rate (including the amount designated for fringe benefits where appropriate), a report of the action taken shall be sent by the contracting officer to the Administrator of the Wage and Hour Division, U.S. Department of Labor, Washington, DC 20210. The Administrator, or an authorized representative, will approve, modify, or disapprove every additional classification action within 30 days of receipt and so advise the contracting officer or will notify the contracting officer within the 30-day period that additional time is necessary.
- (C) In the event the contractor, the laborers or mechanics to be employed in the classification or their representatives, and the contracting officer do not agree on the proposed classification and wage rate (including the amount designated for fringe benefits, where appropriate), the contracting officer shall refer the questions, including the views of all interested parties and the recommendation of the contracting officer, to the Administrator for determination. The Administrator, or an authorized representative, will issue a determination within 30 days of receipt and so advise the contracting officer or will notify the contracting officer within the 30- day period that additional time is necessary.
- (D) The wage rate (including fringe benefits where appropriate) determined pursuant to paragraphs (a)(1)(ii) (B) or (C) of this section, shall be paid to all workers performing work in the classification under this contract from the first day on which work is performed in the classification.
- (iii) Whenever the minimum wage rate prescribed in the contract for a class of laborers or mechanics includes a fringe benefit which is not expressed as an hourly rate, the contractor shall either pay the benefit as stated in the wage determination or shall pay another bona fide fringe benefit or an hourly cash equivalent thereof.
- (iv) If the contractor does not make payments to a trustee or other third person, the contractor may consider as part of the wages of any laborer or mechanic the amount of any costs reasonably anticipated in providing bona fide fringe benefits under a plan or program, *Provided*, That the Secretary of Labor has found, upon the written request of the contractor, that the applicable standards of the Davis-Bacon Act have been met. The Secretary of Labor may require the contractor to set aside in a separate account assets for the meeting of obligations under the plan or program.
- (2) *Withholding*. The King County Housing Authority shall upon its own action or upon written request of an authorized representative of the Department of Labor withhold or cause to be withheld from the contractor under this contract or any other Federal contract with the same prime contractor, or any other federally-assisted contract subject to Davis-Bacon prevailing wage requirements, which is held by the same prime contractor, so much of the accrued payments or advances as may be considered necessary to pay laborers and mechanics, including apprentices, trainees, and helpers, employed by the contract or any subcontractor the full amount of wages required by the contract. In the event of failure to pay any laborer or mechanic, including any apprentice, trainee, or helper, employed or working on the site of the work (or under the United States Housing Act of 1937 or under the Housing Act of 1949 in the construction or development of the project), all or part of



the wages required by the contract, the (Agency) may, after written notice to the contractor, sponsor, applicant, or owner, take such action as may be necessary to cause the suspension of any further payment, advance, or guarantee of funds until such violations have ceased.

- (3) Payrolls and basic records.
  - (i) Payrolls and basic records relating thereto shall be maintained by the contractor during the course of the work and preserved for a period of three years thereafter for all laborers and mechanics working at the site of the work (or under the United States Housing Act of 1937, or under the Housing Act of 1949, in the construction or development of the project). Such records shall contain the name, address, and social security number of each such worker, his or her correct classification, hourly rates of wages paid (including rates of contributions or costs anticipated for bona fide fringe benefits or cash equivalents thereof of the types described in section 1(b)(2)(B) of the Davis-Bacon Act), daily and weekly number of hours worked, deductions made and actual wages paid. Whenever the Secretary of Labor has found under 29 CFR 5.5(a)(1)(iv) that the wages of any laborer or mechanic include the amount of any costs reasonably anticipated in providing benefits under a plan or program described in section 1(b)(2)(B) of the Davis- Bacon Act, the contractor shall maintain records which show that the commitment to provide such benefits is enforceable, that the plan or program is financially responsible, and that the plan or program has been communicated in writing to the laborers or mechanics affected, and records which show the costs anticipated or the actual cost incurred in providing such benefits. Contractors employing apprentices or trainees under approved programs shall maintain written evidence of the registration of apprenticeship programs and certification of trainee programs, the registration of the apprentices and trainees, and the ratios and wage rates prescribed in the applicable programs.
  - (ii)
- (A) The contractor shall submit weekly for each week in which any contract work is performed a copy of all payrolls to the King County Housing Authority if the agency is a party to the contract, but if the agency is not such a party, the contractor will submit the payrolls to the applicant, sponsor, or owner, as the case may be, for transmission to the King County Housing Authority. The payrolls submitted shall set out accurately and completely all of the information required to be

maintained under 29 CFR 5.5(a)(3)(i), except that full social security numbers and home addresses shall not be included on weekly transmittals. Instead the payrolls shall only need to include an individually identifying number for each employee (e.g., the last four digits of the employee's social security number). The required weekly payroll information may be submitted in any form desired. Optional Form WH-347 is available for this purpose from the Wage and Hour Division Web site at http://www.dol.gov/esa/whd/forms/wh347instr.htm or its successor site. The prime contractor is responsible for the submission of copies of payrolls by all subcontractors. Contractors and subcontractors shall maintain the full social security number and current address of each covered worker, and shall provide them upon request to the King County Housing Authority if the agency is a party to the contract, but if the agency is not such a party, the contractor will submit them to the applicant, sponsor, or owner, as the case may be, for transmission to the King County Housing Authority, the contractor, or the Wage and Hour Division of the Department of Labor for purposes of an investigation or audit of compliance with prevailing wage requirements. It is not a violation of this section for a prime contractor to require a subcontractor to provide addresses and social security numbers to the prime contractor for its own records, without weekly submission to the sponsoring government agency (or the applicant, sponsor, or owner).



- (B) Each payroll submitted shall be accompanied by a "Statement of Compliance," signed by the contractor or subcontractor or his or her agent who pays or supervises the payment of the persons employed under the contract and shall certify the following:
  - (1) That the payroll for the payroll period contains the information required to be provided under § 5.5 (a)(3)(ii) of Regulations, 29 CFR part 5, the appropriate information is being maintained under § 5.5 (a)(3)(i) of Regulations, 29 CFR part 5, and that such information is correct and complete;
  - (2) That each laborer or mechanic (including each helper, apprentice, and trainee) employed on the contract during the payroll period has been paid the full weekly wages earned, without rebate, either directly or indirectly, and that no deductions have been made either directly or indirectly from the full wages earned, other than permissible deductions as set forth in Regulations, 29 CFR part 3;
  - (3) That each laborer or mechanic has been paid not less than the applicable wage rates and fringe benefits or cash equivalents for the classification of work performed, as specified in the applicable wage determination incorporated into the contract.
- (C) The weekly submission of a properly executed certification set forth on the reverse side of Optional Form WH-347 shall satisfy the requirement for submission of the "Statement of Compliance" required by paragraph (a)(3)(ii)(B) of this section.
- (D) The falsification of any of the above certifications may subject the contractor or subcontractor to civil or criminal prosecution under section 1001 of title 18 and section 231 of title 31 of the United States Code.
- (iii) The contractor or subcontractor shall make the records required under paragraph (a)(3)(i) of this section available for inspection, copying, or transcription by authorized representatives of the King County Housing Authority or the Department of Labor, and shall permit such representatives to interview employees during working hours on the job. If the contractor or subcontractor fails to submit the required records or to make them available, the Federal agency may, after written notice to the contractor, sponsor, applicant, or owner, take such action as may be necessary to cause the suspension of any further payment, advance, or guarantee of funds. Furthermore, failure to submit the required records upon request or to make such records available may be grounds for debarment action pursuant to 29 CFR 5.12.
- (4) Apprentices and trainees -
  - (i) Apprentices. Apprentices will be permitted to work at less than the predetermined rate for the work they performed when they are employed pursuant to and individually registered in a bona fide apprenticeship program registered with the U.S. Department of Labor, Employment and Training Administration, Office of Apprenticeship Agency recognized by the Office, or if a person is employed in his or her first 90 days of probationary employment as an apprentice in such an apprenticeship program, who is not individually registered in the program, but who has been certified by the Office of Apprenticeship Training, Employer and Labor Services or a State Apprenticeship Agency (where appropriate) to be eligible for probationary employment as an apprentices to journeymen on the job site in any craft classification shall not be greater than the ratio permitted to the contractor as to the entire work force under the registered program. Any worker listed on a payroll at an apprentice wage rate, who is not registered or otherwise employed as stated above,



#### KCHA – BURIEN PARK FIRE MONITORING SYSTEM UPGRADE CAPITAL CONSTRUCTION DEPARTMENT

shall be paid not less than the applicable wage rate on the wage determination for the classification of work actually performed. In addition, any apprentice performing work on the job site in excess of the ratio permitted under the registered program shall be paid not less than the applicable wage rate on the wage determination for the work actually performed. Where a contractor is performing construction on a project in a locality other than that in which its program is registered, the ratios and wage rates (expressed in percentages of the journeyman's hourly rate) specified in the contractor's or subcontractor's registered program shall be observed. Every apprentice must be paid at not less than the rate specified in the registered program for the apprentice's level of progress, expressed as a percentage of the journeymen hourly rate specified in the applicable wage determination. Apprentices shall be paid fringe benefits in accordance with the provisions of the apprenticeship program. If the apprenticeship program does not specify fringe benefits, apprentices must be paid the full amount of fringe benefits listed on the wage determination for the applicable classification. If the Administrator determines that a different practice prevails for the applicable apprentice classification, fringes shall be paid in accordance with that determination. In the event the Office of Apprenticeship Training, Employer and Labor Services, or a State Apprenticeship Agency recognized by the Office, withdraws approval of an apprenticeship program, the contractor will no longer be permitted to utilize apprentices at less than the applicable predetermined rate for the work performed until an acceptable program is approved.

- (ii) Trainees. Except as provided in 29 CFR 5.16, trainees will not be permitted to work at less than the predetermined rate for the work performed unless they are employed pursuant to and individually registered in a program which has received prior approval, evidenced by formal certification by the U.S. Department of Labor, Employment and Training Administration. The ratio of trainees to journeymen on the job site shall not be greater than permitted under the plan approved by the Employment and Training Administration. Every trainee must be paid at not less than the rate specified in the approved program for the trainee's level of progress, expressed as a percentage of the journeyman hourly rate specified in the applicable wage determination. Trainees shall be paid fringe benefits in accordance with the provisions of the trainee program. If the trainee program does not mention fringe benefits, trainees shall be paid the full amount of fringe benefits listed on the wage determination unless the Administrator of the Wage and Hour Division determines that there is an apprenticeship program associated with the corresponding journeyman wage rate on the wage determination which provides for less than full fringe benefits for apprentices. Any employee listed on the payroll at a trainee rate who is not registered and participating in a training plan approved by the Employment and Training Administration shall be paid not less than the applicable wage rate on the wage determination for the classification of work actually performed. In addition, any trainee performing work on the job site in excess of the ratio permitted under the registered program shall be paid not less than the applicable wage rate on the wage determination for the work actually performed. In the event the Employment and Training Administration withdraws approval of a training program, the contractor will no longer be permitted to utilize trainees at less than the applicable predetermined rate for the work performed until an acceptable program is approved.
- (iii) Equal Employment Opportunity. The utilization of apprentices, trainees and journeymen under this part shall be in conformity with the equal employment opportunity requirements of Executive Order 11246, as amended, and 29 CFR part 30.
- (5) *Compliance with Copeland Act requirements.*. The contractor shall comply with the requirements of 29 CFR part 3, which are incorporated by reference in this contract.



- (6) *Subcontracts*. The contractor or subcontractor shall insert in any subcontracts the clauses contained in 29 CFR 5.5(a)(1) through (10) and such other clauses as the (write in the name of the Federal agency) may by appropriate instructions require, and also a clause requiring the subcontractors to include these clauses in any lower tier subcontracts. The prime contractor shall be responsible for the compliance by any subcontractor or lower tier subcontractor with all the contract clauses in 29 CFR 5.5.
- (7) *Contract Termination: Debarment*. A breach of the contract clauses in 29 CFR 5.5 may be grounds for termination of the contract, and for debarment as a contractor and a subcontractor as provided in 29 CFR 5.12.
- (8) *Compliance with Davis-Bacon and Related Act requirements.* All rulings and interpretations of the Davis-Bacon and Related Acts contained in 29 CFR parts 1, 3, and 5 are herein incorporated by reference in this contract.
- (9) Disputes concerning labor standards. Disputes arising out of the labor standards provisions of this contract shall not be subject to the general disputes clause of this contract. Such disputes shall be resolved in accordance with the procedures of the Department of Labor set forth in 29 CFR parts 5, 6, and 7. Disputes within the meaning of this clause include disputes between the contractor (or any of its subcontractors) and the contracting agency, the U.S. Department of Labor, or the employees or their representatives.
- (10) Certification of eligibility.
  - (i) By entering into this contract, the contractor certifies that neither it (nor he or she) nor any person or firm who has an interest in the contractor's firm is a person or firm ineligible to be awarded Government contracts by virtue of section 3(a) of the Davis- Bacon Act or 29 CFR 5.12(a)(1).
  - (ii) No part of this contract shall be subcontracted to any person or firm ineligible for award of a Government contract by virtue of section 3(a) of the Davis-Bacon Act or 29 CFR 5.12(a)(1).
  - (iii) The penalty for making false statements is prescribed in the U.S. Criminal Code, 18 U.S.C. 1001.
- (b) *Contract Work Hours and Safety Standards Act.* The Agency Head shall cause or require the contracting officer to insert the following clauses set forth in paragraphs (b)(1), (2), (3), and (4) of this section in full in any contract in an amount in excess of \$100,000 and subject to the overtime provisions of the Contract Work Hours and Safety Standards Act. These clauses shall be inserted in addition to the clauses required by § 5.5(a) or § 4.6 of part 4 of this title. As used in this paragraph, the terms *laborers* and *mechanics* include watchmen and guards.
  - (1) *Overtime requirements*. No contractor or subcontractor contracting for any part of the contract work which may require or involve the employment of laborers or mechanics shall require or permit any such laborer or mechanic in any workweek in which he or she is employed on such work to work in excess of forty hours in such workweek unless such laborer or mechanic receives compensation at a rate not less than one and one-half times the basic rate of pay for all hours worked in excess of forty hours in such workweek.
  - (2) Violation; liability for unpaid wages; liquidated damages. In the event of any violation of the clause set forth in paragraph (b)(1) of this section the contractor and any subcontractor responsible therefor shall be liable for the unpaid wages. In addition, such contractor and subcontractor shall be liable to the United States (in the case of work done under contract for the District of Columbia or a territory, to such District or to such territory), for liquidated damages. Such liquidated damages shall be computed with respect to each individual laborer or mechanic, including watchmen and guards, employed in violation of the clause set forth in paragraph (b)(1) of this section, in the sum of \$29 for each calendar day on which such individual was required or permitted to



work in excess of the standard workweek of forty hours without payment of the overtime wages required by the clause set forth in paragraph (b)(1) of this section.

- (3) *Withholding for unpaid wages and liquidated damages.* The (write in the name of the Federal agency or the loan or grant recipient) shall upon its own action or upon written request of an authorized representative of the Department of Labor withhold or cause to be withheld, from any moneys payable on account of work performed by the contractor or subcontractor under any such contract or any other Federal contract with the same prime contractor, or any other federally-assisted contract subject to the Contract Work Hours and Safety Standards Act, which is held by the same prime contractor, such sums as may be determined to be necessary to satisfy any liabilities of such contractor or subcontractor for unpaid wages and liquidated damages as provided in the clause set forth in paragraph (b)(2) of this section.
- (4) Subcontracts. The contractor or subcontractor shall insert in any subcontracts the clauses set forth in paragraph (b)(1) through (4) of this section and also a clause requiring the subcontractors to include these clauses in any lower tier subcontracts. The prime contractor shall be responsible for compliance by any subcontractor or lower tier subcontractor with the clauses set forth in paragraphs (b)(1) through (4) of this section.
- (c) In addition to the clauses contained in paragraph (b), in any contract subject only to the Contract Work Hours and Safety Standards Act and not to any of the other statutes cited in § 5.1, the Agency Head shall cause or require the contracting officer to insert a clause requiring that the contractor or subcontractor shall maintain payrolls and basic payroll records during the course of the work and shall preserve them for a period of three years from the completion of the contract for all laborers and mechanics, including guards and watchmen, working on the contract. Such records shall contain the name and address of each such employee, social security number, correct classifications, hourly rates of wages paid, daily and weekly number of hours worked, deductions made, and actual wages paid. Further, the Agency Head shall cause or require the contracting officer to insert in any such contract a clause providing that the records to be maintained under this paragraph shall be made available by the contractor or subcontractor for inspection, copying, or transcription by authorized representatives of the (write the name of agency) and the Department of Labor, and the contractor or subcontractor will permit such representatives to interview employees during working hours on the job.



# **B** - SECTION

## BURIEN PARK FIRE MONITORING SYSTEM UPGRADE

500 S.W. 148<sup>th</sup> Street, Burien, WA 98166 **DUE DATE:** March 29, 2023 **TIME:** 1:00 pm

In order to be considered as **RESPONSIVE BIDS**, all bidders **MUST** submit the following <u>Signed</u> <u>Documents (each single sided)</u> no later than the **Bid Due Date and Time**.

# Forms to Return if Bidding

- B.1 Bid Form
- **B.2** Bidder's Experience Record
- **B.3** Contractor Certification
- **B.4** Non-Collusive Affidavit
- **B.5** Equal Opportunity
- **B.6** Bid Security (Submit only for bids greater than \$150,000)
- **B.7** Debarment / Suspension Compliance Certification
- **B.8 Proposed Subcontractor List**
- **B.9** Section 3
  - a. Business Certification
  - b. Subcontractor Work Plan
- **B.10** Harassment and Discrimination Policies
- **B.11** WMBE Survey (Form is not required to be responsive, but requested)
- **B.12 <u>Preliminary</u> Project** Schedule Provided by Contractor



# **BID FORM – RETURN EACH FORM SINGLE SIDED**

# **BID TO:**

KING COUNTY HOUSING AUTHORITY CAPITAL CONSTRUCTION DEPARTMENT 700 Andover Park West, Suite C \* Tukwila, WA 98188

# **PROJECT NAME AND LOCATION:**

Burien Park Fire Monitoring System Upgrade 500 S.W. 148<sup>th</sup> Street, Burien, WA 98166

# **SCOPE OF WORK:**

## **PROJECT SUMMARY**

Burien Park was built in 1983 and consists of one-hundred and two (102) one (1) bedroom apartments in a three plus (3+) story wood framed apartment building. The building has two (2) elevators, one (1) lobby, and a basement which contains the following: maintenance room, crawl space, one (1) electrical room, one (1) elevator machine room, one (1) storage room, one (1) lounge area, one (1) laundry room, one (1) garbage room, one (1) office room, and (1) common corridor, three (3) three-story stairwells, two (2) elevators. The first, second and the third floors all contain two (2) lounge rooms, two (2) laundry rooms, two (2) storage rooms, two (2) elevators and common corridors. The first floor also contains a front entry, one (1) multi-purpose room and two (2) restrooms. In addition, the building houses ten (10) ADA type units, two (2) on the first floor and four (4) on the second and third floors. The majority of the population consists of the elderly and disabled. KCHA had hazardous materials testing completed in 2022 with no detection of Asbestos Containing Material (ACM) or Led Base Paint (LBP).

The Burien Park Fire Monitoring System Upgrade is design-build in nature and shall be allinclusive for a complete turnkey system that meets all standards, KCHA specifications and plans, applicable codes, and permit requirements. KCHA has added elements to the system that may exceed jurisdictional standards. To ensure all KCHA project details are included in the Contractor's design, the Contractor will need to submit shop drawings of the new fire monitoring system to KCHA for approval before being submitted for review by the Fire Marshall. In the bid documents, KCHA has provided a site assessment of existing fire monitoring system with upgrade recommendations, and a system code analysis for new system requirements. It is up to the Contractor to design a system using the recommendations provided.

All new wiring must be concealed behind Gypsum Wall Board (GWB) or in KCHA-approved line covers. There may be variations in the layout from the plan depictions, and it is the Contractor's responsibility to verify actual conditions. The Contractor is to carry a contingency in their bid proposal accounting for variations and will be responsible for all wiring, device installation, routing, connections, testing, and restoration of the interior and exterior elements affected by the work. The Contractor will keep the active alarm system running until the new fire monitoring system is activated. The duration of this project is ninety (90) calendar days from Notice to Proceed.

The Contractor must take all precautions to provide a safe work site for the residents, staff, and workers. The Contractor is to provide two-week look-ahead schedules throughout the project so that KCHA staff can notify residents of unit entries 48 hours in advance. The Contractor is

Bidding Contractor's Company Name:\_\_\_\_



responsible for protecting both tenant/KCHA physical assets and is required to mitigate dust and debris using tarps, zip walls, HEPA vacuums, etc. The Contractor to provide the Owner a turnkey fire monitoring system and include all design, reviews, permits, testing, materials, labor, and equipment in bid.

# For complete scope, please see E.1 Scope of Work and Technical Specifications

# **BASE BID:**

Bidders must provide a cost for **each and every** bid item (even if the amount is **\$0.00**), for the bid to be considered responsive. Where conflict occurs between the bid item values entered and the total amount written, the bid item price(s) shall prevail, and totals will be corrected to conform thereto. The work of the various items is described throughout the Contract Documents.

**Total Base Bid Lump Sum Amount (Gross Contract Price)** should include all applicable taxes. King County Housing Authority (KCHA) will only pay this Gross Contract Price. Contractors shall review the State of Washington Department of Revenue Ruling WAC 458-20-17001 (included in bid documents) and all other applicable documents for tax obligations.

**Contractor must pay the attached**  $\Box$  **Davis Bacon** /  $\boxtimes$  **Non-Routine Maintenance** as the Minimum Wages and Fringe Benefits for the construction workers under this contract.

The Bidder agrees to accept as full payment for the Work, as specified in the Contract Documents, and based upon the undersigned's own estimate of quantities and costs, the following stipulated sums.

BASE B	ID PRICE	
А.	Materials, including all applicable Taxes	\$
В.	Labor	\$
C.	O & P, including all applicable Fees	\$
D.	<b>Owner Allowance</b> for added work contingency, as authorized by KCHA	\$39,000.00
TOTAL	BID AMOUNT: (all costs inclusive – A, B, C& D) Round to Nearest Dollar	\$
		And No/100 Dollars
PRINT (in	n words) Total Bid Amount. Sample – Three Hundred Thousand, Two Hundred Siz	xty-Six

# ADDITIONAL COVID-19 REQUIREMENTS

Should there be new COVID-19 requirements instituted by the State or County prior to the bid date, they will be addressed in an Addendum.

### **UNIT PRICES:**

Unit prices are considered for use when small quantities are needed and additional competitive bidding is not required for price justification. An unforeseen condition requiring large quantities resulting in a substantial change in scope of new work will not be considered applicable for unit pricing. Large deviations in the scope of work will be addressed and evaluated through a bid process or on a Time Material basis as stipulated in the contract documents. Acceptance of any unit pricing is at the Owner's discretion.

Bidding Contractor's Company Name:\_\_\_\_

Initials: \_\_\_\_\_



# **COMPLETE BID:**

Contractor shall include all costs of doing the work shown, described, and intended by the Contract Documents, within the lump sum bid prices in the Proposal.

# LOW BIDDER DETERMINATION:

The determination of the Low Bidder will be determined on the basis of the Grand Total of the Total Base Bid Price plus Owner-Directed Work Total. The Owner reserves the right to accept any, all, or no Additive items at the time of Award, or at any time thereafter.

# **RIGHT TO AWARD THE CONTRACT:**

KCHA reserves the right to award the Contract to the Contractor based on the Contractor's Qualifications, Bonding Capacity and ability to Complete the Project within the Completion Time allowed for project. If written notice of the acceptance of this bid is mailed, or delivered to the undersigned within Seven (7) days after the opening thereof, or at any time thereafter before this bid is withdrawn, the undersigned agrees to execute and deliver a Contract in the prescribed form within Seven (7) calendar days after the Contract is presented for signature.

### **RIGHT TO REJECT BIDS:**

KCHA Reserves the Right to Reject any and all Bids and select any bid options (Base Bid/Alternate Bid or both). In addition, KCHA Reserves the Right to Refuse to Award a Bid to a Contractor based on the Contractor's Past Performance, and/or Unresolved Issues with KCHA, as well as unresolved issues with Washington State Labor & Industries. No Extension of Completion is allowed.

KCHA also Reserves the Right to Reject all bids, for any reason, prior to Contract Execution.

The undersigned hereby agrees that this proposal shall be a Valid and Firm Offer for the following calendar days from the date of the Bid Opening.

## Calendar Days: <u>SIXTY (60)</u>

If the Contractor's Bid is determined to be "Not Responsible", KCHA will issue in writing the specific reasons for this determination. Your company will be allowed to appeal this decision. The appeal must be in writing. The appeal must be delivered to KCHA at the address provided in the determination of 'Not Responsible' within two (2) business days after KCHA makes the decision. The appeal may include additional information that was not included in the original Bid Documents. KCHA will make a final determination after the receipt of the appeal. The final determination may not be appealed.

# **ADDENDUM RECEIPT:** (Receipt of the following Addenda is acknowledged)

Addendum No.:		Date:	
Addendum No.:		Date:	
Addendum No.:		Date:	
Addendum No.:		Date:	
NO ADDENDA were	received	]	

### START TIME OF CONSTRUCTION:

Bidding Contractor's Company Name:\_

Initials:



Construction for the project must be started in accordance with the written Notice to Proceed Date issued by KCHA.

# **COMPLETION TIME OF CONSTRUCTION:**

The undersigned hereby agrees to significantly complete the project within the construction period or duration (**Construction Period/Duration: NTP "construction start" to physical completion**) all the work required under the Contract and in accordance with the Contract Documents. Time allowed to complete the project (including punch list items) shall be the following number of Calendar Days from the Notice to Proceed Date issued by KCHA:

# Calendar Days: <u>NINETY (90)\*</u>

\* This is total construction time and does not include any delays that may be caused by supply chain issues.

# **PRELIMINARY SCHEDULE:**

**MANDATORY:** Contractor is to **provide** a preliminary Master Project Schedule in Microsoft Project, Primavera or similar and will include task durations and a project duration/completion date **at time of bid**.

### **METHOD OF PAYMENT:**

Contract Amount shall be paid by KCHA to the Contractor monthly from the date of Contract, based on Contractor's Invoice of percentage of 'Completion'. Contractor shall use the AIA-G702 and G703 forms for Application and Certificate for Payment for Invoice Submittal.

## **CONTRACT RETENTION:**

KCHA will withhold Contract Retention at the following Rate, pursuant to the General Conditions and will be released upon receipt of the Proper clearances from all pertinent state agencies. Release of Retention will not be made until All Requirements for Release, including clearances from State Agencies are received.

Retention Rate: <u>FIVE PERCENT (5%)</u>

# **CLOSEOUT PERCENTAGE:**

Contractor to include in his Schedule of Values **Closeout Costs**; this is a percentage of the contract bid amount for costs associated with closing out the project as described in Section 01 77 00.

# Closeout Percentage: <u>FIVE PERCENT (5%)</u>

### LIQUIDATED DAMAGES:

Timely performance and completion of the Work is essential to the Owner and time limits stated in the Agreement are of the essence. Owner will incur serious and substantial damages if Substantial Completion of the Work or Contract Completion of the entire project does not occur in the time limits defined in the Contract or subsequent change order. Liquidated damages are not assessed as a penalty, but as liquidated damages for breach of contract. The amount is fixed and agreed upon by the Contractor and Owner due to the extreme difficulty and impracticability of fixing and ascertaining the actual damages the Owner would sustain.

This amount is construed as actual amount of damages to the Owner and may be retained by the Owner and deducted from any payments to the Contractor. Assessment of liquidated damages does not release the Contractor for obligations in the Agreement. If different and separate completion dates are stated in the Agreement (or subsequent change order) for separate parts or stages of the Work, the amount of liquidated damages shall apply and may be assessed on those parts or stages of the Work which are delays.

Bidding Contractor's Company Name:

Bid Form Return Form - B.1 Initials:



If the Contractor fails to complete the Work by the Time for Substantial Completion stated above (or amended by a subsequent change order), then the Contractor agrees to abide by all provision of the Liquidated Damages clause to the Contract. Liquidated Damages shall be in the following DOLLAR AMOUNT per Calendar Days and will be assessed for each day that the Contractor exceeds the time for substantial completion stated above as follows:

# Dollar Amount: FIVE HUNDRED DOLLARS AND NO/100 (\$500.00)

# INDEMNIFICATION AND HOLD HARMLESS:

The Contractor hereby agrees that, to the fullest extent permitted by law, it will defend, indemnify and hold KCHA and its officials, partners, volunteers, agents and employees (the "Indemnities") harmless from and against any and all claims, losses, damages and expenses, including attorney's fees incurred with respect thereto or in enforcing this indemnity, which in any manner arise out of or in connection with, or result from:

- 1. The Work to be performed pursuant to this contract (the 'Work'), or
- 2. Any Act or Omission of:
  - a. The Contractor;
  - b. Any Subcontractor, Lower Tier Contractor, or Supplier engaged with respect to the Work;
  - c. Any other party acting at the direction, at the request or under the control of the Contractor with respect to this contract or the Work; or
  - d. The Officers, Directors, Partners, Employees, Volunteers or Agents of any of the foregoing, or the successors in interest of any of them.

Notwithstanding the foregoing, however, the Contractor shall not be required to indemnify and Indemnitee against liability for damages arising out of bodily injury to persons or damage to property caused by or resulting from the intentional misconduct or sole negligence of the Indemnitee, and if such damages are caused by or result from the concurrent negligence of the Indemnitee and the Contractor or its employees or agents, then the Contractor's indemnity hereunder shall be limited to the extent of the negligence of the Contractor or its employees or agents. For purposes of this Indemnity, the Contractor waives its immunity under industrial insurance, Title 51 of the Revised Code of Washington, and acknowledges that the parties have negotiated this waiver for the purposes of this agreement.

The Contractor hereby agrees to require all its Subcontractors or anyone acting under its direction or control or on its behalf in connection with or incidental to the performance of this contract to execute an indemnity agreement substantively identical to the proceeding one, specifically naming KCHA as an indemnitee, and the Contractor's failure to do so shall constitute a material breach of this contract by the Contractor.

# LOCAL RESIDENCE HIRING AND CONTRACTING REQUIREMENTS FOR SECTION 3:

The undersigned agrees to adhere to the Local Resident Hiring and Contracting Requirements as defined in the Section 3 Documents. Failure to comply with this program "to the greatest extent feasible" may result in the withholding of progress payments until the breach of the contract is remedied. See Section 3 Certification Forms attached.

I certify, under penalty of perjury, that my company	<b>Is</b> a Section 3 Business
	Is Not a Section 3 Business
(For further clarification for Section 3 Certification, refer to	Sections A.8 and B.10.a)

Bidding Contractor's Company Name:\_\_\_\_

Initials: \_\_\_\_



# **BID WITHDRAWAL AFTER BID OPENING:**

- 1. A bidder who submits an erroneous low bid may withdraw the bid at the risk of forfeiting the bid bond. The bid withdrawal is permissible if there was an obvious error in the low bid and the mistake is readily apparent from the bid itself. The bidder must notify KCHA and submit evidence of the error within twenty-four (24) hours of the bid opening.
- 2. Evaluating factors for return or forfeiture of bid bonds should include:
  - a. Whether the bidder acted in good faith;
  - b. Whether the bidder acted without gross negligence;
  - c. Whether the bidder gave prompt notice of the error;
  - d. Whether the bidder will suffer substantial detriment by forfeiture;
  - e. Whether KCHA's status has not greatly changed, and no substantial hardship will be caused.
- 3. Any low bidder who withdraws its bid is prohibited from bidding on the same project if it is subsequently re-solicited.

## **NOTIFICATION:**

Contractors submitting bids must have current industrial insurance and not be disqualified from bidding (not suspended or debarred by any federal, state, or other public agency).

All or a portion of this contract is paid for by Federal Funds. As a result, Successful Contractors are subject to the following statures: Section 504 of the Rehabilitation Act of 1973; the Americans with Disabilities Act of 1990; the Architectural Barriers Act of 1968 and the Fair Housing Act of 1988.

It will be the Contractor's obligation to comply with pertinent laws and implementing regulations, which provide for non-discrimination and accessibility in Federally Funded Housing and Non-Housing Programs for people with Disabilities. To read the full text of the Notice go to Go to www.kcha.org/business/requirements\_Scroll down to Fair Housing Laws and Read: <u>Fair Housing / Accessibility Notice</u>

### The undersigned acknowledges:

- 1. To have carefully reviewed and understood the scope of work and requirements under the Contract Documents and the complete scope of work as required under the Bid Proposal,
- 2. To have been provided the opportunity to physically assess the project site,
- 3. And affirms that the bid entered herein, shall be a complete bid in accordance with the terms of the Contract Documents,
- 4. And hereby agrees to complete the Work required under the terms of the Contract Documents by the Completion Dates enumerated therein, and
- 5. That all Documents Submitted to KCHA will become Public Records, as per RCW 42.56. If you are submitting information, which you think is confidential and / or proprietary to your business; KCHA recommends that you do not submit that information, as KCHA cannot guarantee that type of information will be withheld from a public disclosure request.

Bidding Contractor's Company Name:

\_\_\_\_ Initials: \_\_\_\_\_



# **COMPANY INFORMATION** (please print all information):

Name of Bidder's Company	
Physical Street Address: (Contractor MUST have a Physical Street Address)	
City-State-Zip:	
Mailing Address if different than Physical:	
City-State-Zip:	
Telephone: Name of Person Authorized to Sign Contract: ( <i>if Company is Awarded Contract</i> ) Title of Person Authorized to Sign Contract: ( <i>if Company is Awarded Contract</i> ) Email Address of Person Authorized to Sign Contract: ( <i>if Company is Awarded Contract</i> )	
Website:	
Contractor's License (WA State) Number:	
UBI (Unified Business License) Number:	
Employment Security Account Number:	
State Excise Tax Registration Number:	
Federal Tax I.D. Number:	
Public Works Training (RCW39.04.350):	<ul> <li>Exempt</li> <li>Not Exempt – signed Compliance Statement in Accordance with RCW 9A.72.085 is provided</li> </ul>

 Check Box if your company is a Corporation and name the State Incorporated in below.

 Bidding Contractor's Company Name:

King Cou Housing Authority	NCHA – BURIEN PARK FIRE MONITORING SYSTEM UPGRADE CAPITAL CONSTRUCTION DEPARTMENT
	Check Box if your company is a Partnership and provide Full Name(s) and Address of all parties below.
	Check Box if your company is also known as (aka) and list that name and address below.
<b>NOTE:</b> The per	alty for making false statements in offer is prescribed in 18 U.S.C. 1001.
SUBMITTED O	N: Day of, 20

Signature of Bidder

Print Name and Title

Bidding Contractor's Company Name:\_\_\_\_\_\_

\_\_\_\_\_ Initials: \_\_\_\_\_



# **BIDDER'S EXPERIENCE RECORD – RETURN EACH FORM SINGLE SIDED**

KCHA WILL AWARD CONTRACTS ONLY TO RESPONSIBLE PROSPECTIVE CONTRACTORS WHO HAVE THE ABILITY TO PERFORM SUCCESSFULLY UNDER THE TERMS AND CONDITIONS OF THE PROPOSED CONTRACT. *PRINT ALL INFORMATION*.

ATTACH ADDITIONAL SHEETS AS NECESSARY TO FULLY PROVIDE THE INFORMATION REQUIRED.

NAME OF BIDDER:					
PHYSICAL ADDRESS	S:				
CITY-STATE-ZIP:					
MAILING ADDRESS:					
CITY-STATE-ZIP:					
CONTRACTOR'S LICENSE NUMBER:	(Must be a valid WA State ]	SECUR License)	OYMENT NITY NUMBER:		
BOND REGISTRATION NUMBER:			WORKERS' ACCT. ID:		
L&I PUBLIC WORKS TRAINING:	YES NO				
BIDDER IS A(N):	INDIVIDUAL	]	PARTNERSHIP		
	JOINT VENTURE	INC	ORPORATION	IN STATE O	F
CONTINUOUSLY	Y BEEN IN BUSINESS FROM YEAR		NO. OF REGU	JLAR FULL TII EMPLOYE	
TOTAL NUMBER OF H	PROJECT COMPLETED	O IN THE PAST :	5 YEARS		
NUMBER OF PROJEC	IS COMPLETED	AHEA	D C	DN-TIME	BEHIND
	PERIENCE IN WORK ( RIME CONTRACTOR:		-		S PROJECT
BIDDERS LIST THE FO	OLLOWING INFORMA	TION: <b>PRINT</b> A	LL INFORMAT	TION	
NAME OF BONDING	COMPANY:				
	ADDRESS:				
PHON	E NUMBER:				
CONTAC					
BONDING					



# LIST THE SUPERVISORY PERSONNEL TO BE EMPLOYED BY THE BIDDER AND AVAILABLE FOR, AND INTENDED TO WORK ON THIS PROJECT (PROJECT MANAGER, PRINCIPAL FOREPERSON, SUPERINTENDENTS AND ENGINEERS): **PRINT ALL INFORMATION**

NAME	TITLE	HOW LONG WITH BIDDER

LIST ALL PUBLICLY FUNDED PROJECTS OF SIMILAR NATURE & SIZE COMPLETED BY BIDDER WITHIN THE PAST 5 YEARS. INCLUDE A REFERENCE FOR EACH. IF NECESSARY, ATTACH A SEPARATE SHEET(S), USING THE FORMAT BELOW. **PRINT ALL INFORMATION** 

PROJECT NAME:	
PROJECT NAME:	
OWNER/CONTACT NAME & NUMBER:	
TOTAL CONTRACT AMOUNT:	
PROJECT NAME:	
OWNER/CONTACT NAME & NUMBER:	
OWNER/CONTACT NAME & NUMBER:	
TOTAL CONTRACT AMOUNT:	
YEAR PROJECT COMPLETED:	

# IF ANY OF THE PROJECTS LISTED ABOVE WERE NOT COMPLETED WITHIN THEIR ORIGINALLY SCHEDULED PERIOD, EXPLAIN WHY: **PRINT ALL INFORMATION**

# LIST ALL PROJECTS UNDERTAKEN IN THE LAST 5 YEARS WHICH HAVE RESULTED IN PARTIAL OR FINAL SETTLEMENT OF THE CONTRACT BY ARBITRATION OR LITIGATION IN THE COURTS: **PRINT ALL INFORMATION**

NAME OF CLIENT & PROJECT	CONTRACT AMT.	TOTAL CLAIM ARBITRATED / LITIGATED	AMT. OF SETTLEMENTS OF CLAIM

# HAS BIDDER, OR ANY REPRESENTATIVE OR PARTNER THEREOF, EVER FAILED TO COMPLETE A CONTRACT? **PRINT ALL INFORMATION**

NO YES

IF YES, EXPLAIN

# HAS THE BIDDER EVER HAD ANY PAYMENT / PERFORMANCE BOND CALLED AS A RESULT OF THIS WORK? **PRINT ALL INFORMATION**

NO YES IF YES, COMPLETE THE FOLLOWING:

PROJECT NAME		IAME	CONTRACTING PARTY	BOND AMOUNT	
		EN FOUND GUILTY F <b>ORMATION</b>	OF VIOLATING ANY STATE OR FEDE	RAL EMPLOYMENT	
NO	YES	IF YES, EXPI	LAIN		
			CTION UNDER ANY PROVISION ( CY LAWS? <b>PRINT ALL INFORMATIO</b>		
NO	YES	IF YES, EXPI	AIN		

\_



VEC

NO

# HAS ANY ADVERSE LEGAL JUDGEMENT RELATED TO CONSTRUCTION BEEN RENDERED AGAINST THE BIDDER IN THE LATE 5 YEARS? **PRINT ALL INFORMATION**

IE VEC EVDLAIN

NO	IES	IF IES, EAPLAI	IIN				
HAS BIDL	DER OR AN	Y OF ITS EMPLOYEES	S FILED	ANY (	CLAIMS WITH	I WASHIN	GTON STATE
WORKER'	S COMPENSA	ATION OR OTHER INS	URANCE	COMP	ANY FOR ACC	CIDENTS R	ESULTING IN
FATAL INJ	URY OR DIS	MEMBERMENT IN THE	PAST 5 Y	EARS?	PRINT ALL IN	FORMAT	ION
NO							
NO	YES IF Y	ES, COMPLETE THE FOL	LOWING				
DAT	E	TYPE OF INJU	RY		AGENC	Y RECEIV	ING CLAIM
	<u> </u>						
BIDDER'S	EXPERIENCE	E MODIFICATION RATE	E (EMR):	2019	2020	1	2021

(IF BIDDER IS SELF-INSURED, ATTACH PROOF OF EMR STATED, SHOWING COMPLETE WORKSHEET CALCULATIONS)

**NOTES TO BIDDERS: SAFETY IS A PRIMARY CONCERN ON THIS PROJECT.** KCHA reserves the right to disqualify Bidders where either the current or three (3) year average of the Experience Modification Rate (EMR) EXCEEDS 1.0. KCHA may require additional information from Bidders that have an EMR of more than 1.0.

DESCRIBE ALL VIOLATION CITATIONS ISSUED AGAINST BIDDER IN THE LAST 5 YEARS UNDER OSHA, WISHA OR OTHER APPLICABLE WORKPLACE SAFETY PROGRAMS. **PRINT ALL INFORMATION** 

SUBJECT OF VIOLATION	DATE OF INSPECTION / INCIDENT	OSHA ACTIVITY NO.	CLOSED / PENDING

### **ADDITIONAL INFORMATION:**

BEFORE A BID IS CONSIDERED FOR AWARD, THE BIDDER MAY BE REQUESTED BY KCHA TO SUBMIT A STATEMENT OR OTHER DOCUMENTATION REGARDING ANY OF THE BASIC QUALIFICATIONS LISTED ABOVE. FAILURE BY THE BIDDER TO PROVIDE SUCH ADDITIONAL INFORMATION SHALL RENDER THE BIDDER NON-RESPONSIVE AND NON-RESPONSIBLE, AND INELIGIBLE FOR AWARD.

THE UNDERSIGNED WARRANTS UNDER PENALTY OF PERJURY THAT THE FOREGOING INFORMATION IS COMPLETE, TRUE AND ACCURATE TO THE BEST OF HIS / HER KNOWLEDGE. THE UNDERSIGNED AUTHORIZES THE KING COUNTY HOUSING AUTHORITY TO VERIFY ALL INFORMATION CONTAINED HEREIN. (IF THIS INFORMATION IS NOT COMPLETE AND ACCURATE THE BID MAY BE CONSIDERED NON-RESPONSIVE.)

BIDDER'S	SIGNATURE

BIDDER'S NAME (PLEASE PRINT)

BIDDER'S TITLE (PLEASE PRINT)



# **CONTRACTOR CERTIFICATION – RETURN EACH FORM SINGLE SIDED**

# **PROJECT NAME:** BURIEN PARK FIRE MONITORING SYSTEM UPGRADE

NAN	ME OF COMPANY:			
PHY	SICAL STREET ADDRESS:			
CITY	Y – STATE – ZIP:			
MAI	LING ADDRESS:			
CITY	Y – STATE – ZIP:			
PHO	ONE NUMBER:			
FED	ERAL TAX ID NO.:		WA STATE UBI NO.:	
TYPE	OF BUSINESS: COI	RPORATION	LLC - PARTNERSHIP	SOLE PROPRIETOR
OWN necess	<b>IERS OF THIS COMPANY</b> (ary.)	List All Owners from th	e inception of the Company. Use	an additional sheet of paper if
	NAME OF OWNE	ER(S)	DATE(S) OF O	WNERSHIP (from – to)
<b>UNDI</b> 1. 2.	as supplied by the King Cou I / We have no Us from meeting the various	omplete copy of the B nty Housing Authority contractual obligation requirements contained	id Documents and Drawings ( y. or other disabilities that would ed in the Bid Documents to the	if applicable) for this project
3.		nd will not maintain, i acilities are maintaine	nor permitMy / d, except for separate or sing	
4.	Plan in the past that required	filing reports with the	<b>e Not</b> participated in an Equ Government; and that if all reports due. If not, the rep	I / We have,I
5.			Our correct Taxpayer to be issued toMe /	
6.	(a)I Am / We (b)I / We have	Are Exempt from Bac not been notified by th	We are not subject to B kup Withholding, or the Internal Revenue Service (I sult of a failure to report all in	RS) thatI Am /



(c) the IRS has notified \_\_\_\_\_Me / \_\_\_\_\_Us that \_\_\_\_\_I Am / \_\_\_\_\_We Are no longer subject to Backup Withholding.

(If you ARE subject to Backup Withholding, leave #6 blank and go to #7)

- 7. <u>I</u> / <u>We</u> have been notified by the IRS that <u>I</u> Am / <u>We</u> Are currently subject to Backup Withholding because of under reporting interest or dividends.
   (If you filled out #6 you are *NOT* subject to Backup Withholding, leave #7 blank)
- 8. \_\_\_\_\_\_, who is by title the \_\_\_\_\_\_\_ of our firm/company and has been designated, as the responsible official to ensure required reports are submitted, and record keeping complies with all the applicable regulations.

AUTHORIZED OFFICIAL:

SIGNATURE

NAME (PLEASE PRINT)

TITLE (PLEASE PRINT)

DATE



# NON-COLLUSIVE AFFIDAVIT – RETURN EACH FORM SINGLE SIDED

FOR CONTRACTS AND EQUIPMENT \$50,000 AND ABOVE

STATE OF WASHINGTON ) ) ss COUNTY OF KING )

\_\_\_\_\_, being first duly sworn, deposes and says:

That he / she is a Partner or Officer of the Firm of, etc.

The party making the forgoing proposal or bid, that such proposal or bid is genuine and not collusive or a sham; that said bidder has not colluded, conspired, connived or agreed, directly or indirectly, with any bidder or person, to put in a sham bid or to refrain from bidding, and has not in any manner, directly or indirectly, sought by agreement or collusion, or communication or conference, with any person, to fix the bid price of affiant or of any other bidder, or to fix any overhead, profit or cost element of said bid price, or of that of any other bidder, or to secure any advantage against KING COUNTY HOUSING AUTHORITY or any person interested in the proposed contract; and that all statements in said proposal or bid are true.

# SIGNATURE OF AUTHORIZED OFFICIAL

Bidder, if the Bidder is an Individual

Partner, if the Bidder is a Partnership

Officer, if the Bidder is a Corporation

SUBSCRIBED AND SWORN to before me:

this \_\_\_\_\_ day of \_\_\_\_\_, 20 \_\_\_\_

(Signature)

(Print Name)

My Commission Expires: \_\_\_\_\_, 20\_\_\_\_

Bidding Contractor's Company Name:

\_\_\_\_\_ Initials: \_\_\_\_\_



# EQUAL OPPORTUNITY CLAUSE - RETURN EACH FORM SINGLE SIDED

#### DURING THE PERFORMANCE OF THIS CONTRACT, THE CONTRACTOR AGREES AS FOLLOWS:

- 1. The Contractor will not discriminate against any employee or applicant for employment because of race, color, religion, sex, or national origin, citizenship status, creed, age, marital status, physical or mental disability, sexual orientation, political ideology, or status as a Vietnam era or specially disabled veteran. The Contractor will take affirmative action to ensure that applicants are employed and the employees are treated during employment without regard to the aforementioned conditions. Such action shall include, but not be limited to, the following: Employment, upgrading, demotion, or transfer; recruitment or recruitment advertising; layoff or termination; rates of pay or other forms of compensation; and selection for training, including apprenticeship. The Contractor agrees to post in conspicuous places, available to employees and applicants for employment, notices to be provided by the Contracting Officer setting forth the provisions of this nondiscrimination clause.
- 2. The Contractor will, in all solicitations or advertisements for employees placed by or on behalf of the Contractor, state that all qualified applicants will receive consideration for employment without regard to the aforementioned conditions of paragraph 1 above.
- 3. The Contractor will send to each labor union or representative of workers with which he/she has a collective bargaining agreement or other contract or understanding, a notice advising the labor union or workers' representative of the Contractor's commitments under Section 202 of Executive Order 11246 of September 24, 1965, and shall post copies of the notice in conspicuous places available to employees and applicants for employment.
- 4. The Contractor will comply with all provisions of Executive Order 11246 of September 24, 1965, and of the rules, regulations and relevant orders of the Secretary of Labor.
- 5. The Contractor will furnish all information and reports required by Executive Order 11246 of September 24, 1965, and by the rules, regulations and relevant orders of the Secretary of Labor, or pursuant thereto, and will permit access to his/her books, records and accounts by the Owner and the Secretary of Labor for purposes of investigation to ascertain compliance with such rules, regulations and orders.
- 6. In the event of the Contractor's non-compliance with the non-discrimination clauses of the Contract or with any of such rules, regulations or orders, this Contract may be canceled, terminated or suspended in whole or in part and the Contractor may be declared ineligible for further Government Contracts, in accordance with procedures authorized in Executive Order 11246 of September 24, 1965, and such other sanctions may be imposed and remedies invoked as provided in Executive Order 11246 of September 24, 1965, or by rules, regulation, or order of the Secretary of Labor, or as otherwise provided by law.
- 7. The Contractor will include the provisions of paragraphs (1) through (7) in every subcontract or purchase order unless exempted by rules, regulation, or order of the Secretary of Labor issued pursuant to Section 204 of Executive Order 11246 of September 24, 1965, so that such provisions will be binding upon each subcontractor or vendor. The Contractor will take such action with respect to any subcontract or purchase order as the Owner may direct as a means of enforcing such provisions including sanctions for noncompliance: Provided, however, that in the event the Contractor becomes involved in, or is threatened with, litigation with a subcontractor or vendor as a result of such direction by the Owner, the Contractor may request the United States to enter into such litigation to protect the interests of the United States.

#### **AUTHORIZED OFFICIAL:**

SIGNATURE		NAME (PLEAS	E PRINT)
TITLE (PLEASE PRINT)		DATE	
Bidding Contractor's Company Name:			Initials:
Equal Opportunity Clause Return Form – B.5	Page 1 of 1		KCHA / 10-20-22



# **BID SECURITY – RETURN EACH FORM SINGLE SIDED**

### **BID DEPOSIT:**

The undersigned Principal hereby deposits a Bid Deposit with the King County Housing Authority in the form of a cash deposit, certified or cashier's check, or postal money order in the amount of:

	 	Dollars (\$_	)
BID BOND:	 OR		
The undersigned,	 		( <b>Principal</b> ), and
	 -	<b>ety</b> ), are held and firml	y bound unto the

King County Housing Authority (Owner) in the penal sum of:

Dollars (\$\_\_\_\_ ).

which for the payment of which Principal and Surety bind themselves, their heirs, executors, administrators, successors and assigns, jointly and severally. The liability of surety under this Bid Bond shall be limited to the penal sum of this Bid Bond.

## **CONDITIONS:**

The Bid Deposit or Bid Bond shall be an amount not less than five percent (5%) of the total bid, including any Alternates, Additives, and Owner-Directed Work, if any, including sales tax, if any, and is submitted by Principal to Owner in connection with a Proposal in according to the terms of the Proposal and Bid Documents for:

# **BURIEN PARK FIREMONITORING SYSTEM UPGRADE**

### **NOW THEREFORE:**

- If Principal requests, in writing, to withdraw its Bid, prior to Bid Opening, or a.
- If the Proposal is rejected by Owner, or b.
- Owner in accordance with the terms of the Proposal and furnishes a bond for the faithful с. performance of said Project and for the payment of all persons performing labor or furnishing materials in connection therewith, with Surety or Sureties approved by Owner,

then this Bid Security shall be released; otherwise it shall remain in full force and effect and Principal shall forfeit the Bid Deposit or Surety shall immediately pay and forfeit to Owner the amount of the Bid Bond, as penalty and liquidated damages.

The obligations of Surety and its Bid Bond shall be in no way impaired or affected by any extension of time within which Owner may accept bids; and Surety does hereby waive notice of any such extension.



# KCHA – BURIEN PARK FIRE MONITORING SYSTEM UPGRADE

CAPITAL CONSTRUCTION DEPARTMENT

SIGNED AND DATED THIS	Day of	, 20
		ATTEST to Principal's Signature:
PRINCIPAL (Print Company Name)		
Signature of Authorized Official		Signature
Printed Name		Printed Name
Title (Please Print)		Title (Please Print)
Corporate Seal (if Applicable)		
		ATTEST to Surety's Signature:
SURETY (Print Company Name)		
Signature of Authorized Official		Signature
Printed Name		Printed Name
Title (Please Print)		Title (Please Print)
Corporate Seal (if Applicable)		The above is Attorney in Fact:
		Yes No ( <b>If Yes, attach Power of Attorney</b> )
Local Office of Agent and / or	Surety Company (please )	print):
	Name: –	
	Street Address:	
	City, State, Zip: _	

Surety Companies executing Bonds must appear on the current Authorized Insurance List in the State of Washington.

Bidding Contractor's Company Name:\_\_\_\_\_\_ Initials: \_\_\_\_\_



# DEBARMENT / SUSPENSION COMPLIANCE CERTIFICATION RETURN EACH FORM SINGLE SIDED

# The Bidder certifies to the best of its knowledge and belief, that it and its principals:

- 1. Are not presently debarred, suspended, proposed for debarment, declared ineligible, or voluntarily excluded from covered transactions by any federal department or agency;
- 2. Have not within a three (3) -year period preceding this proposal been convicted of or had a civil judgment rendered against them for commission of fraud or a criminal offense in connection with obtaining, attempting to obtain, or performing a public (federal, state or local) transaction or contract under a public transaction; violation of federal or state antitrust statutes or commission of embezzlement, theft, forgery, bribery, falsification or destruction of records, making false statements, or receiving stolen property;
- 3. Are not presently indicted for or otherwise criminally or civilly charged by a governmental entity (federal, state, or local) with commission of any of the offenses enumerated in paragraph (2) of this certification; and
- 4. Have not within a three-year period preceding this application/proposal had one or more public transactions (federal, state or local) terminated for cause or default.

# **BIDDING COMPANY**

Company Name	
Physical Street Address	
City / State / Zip	
Print Name of Authorized Official	Title
Signature of Authorized Official	Date
SUBSCRIBED AND SWORN to before me:	
this day of, 20	
(Signature)	-
(Print Name)	-
My Commission Expires:, 20	
Bidding Contractor's Company Name:	Initials:
Debarment/Suspension Compliance Page 1 of 1 Return Form – B.7	KCHA / 10-20-22



CAPITAL CONSTRUCTION DEPARTMENT

# SUBCONTRACTOR - FIRST TIER - LISTING - RETURN EACH FORM SINGLE SIDED

NAME OF BIDDING (	COMPANY:							
PHYSICAL STREET A	ADDRESS:							
CITY / STATE / ZIP:								
<ol> <li>Do You Intend</li> <li>(If Yes, you m</li> </ol>	List Approximate Percent (%) of Work Your Company will actually Perform: Do You Intend on using Subcontractor(s) for this Project? Yes No (If Yes, you must show on this form the name and information of All First Tier Subcontractors performing work that will be associated with this Bid.) Attach additional sheets if necessary. This form needs to be							
completed to	the best of the Bidder's ability at list will be submitted prior to Notice	t time of bid. If Bidder is A	Awarded Contract a final					
	SUBCONTRACTOR -	FIRST TIER - LIST						
UBI No.:		-						
Business Name:		Trade:						
Phone:		Years of Experience:						
UBI No.:		-						
Business Name:		Trade:						
Address:		Contact:						
UBI No.:								

The Bidder hereby certifies that the information contained in this Proposed Subcontractor List, including any attached sheets, is accurate, complete, and current:

KCHA / 10-20-22



# SECTION 3 – BUSINESS CERTIFICATION RETURN FORM SINGLE SIDED

# THIS FORM MUST BE SIGNED AND RETURNED

Project Name:	
Company Name:	
Address:	
Contact Name:	Contact Title:
Contact Phone:	_ Contact Email:
Type of Trade or Business:	
Current Number of Regular, Full Time Employees (P	Puget Sound Region):
1. Have over <b>75 percent</b> of the labor hours performed been performed by Section 3 workers?	l for your business over the prior three-month period

- Yes No If "yes" is checked, submit the section 3 Individual Certification form(s) for all the regular, full-time employees (Puget Sound Region).
- 2. Is **51% or more** of your business owned and controlled by low- or very low-income persons (persons who earn 80% or less of the median income level for the past 12 months see attached income guidelines)?

Yes No If "yes" is checked, submit either the section 3 Individual Certification form(s) or the Section 3 Subcontractor Business Work Plan form.

3. Does your business provide economic opportunities for KCHA residents at the site(s) where the work will take place?

Yes No If "yes" is checked, please provide supporting documentation.

4. Does your business provide economic opportunities for residents of other KCHA developments or Section-8 assisted housing managed by KCHA?

Yes No If "yes" is checked, please provide supporting documentation.

5. Does your business provide economic opportunities to Section 3 workers residing within the metropolitan area (Puget Sound Region)?

Yes No If "yes" is checked, please provide supporting documentation.



# I certify, under penalty of perjury, that my company Is Is Not a Section 3 Business.

I further certify that, **if my company is awarded the bid, and needs to hire additional employees for the project**, we will carry out Section 3 hiring, training and subcontracting requirements to the best of our ability.

Signature

Name

Title

Date

Phone Number

Email Address

If you have more specific questions about Section 3 requirements, contact KCHA at section3@kcha.org.

# **SECTION 3 – 2022 INCOME GUIDELINES**

	Income Limit 1 person				
Location	Extremely Low Income		Very Low Income		Low Income
Kitsap County (Bremerton, Silverdale)	\$21,600		\$36,050		\$57,650
King/ Snohomish Counties (Seattle, Bellevue, Everett)	\$27,200		\$45,300		\$66,750
Pierce County (Tacoma)	\$21,350		\$35,550		\$56,850
Skagit County (Sedro-Woolley)	\$18,100		\$30,150		\$48,250
Thurston County (Olympia, Tumwater)	\$21,200		\$35,350		\$56,500



	SECT	RETURN FORM		LAN	
	CLAIMING <u>YES</u> TO QU	RETURN THIS FORM W ESTION <b>3</b> or <b>4</b> on the SEC		FICATION FORM	1
	Project Name:				
	Company Name:				
	Address:				
	Contact Name:		Contact Title:		
	Contact Phone:		Contact Email:		
	SECTION 3 BUSIN	ESS CONCERN	SUBCONTRACTED TASK(S)	SUBCONTRACT AMOUNT	% OF OVERALL CONTRACT
	Subcontractor's Name:				
1.	Subcontractor's Address:				
	Subcontractor's Phone No.:				
	Subcontractor's Name:				
2.	Subcontractor's Address:				
	Subcontractor's Phone No.:				
	Subcontractor's Name:		4		
3.	Subcontractor's Address:				
	Subcontractor's Phone No.:				

Subcontractor's Phone No.:

Subcontractor's Name:

Subcontractor's Address:

4.

TOTAL CONTRACT VALUE: \_\_\_\_\_ TOTAL SUBCONTRACT VALUE: \_\_\_\_\_

# PERCENTAGE OF TOTAL BID:

For a list of Section 3 Certified Businesses, please go to: https://portalapps.hud.gov/Sec3BusReg/BRegistry/SearchBusiness



# SUMMARY OF HARASSMENT AND DISCRIMINATION RETURN EACH FORM SINGLE SIDED

KCHA prohibits harassment and discrimination based on race, color, national origin, citizenship status, creed, religion, sex, age, marital or veteran's status, physical or mental disability, sexual orientation, political ideology, or any other basis protected by law ("protected status"). This policy applies to KCHA's employees, vendors, contractors, visitors and others who conduct business with KCHA. The following are examples of prohibited conduct. This list is not exclusive; employees should see KCHA's Personnel Policies and Procedures for more details and vendors/contractors should contact the Human Resources Department for more details:

- Unwelcome conduct based on protected status when sufficiently severe or pervasive to create a hostile work environment; or a supervisor's improper conduct results in a tangible change in an employee's status or benefits (demotion, termination, etc.).
- Unwelcome sexual advances, requests for sexual favors and other verbal or physical conduct of a sexual nature when (1) submission to such conduct is made an implicit or explicit condition of employment; (2) submission to or rejection of such conduct affects employment opportunities or decisions; or (3) such conduct interferes with an employee's work or creates an intimidating, hostile or offensive work environment.
- Sexually suggestive or racially derogatory words, pictures, videos, cartoons, emails, etc.
- Leering, staring in a sexually suggestive manner or making offensive remarks about looks, clothing, or body.
- Touching in a way that may make an individual feel uncomfortable, such as patting, pinching or intentional brushing against another's body.
- Gestures, pictures or drawings which would offend a particular racial or ethnic group or other protected class.
- Comments about an individual's skin color, accent, or other racial/ethnic characteristics.
- Disparaging remarks or stereotypes about an individual's gender, race, birthplace, ethnicity or ancestry.
- Negative comments about an individual's religious beliefs (or lack of religious beliefs).
- Negative comments regarding an individual's age if age 40 and over.
- Derogatory or intimidating references to an employee's mental or physical impairment.

Anyone who has been harassed and/or discriminated against is expected to promptly report the alleged incident(s) to the Supervisor, Department Director, Director of Human Resources, Deputy Executive Director/Chief Administrative Officer or the Executive Director. KCHA will protect the confidentiality of such complaints to the extent possible. Complaints will be promptly, thoroughly and impartially investigated and KCHA will take immediate and appropriate corrective action when it determines that harassment has occurred. Individuals who make complaints or provide information related to complaints will be protected from retaliation.

# The Bidder hereby certifies that the information contained above is understood and agreed upon.

Bidder's Company Name:			
Print Name of Authorized Official		Title	
Signature		Date	
Bidding Contractor's Company Name:			Initials:
Harassment and Discrimination Page 1 Return Form – B.10	of 1		KCHA / 10-20-22



# WMBE SURVEY - RETURN EACH FORM SINGLE SIDED

## PLEASE COMPLETE THIS SURVEY AND RETURN WITH YOUR BID / PROPOSAL DOCUMENTS. NOT SUBMITTING THIS SURVEY WILL NOT DISQUALIFY YOUR BID/PROPOSAL. THIS IS FOR INFORMATIONAL PURPOSES ONLY.

Bidding Company Name:						
Address:						
City / State / Zip:						
Type of Business:		_Incorporated – Federal ID	)#:			
		_Sole Proprietorship – SS#	:			
		_Other – Describe:				
WMBE:		_YesN	lo			
Describe:		Disadvantage Owned (Disabled – DBE)				
		Women Owned (WBE)				
		_ Minority Owned (MBE or	r MWBE) (C	heck Applicable)		
	1.	White American	4.	Hispanic American		
	2.	Black American	5.	Asian – Pacific American		
	3.	Native American	6.	Hasidic Jew		
Registered WMBE:	Yes	No		_ Registration in Progress		
Authorized Signer		Print Name and Title		Date		
FOR KCHA USE ONLY: IF	THIS COMP.	ANY HAS BEEN AWARDED T	THE CONTRA	CT, FORWARD THIS FORM		
TO: Tim Baker – KCHA Senior Management Analyst Phone: 206-574-1111 Email: timb@kcha.org						

Bidding Contractor's Company Name: Initials:



# **CONTRACTOR'S SUPPLIED SCHEDULE – RETURN EACH FORM SINGLE SIDED**

- A. Gantt-Chart Schedule: Submit to the Owner a comprehensive, fully developed, horizontal Gantt-chart-type, Contractor's Final Master Project Schedule within fourteen (14) days of date after Letter of Award. Base schedule on the Preliminary Master Project Schedule and whatever updating and feedback was received since the start of Project. The Gantt-Chart Final Master Project Schedule can be either in MS Project or equivalent format.
- B. Preparation: Indicate each significant construction activity separately. Identify first workday of each week with a continuous vertical line.
  - 1. For construction activities that require three (3) months or longer to complete, indicate an estimated completion percentage in ten (10%) percent increments within time bar.
- C. Contractor's Final Master Project Schedule Updating: At two (2) week intervals, update schedule to reflect actual construction progress and activities. Issue schedule three (3) days before each regularly scheduled progress meeting.
  - 1. Revise schedule immediately after each meeting or other activity where revisions have been recognized or made. Issue updated schedule concurrently with the report of each such meeting.
  - 2. Include a report with updated schedule that indicates every change, including, but not limited to, changes in logic, durations, actual starts and finishes, and activity durations.
  - 3. As the Work progresses, indicate Actual Completion percentage for each activity.

# CONTRACTOR TO INSERT PRELIMINARY MASTER PROJECT SCHEDULE HERE MUST BE IN MICROSOFT PROJECT, PRIMAVERA or SIMILAR

Bidding Contractor's Company Name:

Initials:



# **BB - SECTION**

# NO PARTICIPATION for Bid Package

**BB.1** No Participation Form



# NO PARTICIPATION RESPONSE FORM

#### IF YOU CHOOSE NOT TO BID ON THIS PROJECT RETURN ONLY THIS FORM PRIOR TO THE BID DUE DATE. (NOT RETURNING THIS DOCUMENT COULD RESULT IN YOUR NAME BEING REMOVED FROM FURTHER KCHA SOLICITATIONS.)

BID DUE DATE:	March 29, 2023		
PROJECT NAME:	Burien Park Fire Monitoring System Upgrade		
RETURN FORM TO:	donaldh@kcha.org		
	o mail in the No Participation Response Form, but this form must KCHA does not recommend mailing in this form due to possible ise with the mail delivery.		
If using the mail please return the form to:	KING COUNTY HOUSING AUTHORITY ATTN: Don Hatfield, Project Manager 700 Andover Park West, Suite C Tukwila, WA 98188		
1. My Company is NOT BIDDING on this	Contract because: (check all response(s) that apply:		
Does not perform the requested type of work			
Has other work which would interfere with the proposed work schedule			
Job is too big			
Job is too small			
Can't meet the bonding and/or insurance requirements			
The documents were not received in time to prepare a bid			
The specifications were not clear.	Please describe:		
Other:			

2. I would have Bid on this Contract if:

COMPANY NAME:		
ADDRESS:		
CITY-STATE-ZIP		
SIGNATURE:		 
	PRINCIPAL OR OFFICER	DATE



## **C - SECTION**

# **CONTRACT DOCUMENTS for Bid Package**

- C.1 Construction Contract and General Conditions Sample Template
- C.2 Performance and Payment Bond with Directions (for projects \$35,000 & over)
- C.3 Certificate as to Corporate Principal (If Performance & Payment Bonds are required)
- C.4 Instructions to Bidders for Insurance Requirements
- C.5 Site Specific Safety Plan List of Plan Requirements
- C.6 Subcontractor Verification
- C.7 Certification of Payments to Influence Federal Transactions (for all subcontracts \$100,000 & over)
- C.8 Disclosure of Lobbying Activities (for all subcontracts \$100,000 & over)
- C.9 Certification of Compliance with Washington State Wage Payment Statutes
- C.10 Vendor Set Up Form
- C.11 Final Affidavits of Amounts Paid Contractors
- C.12 Section 3 Individual Certification Form and FAQ's
- C.13 Section 3 Labor Hours Benchmark Status Report Sample Template

If selected, the documents that are numbered 2 through 9 will need to be submitted prior to the "Notice of Award" along with a copy of the completed Statement of Intent to Pay Prevailing Wages that you have filed with the Washington State Department of Labor and Industries.



**CONSTRUCTION CONTRACT / GENERAL CONDITION SAMPLES** 

# PLEASE SEE ATTACHED AIA DOCUMENTS

# DRAFT AIA Document A101<sup>™</sup> - 2017

### Standard Form of Agreement Between Owner and Contractor

where the basis of payment is a Stipulated Sum

**AGREEMENT** made as of the «» day of «» in the year «» (*In words, indicate day, month and year.*)

#### CONTRACT NUMBER: «»

**BETWEEN** the Owner: (*Name, legal status, address and other information*)

KING COUNTY HOUSING AUTHORITY 600 Andover Park West Tukwila, Washington 98188

and the Contractor: (*Name, legal status, address and other information*)

NAME OF CONTRACTOR Street Address City, State Zip

for the following Project: (*Name, location and detailed description*)

### NAME OF SITE

Street Address City, State Zip **PROJECT NAME:** 

City, State Zip

The Architect and/or The Engineer: (*Name, legal status, address and other information*)

#### NAME OF ARCHITECT OR ENGINEER Street Address

The Owner and Contractor agree as follows.

In consideration of the mutual covenants and agreements herein contained, the Contractor agrees to furnish all labor, material, tools, equipment, and other items necessary to perform and complete all work described in the contract documents. This agreement includes Owner Directed Work Items. The Owner Directed Work Items may or may not be completed under this agreement. If the Owner elects to exclude any or all Owner Directed Work Items, an adjustment shall be made to this Agreement.

#### ADDITIONS AND DELETIONS:

The author of this document has added information needed for its completion. The author may also have revised the text of the original AIA standard form. An Additions and Deletions Report that notes added information as well as revisions to the standard form text is available from the author and should be reviewed.

This document has important legal consequences. Consultation with an attorney is encouraged with respect to its completion or modification.

AIA Document A201<sup>TM</sup>-2017, General Conditions of the Contract for Construction, is adopted in this document by reference. Do not use with other general conditions unless this document is modified.



# $\begin{array}{l} \mbox{{426/612.052/02533546-2}} \\ \mbox{ELECTRONIC COPYING of any portion of this AIA}^{\circ} \end{array}$

Document to another electronic file is prohibited and constitutes a violation of copyright laws as set

#### TABLE OF ARTICLES

- 1 THE CONTRACT DOCUMENTS
- THE WORK OF THIS CONTRACT 2
- 3 DATE OF COMMENCEMENT AND SUBSTANTIAL COMPLETION
- 4 CONTRACT SUM
- PAYMENTS 5
- DISPUTE RESOLUTION 6
- 7 **TERMINATION OR SUSPENSION**
- 8 **MISCELLANEOUS PROVISIONS**
- 9 ENUMERATION OF CONTRACT DOCUMENTS

#### ARTICLE 1 THE CONTRACT DOCUMENTS

The Contract Documents consist of this Agreement, Conditions of the Contract (General, Supplementary, and other Conditions), Drawings, Specifications, Addenda issued prior to execution of this Agreement, other documents listed in this Agreement, and Modifications issued after execution of this Agreement, all of which form the Contract, and are as fully a part of the Contract as if attached to this Agreement or repeated herein. The Contract represents the entire and integrated agreement between the parties hereto and supersedes prior negotiations, representations, or agreements, either written or oral. An enumeration of the Contract Documents, other than a Modification, appears in Article 9.

#### ARTICLE 2 THE WORK OF THIS CONTRACT

The Contractor shall fully execute the Work described in the Contract Documents, except as specifically indicated in the Contract Documents to be the responsibility of others. The Contractor shall comply with the Detailed Summary of the Scope of Work per Exhibit A.

#### ARTICLE 3 DATE OF COMMENCEMENT AND SUBSTANTIAL COMPLETION

§ 3.1 The date of commencement of the Work shall be: (Check one of the following boxes.)

- [ « » ] The date of this Agreement.
- [**X**] A date set forth in a notice to proceed issued by the Owner.
- [« »] Established as follows: (Insert a date or a means to determine the date of commencement of the Work.)
  - « »

§ 3.2 The Contract Time shall be measured from the date of commencement of the Work, as indicated in the Notice to Proceed.

#### § 3.3 Substantial Completion

§ 3.3.1 Subject to adjustments of the Contract Time as provided in the Contract Documents, the Contractor shall achieve Substantial Completion of the entire Work no later than the date stipulated in the Notice to Proceed.

Portion of Work	Dates
Contract – Start Date	Month, Day, Year
Construction Period	Month, Day, Year to Month, Day, Year
Substantial Completion Date	Month, Day, Year
Physical Completion Date	Month, Day, Year (Liquidated Damages Start)
<b>Contract – Final Completion Date</b>	Month, Day, Year

§ 3.3.3 If the Contractor fails to achieve Substantial Completion as provided in this Section 3.3, liquidated damages, if any, shall be assessed as set forth in Section 4.5.

#### CONTRACT SUM ARTICLE 4

§ 4.1 The Owner shall pay the Contractor the Contract Sum in current funds for the Contractor's performance of the Contract. The Contract Sum shall be «» (\$ «»), subject to additions and deductions as provided in the Contract Documents.

#### § 4.2 Alternates

§ 4.2.1 Alternates, if any, included in the Contract Sum:

**Alternate Number and Description** 

§ 4.2.2 Subject to the conditions noted below, the following alternates may be accepted by the Owner following execution of this Agreement. Upon acceptance, the Owner shall issue a Modification to this Agreement. (Insert below each alternate and the conditions that must be met for the Owner to accept the alternate.)

ltem	Price	Conditions for Acceptance
NA		
Illowances, if any, included in the Contract Sum:		

Price

§ 4.3 A (Identify each allowance.)

Allowance Description	Price
Owner's Contingency	

#### § 4.4 Unit prices, if any:

(Identify the item and state the unit price and quantity limitations, if any, to which the unit price will be applicable.) Unit prices will be used for unforeseen conditions where small quantities are needed. An unforeseen condition requiring large quantities resulting in a substantial change in the scope of work will not be considered applicable for unit pricing. Large deviations in the Scope of Work will be evaluated and addressed through a change order process as stipulated in the Contract Documents.

	Unit Item Description	Price per Unit (\$0.00)
<b>F</b> T :	i data di dama ana if annu	

## § 4.5 Liquidated damages, if any:

#### (Insert terms and conditions for liquidated damages, if any.)

Timely performance and completion of the Work is essential to the Owner and Time limits stated in the Agreement are of the essence. Owner will incur serious and substantial damages if Substantial Completion of the Work or Contract Completion of the entire project does not occur in the time limits defined in the Agreement. Liquidated Damages will not be assessed as a penalty, but as Liquidated Damages for breach of contract. The amount is fixed and agreed upon by the Contractor and Owner due to the extreme difficulty and impracticability of fixing and ascertaining the actual damages the Owner would sustain. This amount is construed as an actual amount of damages to the Owner and may be retained by the Owner and deducted from any payment to the Contractor for obligations in the Agreement. If different and separate completion dates are stated in the Agreement for separate parts or stages of the Work, the amount of Liquidated Damages shall apply and may be assessed on those parts or those stages of the Work which are delayed. The Owner therefore may impose and assess Liquidated Damages in the following amount per calendar day:

 $\{426/612.052/02533546-2\}$ 

AIA Document A101<sup>™</sup> - 2017. Copyright © 1915, 1918, 1925, 1937, 1951, 1958, 1961, 1963, 1967, 1974, 1977, 1987, 1991, 1997, 2007 and 2017 by The American Institute of Architects. All rights reserved. WARNING: This AIA® Document is protected by U.S. Copyright Law and International Treaties. Unauthorized reproduction or distribution of this AIA® Document, or any portion of it, may result in severe civil and criminal penalties, and will be prosecuted to the maximum extent possible under the law. This draft was produced by AIA software at 18:16:12 on 06/29/2018 under Order No.5266129296 which expires on 06/07/2019, and is not for resale. (2034653549)User Notes:

«»	«»
<b>\</b> //	~//

#### § 4.6 Other:

(Insert provisions for bonus or other incentives, if any, that might result in a change to the Contract Sum.)

#### NA

## ARTICLE 5 PAYMENTS

## § 5.1 Progress Payments

§ 5.1.1 Based upon Applications for Payment submitted to the Owner by the Contractor, the Owner shall make progress payments on account of the Contract Sum to the Contractor as provided below and elsewhere in the Contract Documents.

§ 5.1.2 The period covered by each Application for Payment shall be one calendar month ending on the last day of the month, or as follows:

NA

§ 5.1.3 Provided that an Application for Payment is received by the Owner not later than the 25th day of a month, the Owner shall make payment of the amount certified to the Contractor not later than the 25th day of the following month.

(Federal, state or local laws may require payment within a certain period of time.)

§ 5.1.3.1 Applications for Payment may be delayed by Owner should any criteria listed in A201<sup>TM</sup>-2017 General Conditions Section 9.5.1 be evident or if the As-Built Documents have not been updated per Division 01 10 10 Scope of Work Section 2.0.B.6.

**§ 5.1.4** Each Application for Payment shall be based on the most recent schedule of values submitted by the Contractor in accordance with the Contract Documents. The schedule of values shall allocate the entire Contract Sum among the various portions of the Work. The schedule of values shall be prepared in such form, and supported by such data to substantiate its accuracy. This schedule, unless objected to by the Owner, shall be used as a basis for reviewing the Contractor's Applications for Payment.

**§ 5.1.5** Applications for Payment shall show the percentage of completion of each portion of the Work as of the end of the period covered by the Application for Payment.

§ 5.1.6 In accordance with AIA Document A201<sup>TM</sup>–2017, General Conditions of the Contract for Construction, and subject to other provisions of the Contract Documents, the amount of each progress payment shall be computed as follows:

§ 5.1.6.1 The amount of each progress payment shall first include:

- .1 That portion of the Contract Sum properly allocable to completed Work;
  - .2 That portion of the Contract Sum properly allocable to materials and equipment delivered and suitably stored at the site for subsequent incorporation in the completed construction, or, if approved in advance by the Owner, suitably stored off the site at a location agreed upon in writing.; and

§ 5.1.6.2 The amount of each progress payment shall then be reduced by:

- .1 The aggregate of any amounts previously paid by the Owner;
- **.2** The amount, if any, for Work that remains uncorrected and for which the Owner has previously withheld an Application for Payment as provided in Article 9 of AIA Document A201–2017;
- **.3** Any amount for which the Contractor does not intend to pay a Subcontractor or material supplier, unless the Work has been performed by others the Contractor intends to pay;
- .4 For Work performed or defects discovered since the last payment application, any amount for which the Owner may withhold payment, or nullify an Application of Payment in whole or in part, as provided in Article 9 of AIA Document A201–2017; and
- .5 Retainage withheld pursuant to Section 5.1.7.

§ 5.1.6.3 The General Contractor Certification upon the Application for Payment form, per Exhibit B will accompany each Application for Payment. By submitting an Application for Payment, the Contractor certifies, agrees and warrants to the Owner as follows:

.1 The Contractor has made full payment to all laborers, subcontractors and suppliers of material and equipment whose charges were included in any prior Application for Payment, subject only to (a) retainage at the contract rate, and (b) the matters set forth below or on an attachment hereto.

.2 The Contractor knows of no one making a claim for payment other than those included in the current Application for Payment, who will be paid when the current Application for Payment is paid by the Owner, except as noted below or on an attachment hereto.

.3 In consideration of payments made by the Owner, the Contractor hereby waives and releases any and all claims and demands against Owner and the Project for all periods up to and including the period covered by this Application for Payment, subject only to (a) receipt of payment of the current Application, (b) applicable retainage, and (c) the matters set forth below or on an attachment hereto.

#### § 5.1.7 Retainage

**§ 5.1.7.1** For each progress payment made prior to Substantial Completion of the Work, the Owner may withhold the following amount, as retainage, from the payment otherwise due:

(Insert a percentage or amount to be withheld as retainage from each Application for Payment. The amount of retainage may be limited by governing law.)

«Five Percent » « 5% »

§ 5.1.7.1.1 The following items are not subject to retainage: (Insert any items not subject to the withholding of retainage, such as general conditions, insurance, etc.)

« NA »

§ 5.1.7.2 Reduction or limitation of retainage, if any, shall be as follows:

(If the retainage established in Section 5.1.7.1 is to be modified prior to Substantial Completion of the entire Work, including modifications for Substantial Completion of portions of the Work as provided in Section 3.3.2, insert provisions for such modifications.)

#### $\ll NA \gg$

**§ 5.1.7.3** Retainage shall be held at the rate stated in § 5.1.7.1 for the duration of the project. There shall be no reduction or limitation of retainage. There shall also be no early release of retainage by the Owner to the Contractor. The Owner must obtain all releases in relation to Contractor Compliance from the Washington State Department of Revenue, the Washington State Department of Labor and Industries, and the Washington State Department of Employment Security prior to any release of retention by the Owner to the Contractor.

**§ 5.1.8** If final completion of the Work is materially delayed through no fault of the Contractor, the Owner shall pay the Contractor any additional amounts in accordance with Article 9 of AIA Document A201–2017.

§ 5.1.9 Except with the Owner's prior approval, the Contractor shall not make advance payments to suppliers for materials or equipment which have not been delivered and stored at the site.

#### § 5.2 Final Payment

§ 5.2.1 Final payment, constituting the entire unpaid balance of the Contract Sum, shall be made by the Owner to the Contractor when

- .1 the Contractor has fully performed the Contract except for the Contractor's responsibility to correct Work as provided in Article 12 of AIA Document A201–2017, and to satisfy other requirements, if any, which extend beyond final payment; and
- .2 a final Application for Payment has been approved by the Owner;
- .3 verification of final Affidavits of Wages Paid (L&I) is provided by the Contractor to the Owner;
- .4 final Review and Approval of all Certified Payroll Documents for all Prevailing Wages.

**§ 5.2.2** The Owner's final payment to the Contractor shall be made no later than 30 days after the Owner's approval of the Final Application for Payment,

#### ARTICLE 6 DISPUTE RESOLUTION

**§ 6.1** Any claim between the Owner and Contractor shall be resolved in accordance with the provisions set forth in Article 15 of AIA Document A201–2017.

#### ARTICLE 7 TERMINATION OR SUSPENSION

**§ 7.1** The Contract may be terminated by the Owner or the Contractor as provided in Article 14 of AIA Document A201–2017.

§ 7.2 The Work may be suspended by the Owner as provided in Article 14 of AIA Document A201–2017.

#### ARTICLE 8 MISCELLANEOUS PROVISIONS

§ 8.1 Where reference is made in this Agreement to a provision of AIA Document A201–2017 or another Contract Document, the reference refers to that provision as amended or supplemented by other provisions of the Contract Documents.

**§ 8.2** The Owner's representative: (*Name, address, email address, and other information*)

#### Nikki Parrott, Director of Capital Construction & Weatherization

«», Project Manager «», Construction Coordinator «», Project Engineer

#### **§ 8.3** The Contractor's representative:

(Name, address, email address, and other information)

#### «», President

§ 8.4 Neither the Owner's nor the Contractor's representative shall be changed without ten days' prior notice to the other party.

#### § 8.5 Insurance and Bonds

**§ 8.5.1** The Contractor shall purchase and maintain insurance as set forth in AIA Document A101<sup>TM</sup>-2017, Standard Form of Agreement Between Owner and Contractor where the basis of payment is a Stipulated Sum.

Limit of liability or

#### Type of insurance or bond

		bond amount (\$0.00)
Certificate of Liability Insurance Requirements:	Limit	(Exhibit – C)
	Coverage	(Exhibit – C)
Builders Risk Insurance:	Completed Value of Project	(Exhibit – C)
Performance and Payment Bond:	Gross Contract Amount	100%

#### § 8.6 Other provisions:

#### § 8.6.1 Section 3: Instruction, Requirements and Income Guidelines

**§ 8.6.1.1** The Contractor shall comply with all requirements of the Section 3 Program for Economic Opportunities providing to the greatest extent possible, job training, employment and contract opportunities for low and very low income residents including persons who are recipients of HUD assistance for housing, with preference for both targeted workers living in the service area or neighborhood of the Development and Youthbuild participants, as defined at 24 CFR Part 75 per **Exhibit D.1-D.3** and as designated in AIA A201-2017, Section 18 of the General Conditions.

#### § 8.6.2 Davis-Bacon / HUD Non-Routine Maintenance / State Prevailing Wage Certified Payroll

- § 8.6.2.1 The Contractor shall comply with requirements and regulations of the Davis-Bacon Act per E.0 & E.1.
  - .1 Payment of Wages to Workers shall be weekly.

{426/612.052/02533546-2} Int Document A101<sup>™</sup> - 2017. Copyright © 1915, 1918, 1925, 1937, 1951, 1958, 1961, 1963, 1967, 1974, 1977, 1987, 1991, 1997, 2007 and 2017 by The American Institute of Architects. All rights reserved. WARNING: This AIA<sup>®</sup> Document is protected by U.S. Copyright Law and International Treaties. Unauthorized reproduction or distribution of this AIA<sup>®</sup> Document, or any portion of it, may result in severe civil and criminal penalties, and will be prosecuted to the maximum extent possible under the law. This draft was produced by AIA software at 18:16:12 on 06/29/2018 under Order No.5266129296 which expires on 06/07/2019, and is not for resale. User Notes: (2034653549)

- .2 Certified Payroll Reports recording wages paid to each worker will be submitted to the Owner weekly.
- .3 Failure to submit weekly Certified Payroll Reports or errors in payroll reports for the Contractor and any and all Subcontractors, and any Lower Tier Subcontractors will be cause for the Owner to suspend or delay Contract Progress Payments.
- .4 The Owner shall withhold progress payments until all issues regarding full compliance with the submission of Certified Payroll Reports are resolved to the complete and full satisfaction of the Owner.
- .5 The Contractor is required and shall perform a complete review of all Certified Payroll Reports including those of the Contractor, and all Subcontractors and any and all Lower Tier Subcontractors prior to the submission of the reports by the Contractor to the Owner.
- .6 The Wage Decision for this project is: (Check one of the following boxes.) [«»] Davis-Bacon Construction Type «» Decision No. «» Modification No. «», Date «»

[«»] HUD Non-Routine Maintenance Date «»

[«»] WA State Prevailing Effective Date «» County «»

#### § 8.6.3 Prevailing Wage Exemption

- § 8.6.3.1 For all contracts with a Bid Date of May 15, 2011 or later:
  - .1 When a Contractor claims an exemption from State Prevailing Wage Requirements on HUD Projects, the Contractor and all Subcontractors and all tiers must file an Intent and Affidavit with the Washington State Department of Labor and Industries for that project.
  - .2 The Statement of Intent must also include an Exemption Claim stating that the project is exempt from the payment of State Prevailing Wage Rates based on the Housing Act of 1937 and 24CFR 965.101 and further stating that all workers will be paid in accordance with the requirements of the Davis-Bacon Wage Requirements, per Exhibit E.2.
  - .3 Pursuant to RCW 39.12.040, the Owner will not make any payments to a Contractor who has not submitted an Intent Form that has been approved by the Washington State Department of Labor and Industries Industrial Statistician, or release funds retained until the Contractor and all subcontractors have submitted Affidavit forms that have been certified by the Industrial Statistician.

#### ARTICLE 9 ENUMERATION OF CONTRACT DOCUMENTS

§ 9.1 This Agreement is comprised of the following documents:

- .1 AIA Document A101<sup>TM</sup>–2017, Standard Form of Agreement Between Owner and Contractor
- .2 AIA Document A201<sup>TM</sup>–2017, General Conditions of the Contract for Construction


.3	Drawings Number	Title	Date
	Refer to Exhibit F	Drawings Table of Contents	
.4	Specifications		
	Section	Title	Date Pages
	Refer to <b>Exhibit G</b>	Specifications Table of Contents	
.5	Addenda, if any:		
	Number	Date	Pages

Portions of Addenda relating to bidding or proposal requirements are not part of the Contract Documents unless the bidding or proposal requirements are also enumerated in this Article 9.



.6 Other documents, if any, listed below:

(List here any additional documents that are intended to form part of the Contract Documents. AIA Document A201<sup>TM</sup>\_2017 provides that the advertisement or invitation to bid, Instructions to Bidders, sample forms, the Contractor's bid or proposal, portions of Addenda relating to bidding or proposal requirements, and other information furnished by the Owner in anticipation of receiving bids or proposals, are not part of the Contract Documents unless enumerated in this Agreement. Any such documents should be listed here only if intended to be part of the Contract Documents.) Bid Documents



This Agreement entered into as of the day and year first written above.

#### KING COUNTY HOUSING AUTHORITY

#### XXX CONSTRUCTION COMPANY

OWNER (Signa	ature)	CONTRACTOR (Signature)	
Name (Print)		Name (Print)	
Title (Print)		Title (Print)	
		Contractor's License No.: «»	
EXHIBIT OVER	RVIEW:		
DESCRIPTION		CROSS REFERENCE	
Exhibit – A Exhibit – B Exhibit – C Exhibit – D.1 Exhibit – D.2 Exhibit – D.3 Exhibit – E.0 Exhibit – E.1 Exhibit – E.2 Exhibit – F Exhibit – G Exhibit – H Exhibit – I Exhibit – J	Detailed Summary of Scope of Work Application for Payment Insurance Requirements Section 3 Documents Section 3 Documents Certified Payroll Certified Payroll Prevailing Wage Exemption Drawings Specifications Contractor's Bid Documents Contractor's Company COVID-19 Prote Contractor's Site Specific COVID-19 Sa		Article 2 5.1.6.3 8.5.1 8.5.1 8.6.1 8.6.1 8.6.2 8.6.2 8.6.2 8.6.3.1 9.1.3 9.1.4 9.1.6.1 9.1.6.2 9.1.6.3

# DRAFT AIA Document A201<sup>™</sup> - 2017

## General Conditions of the Contract for Construction

#### CONTRACT NUMBER:

## for the following PROJECT:

(Name and location or address)

### NAME OF SITE

Street Address City, State Zip **PROJECT NAME:** 

# **THE OWNER:** (*Name, legal status and address*)

#### **KING COUNTY HOUSING AUTHORITY** 600 Andover Park West Tukwila, Washington 98188

THE CONTRACTOR: (Name, legal status and address)

#### **CONTRACTOR'S NAME** Address City, State Zip

# **THE ARCHITECT and/or THE ENGINEER:** (*Name, legal status and address*)

#### ARCHITECT/ENGINEER NAME Address City, State Zip

#### ADDITIONS AND DELETIONS: The author of this document

has added information needed for its completion. The author may also have revised the text of the original AIA standard form. An Additions and Deletions Report that notes added information as well as revisions to the standard form text is available from the author and should be reviewed.

This document has important legal consequences. Consultation with an attorney is encouraged with respect to its completion or modification.

For guidance in modifying this document to include supplementary conditions, see AIA Document A503™, Guide for Supplementary Conditions.





#### {426/612.052/02533547-2} ELECTRONIC COPYING of any portion of this AIA®

any portion of this ALA® Document to another electronic file is prohibited and constitutes a violation of copyright laws as set

#### TABLE OF ARTICLES

- **GENERAL PROVISIONS** 1
- 2 OWNER
- 3 CONTRACTOR
- 4 ARCHITECT
- 5 **SUBCONTRACTORS**
- CONSTRUCTION BY OWNER OR BY SEPARATE CONTRACTORS 6
- 7 CHANGES IN THE WORK
- 8 TIME
- 9 **PAYMENTS AND COMPLETION**
- 10 PROTECTION OF PERSONS AND PROPERTY
- 11 **INSURANCE AND BONDS**
- UNCOVERING AND CORRECTION OF WORK 12
- **MISCELLANEOUS PROVISIONS** 13
- **TERMINATION OR SUSPENSION OF THE CONTRACT** 14
- 15 **CLAIMS AND DISPUTES**
- 16 FEDERAL PROVISIONS
- 17 AUDITS AND INSPECTIONS
- 18 **SECTION 3**





#### INDEX (Topics and numbers in bold are Section headings.) Acceptance of Nonconforming Work 9.6.6, 9.9.3, 12.3 Acceptance of Work 9.6.6, 9.8.2, 9.9.3, 9.10.1, 9.10.3, 12.3 Access to Work 3.16, 6.2.1, 12.1 Accident Prevention 10 Acts and Omissions 3.2, 3.3.2, 3.12.8, 3.18, 4.2.3, 8.3.1, 9.5.1, 10.2.5, 10.2.8, 13.3.2, 14.1, 15.1.2, 15.2 Addenda 1.1.1 Additional Costs, Claims for 3.7.4, 3.7.5, 10.3.2, 15.1.5 **Additional Inspections and Testing** 9.4.2, 9.8.3, 12.2.1, 13.4 Additional Time, Claims for 3.2.4, 3.7.4, 3.7.5, 3.10.2, 8.3.2, 15.1.6 **Administration of the Contract** 3.1.3, 4.2, 9.4, 9.5 Advertisement or Invitation to Bid 1.1.1 Aesthetic Effect 4.2.13 Allowances 3.8 **Applications for Payment** 4.2.5, 7.3.9, 9.2, **9.3**, 9.4, 9.5.1, 9.5.4, 9.6.3, 9.7, 9.10 Approvals 2.1.1, 2.3.1, 2.5, 3.1.3, 3.10.2, 3.12.8, 3.12.9, 3.12.10.1, 4.2.7, 9.3.2, 13.4.1 Arbitration 8.3.1, 15.3.2, 15.4 ARCHITECT Architect, Definition of 4.1.1 Architect, Extent of Authority 2.5, 3.12.7, 4.1.2, 4.2, 5.2, 6.3, 7.1.2, 7.3.4, 7.4, 9.2, 9.3.1, 9.4, 9.5, 9.6.3, 9.8, 9.10.1, 9.10.3, 12.1, 12.2.1, 13.4.1, 13.4.2, 14.2.2, 14.2.4, 15.1.4, 15.2.1 Architect, Limitations of Authority and Responsibility 2.1.1, 3.12.4, 3.12.8, 3.12.10, 4.1.2, 4.2.1, 4.2.2, 4.2.3, 4.2.6, 4.2.7, 4.2.10, 4.2.12, 4.2.13, 5.2.1, 7.4, 9.4.2, 9.5.4, 9.6.4, 15.1.4, 15.2 Architect's Additional Services and Expenses 2.5, 12.2.1, 13.4.2, 13.4.3, 14.2.4 Architect's Administration of the Contract 3.1.3, 3.7.4, 15.2, 9.4.1, 9.5 Architect's Approvals 2.5, 3.1.3, 3.5, 3.10.2, 4.2.7

Architect's Authority to Reject Work 3.5, 4.2.6, 12.1.2, 12.2.1 Architect's Copyright 1.1.7, 1.5 Architect's Decisions 3.7.4, 4.2.6, 4.2.7, 4.2.11, 4.2.12, 4.2.13, 4.2.14, 6.3, 7.3.4, 7.3.9, 8.1.3, 8.3.1, 9.2, 9.4.1, 9.5, 9.8.4, 9.9.1, 13.4.2, 15.2 Architect's Inspections 3.7.4, 4.2.2, 4.2.9, 9.4.2, 9.8.3, 9.9.2, 9.10.1, 13.4 Architect's Instructions 3.2.4, 3.3.1, 4.2.6, 4.2.7, 13.4.2 Architect's Interpretations 4.2.11, 4.2.12 Architect's Project Representative 4.2.10 Architect's Relationship with Contractor 1.1.2, 1.5, 3.1.3, 3.2.2, 3.2.3, 3.2.4, 3.3.1, 3.4.2, 3.5, 3.7.4, 3.7.5, 3.9.2, 3.9.3, 3.10, 3.11, 3.12, 3.16, 3.18, 4.1.2, 4.2, 5.2, 6.2.2, 7, 8.3.1, 9.2, 9.3, 9.4, 9.5, 9.7, 9.8, 9.9, 10.2.6, 10.3, 11.3, 12, 13.3.2, 13.4, 15.2 Architect's Relationship with Subcontractors 1.1.2, 4.2.3, 4.2.4, 4.2.6, 9.6.3, 9.6.4, 11.3 Architect's Representations 9.4.2, 9.5.1, 9.10.1 Architect's Site Visits 3.7.4, 4.2.2, 4.2.9, 9.4.2, 9.5.1, 9.9.2, 9.10.1, 13.4 Asbestos 10.3.1 Attorneys' Fees 3.18.1, 9.6.8, 9.10.2, 10.3.3 Award of Separate Contracts 6.1.1, 6.1.2 Award of Subcontracts and Other Contracts for **Portions of the Work** 5.2 **Basic Definitions** 1.1 **Bidding Requirements** 1.1.1 **Binding Dispute Resolution** 8.3.1, 9.7, 11.5, 13.1, 15.1.2, 15.1.3, 15.2.1, 15.2.5, 15.2.6.1, 15.3.1, 15.3.2, 15.3.3, 15.4.1 Bonds, Lien 7.3.4.4, 9.6.8, 9.10.2, 9.10.3 Bonds, Performance, and Payment 7.3.4.4, 9.6.7, 9.10.3, 11.1.2, 11.1.3, 11.5 **Building Permit** 3.7.1 Capitalization 1.3 Certificate of Substantial Completion 9.8.3, 9.8.4, 9.8.5 **Certificates for Payment** 4.2.1, 4.2.5, 4.2.9, 9.3.3, 9.4, 9.5, 9.6.1, 9.6.6, 9.7, 9.10.1, 9.10.3, 14.1.1.3, 14.2.4, 15.1.4 Certificates of Inspection, Testing or Approval 13.4.4

{426/612.052/02533547-2} 1915, 1918, 1925, 1937, 1951, 1958, 1961, 1963, 1966, 1970, 1976, 1987, 1997, 2007 and 2017 by The American Institute of Architects. All rights reserved. WARNING: This AIA® Document is protected by U.S. Copyright Law and International Treaties. Unauthorized reproduction or distribution of this AIA® Document, or any portion of it, may result in severe civil and criminal penalties, and will be prosecuted to the maximum extent possible under the law. This draft was produced by AIA software at 18:17:19 on 06/29/2018 under Order No.5266129296 which expires on 06/07/2019, and is not for resale.

User Notes:

AIA Document A201<sup>™</sup> - 2017. Copyright © 1911,

Certificates of Insurance 9.10.2 **Change Orders** 1.1.1, 3.4.2, 3.7.4, 3.8.2.3, 3.11, 3.12.8, 4.2.8, 5.2.3, 7.1.2, 7.1.3, 7.2, 7.3.2, 7.3.7, 7.3.9, 7.3.10, 8.3.1, 9.3.1.1, 9.10.3, 10.3.2, 11.2, 11.5, 12.1.2 Change Orders, Definition of 7.2.1 CHANGES IN THE WORK 3.11, 4.2.8, 7, 7.2.1, 7.3.1, 7.4, 8.3.1, 9.3.1.1, 11.5 Claims, Definition of 15.1.1 Claims, Notice of 1.6.2. 15.1.3 **CLAIMS AND DISPUTES** 3.2.4, 6.1.1, 6.3, 7.3.9, 9.3.3, 9.10.4, 10.3.3, 15, 15.4 Claims and Timely Assertion of Claims 15.4.1 **Claims for Additional Cost** 3.2.4, 3.3.1, 3.7.4, 7.3.9, 9.5.2, 10.2.5, 10.3.2, 15.1.5 **Claims for Additional Time** 3.2.4, 3.3.1, 3.7.4, 6.1.1, 8.3.2, 9.5.2, 10.3.2, 15.1.6 Concealed or Unknown Conditions, Claims for 3.7.4 Claims for Damages 3.2.4, 3.18, 8.3.3, 9.5.1, 9.6.7, 10.2.5, 10.3.3, 11.3, 11.3.2, 14.2.4, 15.1.7 Claims Subject to Arbitration 15.4.1 **Cleaning Up** 3.15, 6.3 Commencement of the Work, Conditions Relating to 2.2.1, 3.2.2, 3.4.1, 3.7.1, 3.10.1, 3.12.6, 5.2.1, 5.2.3, 6.2.2, 8.1.2, 8.2.2, 8.3.1, 11.1, 11.2, 15.1.5 Commencement of the Work, Definition of 8.1.2 **Communications** 3.9.1, 4.2.4 Completion, Conditions Relating to 3.4.1, 3.11, 3.15, 4.2.2, 4.2.9, 8.2, 9.4.2, 9.8, 9.9.1, 9.10, 12.2, 14.1.2, 15.1.2 **COMPLETION, PAYMENTS AND** Q Completion, Substantial 3.10.1, 4.2.9, 8.1.1, 8.1.3, 8.2.3, 9.4.2, 9.8, 9.9.1, 9.10.3, 12.2, 15.1.2 Compliance with Laws 2.3.2, 3.2.3, 3.6, 3.7, 3.12.10, 3.13, 9.6.4, 10.2.2, 13.1, 13.3, 13.4.1, 13.4.2, 13.5, 14.1.1, 14.2.1.3, 15.2.8, 15.4.2, 15.4.3 Concealed or Unknown Conditions 3.7.4, 4.2.8, 8.3.1, 10.3 Conditions of the Contract 1.1.1, 6.1.1, 6.1.4 Consent, Written 3.7.4, 3.12.8, 3.14.2, 9.3.2, 11.3.1, 13.3.13.4.2 3.4.2, 3.14.2, 4.1.2, 9.8.5, 9.9.1, 9.10.2, 9.10.3, 13.2, 15.4.4.2

**Consolidation or Joinder** 15.4.4 CONSTRUCTION BY OWNER OR BY SEPARATE CONTRACTORS 1.1.4.6 Construction Change Directive, Definition of 7.3.1 **Construction Change Directives** 1.1.1, 3.4.2, 3.11, 3.12.8, 4.2.8, 7.1.1, 7.1.2, 7.1.3, 7.3, 9.3.1.1 Construction Schedules, Contractor's 3.10, 3.11, 3.12.1, 3.12.2, 6.1.3, 15.1.6.2 **Contingent Assignment of Subcontracts** 5.4. 14.2.2.2 **Continuing Contract Performance** 15.1.4 Contract, Definition of 1.1.2 CONTRACT, TERMINATION OR SUSPENSION OF THE 5.4.1.1, 5.4.2, 11.5, 14 **Contract Administration** 3.1.3, 4, 9.4, 9.5 Contract Award and Execution, Conditions Relating to 3.7.1, 3.10, 5.2, 6.1 Contract Documents, Copies Furnished and Use of 1.5.2, 2.3.6, 5.3 Contract Documents, Definition of 1.1.1 **Contract Sum** 3.7.4, 3.7.5, 3.8, 3.10.2, 5.2.3, 7.3, 7.4, **9.1**, 9.2, 9.4.2, 9.5.1.4, 9.6.7, 9.7, 10.3.2, 11.5, 12.1.2, 12.3, 14.2.4, 14.3.2, 15.1.4.2, 15.1.5, 15.2.5 Contract Sum, Definition of 9.1 Contract Time 1.1.4, 2.2.1, 3.7.4, 3.7.5, 3.10, 2, 5.2.3, 6.1.5, 7.2.1.3, 7.3.1, 7.3.5, 7.3.6, 7, 7, 7.3.10, 7.4, 8.1.1, 8.2.1, 8.2.3, 8.3.1, 9.5.1, 9.7, 10.3.2, 12.1.1, 12.1.2, 14.3.2, 15.1.4.2, 15.1.6.1, 15.2.5 Contract Time, Definition of 8.1.1 CONTRACTOR 3 Contractor, Definition of 3.1.6.1.2 **Contractor's Construction and Submittal** Schedules 3.10, 3.12.1, 3.12.2, 4.2.3, 6.1.3, 15.1.6.2 Contractor's Employees 3.3.2, 3.4.3, 3.8.1, 3.9, 3.18.2, 4.2.3, 4.2.6, 10.2, 10.3, 11.3, 14.1, 14.2.1.1 **Contractor's Liability Insurance** 11.1 Contractor's Relationship with Separate Contractors and Owner's Forces 3.12.5, 3.14.2, 4.2.4, 6, 11.3, 12.2.4

{426/612.052/02533547-2}

AIA Document A201<sup>™</sup> - 2017. Copyright © 1911,

1915, 1918, 1925, 1937, 1951, 1958, 1961, 1963, 1966, 1970, 1976, 1987, 1997, 2007 and 2017 by The American Institute of Architects. All rights reserved. WARNING: This AIA® Document is protected by U.S. Copyright Law and International Treaties. Unauthorized reproduction or distribution of this AIA® Document, or any portion of it, may result in severe civil and criminal penalties, and will be prosecuted to the maximum extent possible under the law. This draft was produced by AIA software at 18:17:19 on 06/29/2018 under Order No.5266129296 which expires on 06/07/2019, and is not for resale. User Notes:

Contractor's Relationship with Subcontractors 1.2.2, 3.3.2, 3.18.1, 3.18.2, 4.2.4, 5, 9.6.2, 9.6.7, 9.10.2, 11.2, 11.3, 11.4 Contractor's Relationship with the Architect 1.1.2, 1.5, 3.1.3, 3.2.2, 3.2.3, 3.2.4, 3.3.1, 3.4.2, 3.5.1, 3.7.4, 3.10, 3.11, 3.12, 3.16, 3.18, 4.2, 5.2, 6.2.2, 7, 8.3.1, 9.2, 9.3, 9.4, 9.5, 9.7, 9.8, 9.9, 10.2.6, 10.3, 11.3, 12, 13.4, 15.1.3, 15.2.1 Contractor's Representations 3.2.1, 3.2.2, 3.5, 3.12.6, 6.2.2, 8.2.1, 9.3.3, 9.8.2 Contractor's Responsibility for Those Performing the Work 3.3.2, 3.18, 5.3, 6.1.3, 6.2, 9.5.1, 10.2.8 Contractor's Review of Contract Documents 3.2 Contractor's Right to Stop the Work 9.7 Contractor's Right to Terminate the Contract 14.1 Contractor's Submittals 3.10, 3.11, 3.12, 4.2.7, 5.2.1, 5.2.3, 9.2, 9.3, 9.8.2, 9.8.3, 9.9.1, 9.10.2, 9.10.3 Contractor's Superintendent 3.9, 10.2.6 Contractor's Supervision and Construction Procedures 1.2.2, 3.3, 3.4, 3.12.10, 4.2.2, 4.2.7, 6.1.3, 6.2.4, 7.1.3, 7.3.4, 7.3.6, 8.2, 10, 12, 14, 15.1.4 Coordination and Correlation 1.2, 3.2.1, 3.3.1, 3.10, 3.12.6, 6.1.3, 6.2.1 Copies Furnished of Drawings and Specifications 1.5, 2.3.6, 3.11 Copyrights 1.5, 3.17 Correction of Work 2.5, 3.7.3, 9.4.2, 9.8.2, 9.8.3, 9.9.1, 12.1.2, 12.2, 12.3, 15.1.3.1, 15.1.3.2, 15.2.1 **Correlation and Intent of the Contract Documents** 1.2 Cost, Definition of 7.3.4 Costs 7 2.5, 3.2.4, 3.7.3, 3.8.2, 3.15.2, 5.4.2, 6.1.1, 6.2.3, 7.3.3.3, 7.3.4, 7.3.8, 7.3.9, 9.10.2, 10.3.2, 10.3.6, 11.2, 12.1.2, 12.2.1, 12.2.4, 13.4, 14 **Cutting and Patching 3.14**, 6.2.5 Damage to Construction of Owner or Separate Contractors 3.14.2, 6.2.4, 10.2.1.2, 10.2.5, 10.4, 12.2.4 Damage to the Work 3.14.2, 9.9.1, 10.2.1.2, 10.2.5, 10.4, 12.2.4 Damages, Claims for 3.2.4, 3.18, 6.1.1, 8.3.3, 9.5.1, 9.6.7, 10.3.3, 11.3.2, 11.3, 14.2.4, 15.1.7 Damages for Delay 6.2.3, 8.3.3, 9.5.1.6, 9.7, 10.3.2, 14.3.2

Date of Commencement of the Work, Definition of 8.1.2 Date of Substantial Completion, Definition of 8.1.3 Day, Definition of 8.1.4 Decisions of the Architect 3.7.4, 4.2.6, 4.2.7, 4.2.11, 4.2.12, 4.2.13, 6.3, 7.3.4, 7.3.9, 8.1.3, 8.3.1, 9.2, 9.4, 9.5.1, 9.8.4, 9.9.1, 13.4.2, 14.2.2, 14.2.4, 15.1, 15.2 **Decisions to Withhold Certification** 9.4.1, 9.5, 9.7, 14.1.1.3 Defective or Nonconforming Work, Acceptance, Rejection and Correction of 2.5, 3.5, 4.2.6, 6.2.3, 9.5.1, 9.5.3, 9.6.6, 9.8.2, 9.9.3, 9.10.4, 12.2.1 Definitions 1.1, 2.1.1, 3.1.1, 3.5, 3.12.1, 3.12.2, 3.12.3, 4.1.1, 5.1, 6.1.2, 7.2.1, 7.3.1, 8.1, 9.1, 9.8.1, 15.1.1 **Delays and Extensions of Time 3.2**, **3.7.4**, 5.2.3, 7.2.1, 7.3.1, **7.4**, **8.3**, 9.5.1, **9.7**, 10.3.2, 10.4, 14.3.2, 15.1.6, 15.2.5 Disputes 6.3, 7.3.9, 15.1, 15.2 **Documents and Samples at the Site** 3.11 Drawings, Definition of 1.1.5 Drawings and Specifications, Use and Ownership of 3.11 Effective Date of Insurance 8.2.2 Emergencies 10.4, 14.1.1.2, 15.1.5 Employees, Contractor's 3.3.2, 3.4.3, 3.8.1, 3.9, 3.18.2, 4.2.3, 4.2.6, 10.2, 10.3.3, 11.3, 14.1, 14.2.1.1 Equipment, Labor, or Materials 1.1.3, 1.1.6, 3.4, 3.5, 3.8.2, 3.12, 3.13, 3.15.1, 4.2.6, 4.2.7, 5.2.1, 6.2.1, 7.3.4, 9.3.2, 9.3.3, 9.5.1.3, 9.10.2, 10.2.1, 10.2.4, 14.2.1.1, 14.2.1.2 Execution and Progress of the Work 1.1.3, 1.2.1, 1.2.2, 2.3.4, 2.3.6, 3.1, 3.3.1, 3.4.1, 3.7.1, 3.10.1, 3.12, 3.14, 4.2, 6.2.2, 7.1.3, 7.3.6, 8.2, 9.5.1, 9.9.1, 10.2, 10.3, 12.1, 12.2, 14.2, 14.3.1, 15.1.4 Extensions of Time 3.2.4, 3.7.4, 5.2.3, 7.2.1, 7.3, 7.4, 9.5.1, 9.7, 10.3.2, 10.4, 14.3, 15.1.6, 15.2.5 **Failure of Payment** 9.5.1.3, 9.7, 9.10.2, 13.5, 14.1.1.3, 14.2.1.2 Faulty Work (See Defective or Nonconforming Work) **Final Completion and Final Payment** 4.2.1, 4.2.9, 9.8.2, 9.10, 12.3, 14.2.4, 14.4.3 Financial Arrangements, Owner's 2.2.1, 13.2.2, 14.1.1.4 **GENERAL PROVISIONS** 1

5

{426/612.052/02533547-2} BIA Document A201<sup>™</sup> - 2017. Copyright © 1911, 1915, 1918, 1925, 1937, 1951, 1958, 1961, 1963, 1966, 1970, 1976, 1987, 1997, 2007 and 2017 by The American Institute of Architects. All rights reserved. WARNING: This AIA® Document is protected by U.S. Copyright Law and International Treaties. Unauthorized reproduction or distribution of this AIA® Document, or any portion of it, may result in severe civil and criminal penalties, and will be prosecuted to the maximum extent possible under the law. This draft was produced by AIA software at 18:17:19 on 06/29/2018 under Order No.5266129296 which expires on 06/07/2019, and is not for resale. User Notes: (1936282232) 13.1 Guarantees (See Warranty) **Hazardous Materials and Substances** 10.2.4. 10.3 Identification of Subcontractors and Suppliers 5.2.1 Indemnification 3.17, 3.18, 9.6.8, 9.10.2, 10.3.3, 11.3 Information and Services Required of the Owner 2.1.2, 2.2, 2.3, 3.2.2, 3.12.10.1, 6.1.3, 6.1.4, 6.2.5, 9.6.1, 9.9.2, 9.10.3, 10.3.3, 11.2, 13.4.1, 13.4.2, 14.1.1.4, 14.1.4, 15.1.4 **Initial Decision** 15.2 Initial Decision Maker. Decisions 14.2.4, 15.1.4.2, 15.2.1, 15.2.2, 15.2.3, 15.2.4, 15.2.5 Initial Decision Maker, Extent of Authority 14.2.4, 15.1.4.2, 15.2.1, 15.2.2, 15.2.3, 15.2.4, 15.2.5 Injury or Damage to Person or Property **10.2.8**, 10.4 Inspections 3.1.3, 3.3.3, 3.7.1, 4.2.2, 4.2.6, 4.2.9, 9.4.2, 9.8.3, 9.9.2, 9.10.1, 12.2.1, 13.4 Instructions to Bidders 1.1.1 Instructions to the Contractor 3.2.4, 3.3.1, 3.8.1, 5.2.1, 7, 8.2.2, 12, 13.4.2 Instruments of Service, Definition of 1.1.7 Insurance 6.1.1, 7.3.4, 8.2.2, 9.3.2, 9.8.4, 9.9.1, 9.10.2, 10.2.5, 11 Insurance, Notice of Cancellation or Expiration 11.1.4. 11.2.3 **Insurance, Contractor's Liability** 11.1 Insurance, Effective Date of 8.2.2, 14.4.2 Insurance, Owner's Liability 11.2 **Insurance, Property** 10.2.5, 11.2, 11.4, 11.5 Insurance, Stored Materials 9.3.2 **INSURANCE AND BONDS** 11 Insurance Companies, Consent to Partial Occupancy 9.9.1 Insured loss, Adjustment and Settlement of 11.5 Intent of the Contract Documents 1.2.1, 4.2.7, 4.2.12, 4.2.13 Interest 13.5 Interpretation 1.2.3, 1.4, 4.1.1, 5.1, 6.1.2, 15.1.1

**Governing Law** 

Interpretations, Written 4.2.11.4.2.12 Judgment on Final Award 15.4.2 Labor and Materials, Equipment 1.1.3, 1.1.6, **3.4**, 3.5, 3.8.2, 3.12, 3.13, 3.15.1, 5.2.1, 6.2.1, 7.3.4, 9.3.2, 9.3.3, 9.5.1.3, 9.10.2, 10.2.1, 10.2.4, 14.2.1.1, 14.2.1.2 7.3.7 Labor Disputes 8.3.1 Laws and Regulations 4.1.1 1.5, 2.3.2, 3.2.3, 3.2.4, 3.6, 3.7, 3.12.10, 3.13, 9.6.4, 9.9.1, 10.2.2, 13.1, 13.3.1, 13.4.2, 13.5, 14, 15.2.8, 15.4 Liens 2.1.2, 9.3.1, 9.3.3, 9.6.8, 9.10.2, 9.10.4, 15.2.8 Limitations, Statutes of 12.2.5, 15.1.2, 15.4.1.1 Limitations of Liability 3.2.2, 3.5, 3.12.10, 3.12.10.1, 3.17, 3.18.1, 4.2.6, 4.2.7, 6.2.2, 9.4.2, 9.6.4, 9.6.7, 9.6.8, 10.2.5, 10.3.3, 11.3, 12.2.5, 13.3.1 Limitations of Time 2.1.2, 2.2, 2.5, 3.2.2, 3.10, 3.11, 3.12.5, 3.15.1, 4.2.7, 5.2, 5.3, 5.4.1, 6.2.4, 7.3, 7.4, 8.2, 9.2, 9.3.1, 9.3.3, 9.4.1, 9.5, 9.6, 9.7, 9.8, 9.9, 9.10, 12.2, 13.4, 14, 15, 15.1.2, 15.1.3, 15.1.5 Materials, Hazardous 10.2.4, 10.3 Materials, Labor, Equipment and 1.1.3, 1.1.6, 3.4.1, 3.5, 3.8.2, 3.12, 3.13, 3.15.1, 5.2.1, 6.2.1, 7.3.4, 9.3.2, 9.3.3, 9.5.1.3, 9.10.2, 10.2.1.2, 10.2.4, 14.2.1.1, 14.2.1.2 Means, Methods, Techniques, Sequences and Procedures of Construction 3.3.1, 3.12.10, 4.2.2, 4.2.7, 9.4.2 Mechanic's Lien 2.1.2, 9.3.1, 9.3.3, 9.6.8, 9.10, 2, 9.10.4, 15.2.8 Mediation 8.3.1, 15.1.3.2, 15.2.1, 15.2.5, 15.2.6, **15.3**, 15.4.1, 15.4.1.1 Minor Changes in the Work 1.1.1, 3.4.2, 3.12.8, 4.2.8, 7.1, 7.4 MISCELLANEOUS PROVISIONS 13 Modifications, Definition of 1.1.1 Modifications to the Contract 1.1.1, 1.1.2, 2.5, 3.11, 4.1.2, 4.2,1, 5.2.3, 7, 8.3.1, 9.7, 10.3.2 **Mutual Responsibility** 6.2 Nonconforming Work, Acceptance of 9.6.6, 9.9.3, 12.3 Nonconforming Work, Rejection and Correction of 2.4, 2.5, 3.5, 4.2.6, 6.2.4, 9.5.1, 9.8.2, 9, 9.3, 9.10.4, 12.2

{426/612.052/02533547-2}

6

In the boundary of the second se

AIA Document A201<sup>™</sup> - 2017. Copyright © 1911,

#### Notice

**1.6**, 1.6.1, 1.6.2, 2.1.2, 2.5, 3.2.4, 3.3.1, 3.7.4, 3.7.5, 3.9.2, 3.12.9, 3.12.10, 5.2.1, 7.4, 8.2.2 9.6.8, 9.7, 9.10.1, 10.2.8, 10.3.2, 11.5, 12.2.2.1, 13.4.1, 13.4.2, 14.1, 14.2.2, 14.4.2, 15.1.3, 15.1.5, 15.1.6, 15.4.1 Notice of Cancellation or Expiration of Insurance 11.1.4, 11.2.3 **Notice of Claims** 1.6.2, 2.1.2, 3.7.4, 9.6.8, 10.2.8, **15.1.3**, 15.1.5, 15.1.6, 15.2.8, 15.3.2, 15.4.1 Notice of Testing and Inspections 13.4.1, 13.4.2 Observations, Contractor's 3.2, 3.7.4 Occupancy 2.3.1, 9.6.6, 9.8 Orders, Written 1.1.1, 2.4, 3.9.2, 7, 8.2.2, 11.5, 12.1, 12.2.2.1, 13.4.2, 14.3.12 **OWNER** 2 Owner, Definition of 2.1.1 **Owner, Evidence of Financial Arrangements** 2.2, 13.2.2, 14.1.1.4 **Owner, Information and Services Required of the** 2.1.2, **2.2**, 2.3, 3.2.2, 3.12.10, 6.1.3, 6.1.4, 6.2.5, 9.3.2, 9.6.1, 9.6.4, 9.9.2, 9.10.3, 10.3.3, 11.2, 13.4.1, 13.4.2, 14.1.1.4, 14.1.4, 15.1.4 Owner's Authority 1.5, 2.1.1, 2.4, 2.5, 3.4.2, 3.8.1, 3.12.10, 3.14.2, 4.1.2, 4.2.4, 4.2.9, 5.2.1, 5.2.4, 5.4.1, 6.1, 6.3, 7.2.1, 7.3.1, 8.2.2, 8.3.1, 9.3.2, 9.5.1, 9.6.4, 9.9.1, 9.10.2, 10.3.2, 11.4, 11.5, 12.2.2, 12.3, 13.2.2, 14.3, 14.4, 15.2.7, **Owner's Insurance** 11.2 Owner's Relationship with Subcontractors 1.1.2, 5.2, 5.3, 5.4, 9.6.4, 9.10.2, 14.2.2 **Owner's Right to Carry Out the Work** 2.5, 14.2.2 **Owner's Right to Clean Up** 6.3 **Owner's Right to Perform Construction and to Award Separate Contracts** 6.1 **Owner's Right to Stop the Work** 2.4 Owner's Right to Suspend the Work 14.3 Owner's Right to Terminate the Contract 14.2.14.4 **Ownership and Use of Drawings, Specifications** and Other Instruments of Service 1.1.1, 1.1.6, 1.1.7, **1.5**, 2.3.6, 3.2.2, 3.11, 3.17, 4.2.12, 5.3 **Partial Occupancy or Use** 9.6.6, 9.9

Patching, Cutting and 3.14. 6.2.5 Patents 3.17 Payment, Applications for 4.2.5, 7.3.9, 9.2, 9.3, 9.4, 9.5, 9.6.3, 9.7, 9.8.5, 9.10.1, 14.2.3, 14.2.4, 14.4.3 **Payment, Certificates for** 4.2.5, 4.2.9, 9.3.3, **9.4**, 9.5, 9.6.1, 9.6.6, 9.7, 9.10.1, 9.10.3, 14.1.1.3, 14.2.4 **Payment, Failure of** 9.5.1.3, 9.7, 9.10.2, 13.5, 14.1.1.3, 14.2.1.2 Payment, Final 4.2.1, 4.2.9, 9.10, 12.3, 14.2.4, 14.4.3 Payment Bond, Performance Bond and 7.3.4.4, 9.6.7, 9.10.3, 11.1.2 **Payments**, **Progress** 9.3, 9.6, 9.8.5, 9.10.3, 14.2.3, 15.1.4 **PAYMENTS AND COMPLETION** Payments to Subcontractors 5.4.2, 9.5.1.3, 9.6.2, 9.6.3, 9.6.4, 9.6.7, 14.2.1.2 PCB 10.3.1 **Performance Bond and Payment Bond** 7.3.4.4, 9.6.7, 9.10.3, 11.1.2 Permits, Fees, Notices and Compliance with Laws 2.3.1, **3.7**, 3.13, 7.3.4.4, 10.2.2, 7.3.7.4 PERSONS AND PROPERTY, PROTECTION OF 10 Polychlorinated Biphenyl 10.3.1 Product Data, Definition of 3.12.2 **Product Data and Samples, Shop Drawings** 3.11, 3.12, 4.2.7 **Progress and Completion** 4.2.2, 8.2, 9.8, 9.9.1, 14.1.4, 15.1.4 **Progress Payments** 9.3, 9.6, 9.8.5, 9.10.3, 14.2.3, 15.1.4 **Project**, Definition of 1.1.4 **Project Representatives** 4.2.10 **Property Insurance** 10.2.5, 11.2 **Proposal Requirements** 1.1.1 PROTECTION OF PERSONS AND PROPERTY 10 **Regulations and Laws** 1.5, 2.3.2, 3.2.3, 3.6, 3.7, 3.12.10, 3.13, 9.6.4, 9.9.1, 10.2.2, 13.1, 13.3, 13.4.1, 13.4.2, 13.5, 14, 15.2.8, 15.4 Rejection of Work 4.2.6. 12.2.1

{426/612.052/02533547-2}

AIA Document A201<sup>™</sup> - 2017. Copyright © 1911,

7

1915, 1918, 1925, 1937, 1951, 1958, 1961, 1963, 1966, 1970, 1976, 1987, 1997, 2007 and 2017 by The American Institute of Architects. All rights reserved. WARNING: This AIA® Document is protected by U.S. Copyright Law and International Treaties. Unauthorized reproduction or distribution of this AIA® Document, or any portion of it, may result in severe civil and criminal penalties, and will be prosecuted to the maximum extent possible under the law. This draft was produced by AIA software at 18:17:19 on 06/29/2018 under Order No.5266129296 which expires on 06/07/2019, and is not for resale. (1936282232)User Notes:

Releases and Waivers of Liens 9.3.1, 9.10.2 Representations 3.2.1, 3.5, 3.12.6, 8.2.1, 9.3.3, 9.4.2, 9.5.1, 9.10.1 Representatives 2.1.1, 3.1.1, 3.9, 4.1.1, 4.2.10, 13.2.1 Responsibility for Those Performing the Work 3.3.2, 3.18, 4.2.2, 4.2.3, 5.3, 6.1.3, 6.2, 6.3, 9.5.1, 10 Retainage 9.3.1, 9.6.2, 9.8.5, 9.9.1, 9.10.2, 9.10.3 **Review of Contract Documents and Field Conditions by Contractor** 3.2, 3.12.7, 6.1.3 Review of Contractor's Submittals by Owner and Architect 3.10.1, 3.10.2, 3.11, 3.12, 4.2, 5.2, 6.1.3, 9.2, 9.8.2 Review of Shop Drawings, Product Data and Samples by Contractor 3.12 **Rights and Remedies** 1.1.2, 2.4, 2.5, 3.5, 3.7.4, 3.15.2, 4.2.6, 5.3, 5.4, 6.1, 6.3, 7.3.1, 8.3, 9.5.1, 9.7, 10.2.5, 10.3, 12.2.1, 12.2.2, 12.2.4, 13.3, 14, 15.4 **Royalties, Patents and Copyrights** 3.17 Rules and Notices for Arbitration 15.4.1 Safety of Persons and Property 10.2. 10.4 **Safety Precautions and Programs** 3.3.1, 4.2.2, 4.2.7, 5.3, 10.1, 10.2, 10.4 Samples, Definition of 3.12.3 Samples, Shop Drawings, Product Data and 3.11, 3.12, 4.2.7 Samples at the Site, Documents and 3.11 **Schedule of Values** 9.2. 9.3.1 Schedules, Construction 3.10, 3.12.1, 3.12.2, 6.1.3, 15.1.6.2 Separate Contracts and Contractors 1.1.4, 3.12.5, 3.14.2, 4.2.4, 4.2.7, 6, 8.3.1, 12.1.2 Separate Contractors, Definition of 6.1.1 Shop Drawings, Definition of 3.12.1 Shop Drawings, Product Data and Samples 3.11, 3.12, 4.2.7 Site, Use of 3.13, 6.1.1, 6.2.1 Site Inspections 3.2.2, 3.3.3, 3.7.1, 3.7.4, 4.2, 9.9.2, 9.4.2, 9.10.1, 13.4 Site Visits, Architect's 3.7.4, 4.2.2, 4.2.9, 9.4.2, 9.5.1, 9.9.2, 9.10.1, 13.4 Special Inspections and Testing 4.2.6, 12.2.1, 13.4

Specifications, Definition of 1.1.6 **Specifications** 1.1.1, 1.1.6, 1.2.2, 1.5, 3.12.10, 3.17, 4.2.14 Statute of Limitations 15.1.2. 15.4.1.1 Stopping the Work 2.4, 9.7, 10.3, 14.1 Stored Materials 6.2.1, 9.3.2, 10.2.1.2, 10.2.4 Subcontractor, Definition of 5.1.1 **SUBCONTRACTORS** 5 Subcontractors, Work by 1.2.2, 3.3.2, 3.12.1, 3.18, 4.2.3, 5.2.3, 5.3, 5.4, 9.3.1.2. 9.6.7 **Subcontractual Relations** 5.3, 5.4, 9.3.1.2, 9.6, 9.10, 10.2.1, 14.1, 14.2.1 **Submittals** 3.10, 3.11, 3.12, 4.2.7, 5.2.1, 5.2.3, 7.3.4, 9.2, 9.3, 9.8, 9.9.1, 9.10.2, 9.10.3 Submittal Schedule 3.10.2, 3.12.5, 4.2.7 Subrogation, Waivers of 6.1.1. 11.3 Substances, Hazardous 10.3 **Substantial Completion** 4.2.9, 8.1.1, 8.1.3, 8.2.3, 9.4.2, 9.8, 9.9.1, 9.10.3, 12.2, 15.1.2 Substantial Completion, Definition of 9.8.1 Substitution of Subcontractors 5.2.3. 5.2.4 Substitutions of Materials 3.4.2, 3.5, 7.3.8 Sub-subcontractor, Definition of 5.1.2 Subsurface Conditions 3.7.4 Successors and Assigns 13.2 **Superintendent** 3.9, 10.2.6 **Supervision and Construction Procedures** 1.2.2, 3.3, 3.4, 3.12.10, 4.2.2, 4.2.7, 6.1.3, 6.2.4, 7.1.3, 7.3.4, 8.2, 8.3.1, 9.4.2, 10, 12, 14, 15.1.4 Suppliers 1.5, 3.12.1, 4.2.4, 4.2.6, 5.2.1, 9.3, 9.4.2, 9.5.4, 9.6, 9.10.5, 14.2.1 Surety 5.4.1.2, 9.6.8, 9.8.5, 9.10.2, 9.10.3, 11.1.2, 14.2.2, 15.2.7 Surety, Consent of 9.8.5, 9.10.2, 9.10.3 Surveys

8

1.1.7, 2.3.4

Suspension by the Owner for Convenience 14.3

Suspension of the Work 3.7.5, 5.4.2, 14.3 Suspension or Termination of the Contract 5.4.1.1.14 Taxes 3.6, 3.8.2.1, 7.3.4.4 **Termination by the Contractor** 14.1, 15.1.7 **Termination by the Owner for Cause** 5.4.1.1, 14.2, 15.1.7 Termination by the Owner for Convenience 14.4 Termination of the Contractor Employment 14.2.2 **TERMINATION OR SUSPENSION OF THE** CONTRACT 14 **Tests and Inspections** 3.1.3, 3.3.3, 3.7.1, 4.2.2, 4.2.6, 4.2.9, 9.4.2, 9.8.3, 9.9.2, 9.10.1, 10.3.2, 12.2.1, 13.4 TIME 8 Time, Delays and Extensions of 3.2.4, 3.7.4, 5.2.3, 7.2.1, 7.3.1, 7.4, **8.3**, 9.5.1, 9.7, 10.3.2, 10.4, 14.3.2, 15.1.6, 15.2.5 **Time Limits** 2.1.2, 2.2, 2.5, 3.2.2, 3.10, 3.11, 3.12.5, 3.15.1, 4.2,

5.2, 5.3, 5.4, 6.2.4, 7.3, 7.4, 8.2, 9.2, 9.3.1, 9.3.3, 9.4.1, 9.5, 9.6, 9.7, 9.8, 9.9, 9.10, 12.2, 13.4, 14, 15.1.2, 15.1.3, 15.4 **Time Limits on Claims** 

3.7.4, 10.2.8, 15.1.2, 15.1.3 Title to Work 9.3.2, 9.3.3 UNCOVERING AND CORRECTION OF WORK 12

**Uncovering of Work** 12.1 Unforeseen Conditions, Concealed or Unknown 3.7.4, 8.3.1, 10.3 Unit Prices 7.3.3.2.9.1.2 Use of Documents 1.1.1, 1.5, 2.3.6, 3.12.6, 5.3 Use of Site 3.13, 6.1.1, 6.2.1 Values, Schedule of 9.2, 9.3.1 Waiver of Claims by the Architect 13.3.2 Waiver of Claims by the Contractor 9.10.5, 13.3.2, 15.1.7 Waiver of Claims by the Owner 9.9.3, 9.10.3, 9.10.4, 12.2.2.1, 13.3.2, 14.2.4, 15.1.7 Waiver of Consequential Damages 14.2.4, 15.1.7 Waiver of Liens 9.3, 9.10.2, 9.10.4 Waivers of Subrogation 6.1.1, 11.3 Warrantv 3.5, 4.2.9, 9.3.3, 9.8.4, 9.9.1, 9.10.2, 9.40.4, 12.2.2, 15.1.2 Weather Delays 8.3, 15.1.6.2 Work, Definition of 1.1.3 Written Consent 1.5.2, 3.4.2, 3.7.4, 3.12.8, 3.14.2, 4.1.2, 9.3.2, 9.10.3, 13.2, 13.3.2, 15.4.4.2 Written Interpretations 4.2.11, 4.2.12 Written Orders 1.1.1, 2.4, 3.9, 7, 8.2.2, 12.1, 12.2, 13.4.2, 14.3.1

{426/612.052/02533547-2} AIA Document A201<sup>™</sup> - 2017. Copyright © 1911, 1915, 1918, 1925, 1937, 1951, 1958, 1961, 1963, 1966, 1970, 1976, 1987, 1997, 2007 and 2017 by The American Institute of Architects. All rights reserved. WARNING: This AIA® Document is protected by U.S. Copyright Law and International Treaties. Unauthorized reproduction or distribution of this AIA® Document, or any portion of it, may result in severe civil and criminal penalties, and will be prosecuted to the maximum extent possible under the law. This draft was produced by AIA software at 18:17:19 on 06/29/2018 under Order No.5266129296 which expires on 06/07/2019, and is not for resale. User Notes:

### ARTICLE 1 GENERAL PROVISIONS

#### § 1.1 Basic Definitions

#### § 1.1.1 The Contract Documents

The Contract Documents are enumerated in the Agreement between the Owner and Contractor (hereinafter the Agreement) and consist of the Agreement, Conditions of the Contract (General, Supplementary and other Conditions), Drawings, Specifications, Addenda issued prior to execution of the Contract, other documents listed in the Agreement, and Modifications issued after execution of the Contract. A Modification is (1) a written amendment to the Contract signed by both parties, (2) a Change Order, (3) a Construction Change Directive, or (4) a written order for a minor change in the Work issued by the Owner. Unless specifically enumerated in the Agreement, the Contract Documents do not include the advertisement or invitation to bid, Instructions to Bidders, sample forms, other information furnished by the Owner in anticipation of receiving bids or proposals, the Contractor's bid or proposal, or portions of Addenda relating to bidding or proposal requirements.

#### § 1.1.2 The Contract

The Contract Documents form the Contract for Construction. The Contract represents the entire and integrated agreement between the parties hereto and supersedes prior negotiations, representations, or agreements, either written or oral. The Contract may be amended or modified only by a Modification. The Contract Documents shall not be construed to create a contractual relationship of any kind (1) between the Contractor and the Architect or the Architect's consultants, (2) between the Owner and a Subcontractor or a Sub-subcontractor, (3) between the Owner and the Architect or the Architect or the Architect's consultants, or (4) between any persons or entities other than the Owner and the Contractor. The Architect shall, however, be entitled to performance and enforcement of obligations under the Contract intended to facilitate performance of the Architect's duties.

#### § 1.1.3 The Work

The term "Work" means the construction and services required by the Contract Documents, whether completed or partially completed, and includes all other labor, materials, equipment, and services provided or to be provided by the Contractor to fulfill the Contractor's obligations. The Work may constitute the whole or a part of the Project.

#### § 1.1.4 The Project

The Project is the total construction of which the Work performed under the Contract Documents may be the whole or a part and which may include construction by the Owner and by Separate Contractors.

#### § 1.1.5 The Drawings

The Drawings are the graphic and pictorial portions of the Contract Documents showing the design, location and dimensions of the Work, generally including plans, elevations, sections, details, schedules, and diagrams.

#### § 1.1.6 The Specifications

The Specifications are that portion of the Contract Documents consisting of the written requirements for materials, equipment, systems, standards and workmanship for the Work, and performance of related services.

#### § 1.1.7 Instruments of Service

Instruments of Service are representations, in any medium of expression now known or later developed, of the tangible and intangible creative work performed by the Architect and the Architect's consultants under their respective professional services agreements. Instruments of Service may include, without limitation, studies, surveys, models, sketches, drawings, specifications, and other similar materials.

#### § 1.2 Correlation and Intent of the Contract Documents

§ 1.2.1 The intent of the Contract Documents is to include all items necessary for the proper execution and completion of the Work by the Contractor. The Contract Documents are complementary, and what is required by one shall be as binding as if required by all; performance by the Contractor shall be required only to the extent consistent with the Contract Documents and reasonably inferable from them as being necessary to produce the indicated results.

**§ 1.2.1.1** The invalidity of any provision of the Contract Documents shall not invalidate the Contract or its remaining provisions. If it is determined that any provision of the Contract Documents violates any law, or is otherwise invalid or unenforceable, then that provision shall be revised to the extent necessary to make that provision legal and enforceable. In such case the Contract Documents shall be construed, to the fullest extent permitted by law, to give effect to the parties' intentions and purposes in executing the Contract.

{426/612.052/02533547-2} AIA Document A201™ - 2017. Copyright © 1911, 1915, 1918, 1925, 1937, 1951, 1958, 1961, 1963, 1966, 1970, 1976, 1987, 1997, 2007 and 2017 by The American Institute of Architects. All rights reserved. WARNING: This AIA® Document is protected by U.S. Copyright Law and International Treaties. Unauthorized reproduction or distribution of this AIA® Document, or any portion of it, may result in severe civil and criminal penalties, and will be prosecuted to the maximum extent possible under the law. This draft was produced by AIA software at 18:17:19 on 06/29/2018 under Order No.5266129296 which expires on 06/07/2019, and is not for resale. User Notes: (1936282232)

**§ 1.2.2** Organization of the Specifications into divisions, sections and articles, and arrangement of Drawings shall not control the Contractor in dividing the Work among Subcontractors or in establishing the extent of Work to be performed by any trade.

**§ 1.2.3** Unless otherwise stated in the Contract Documents, words that have well-known technical or construction industry meanings are used in the Contract Documents in accordance with such recognized meanings.

#### § 1.3 Capitalization

Terms capitalized in these General Conditions include those that are (1) specifically defined, (2) the titles of numbered articles, or (3) the titles of other documents published by the American Institute of Architects.

#### § 1.4 Interpretation

In the interest of brevity the Contract Documents frequently omit modifying words such as "all" and "any" and articles such as "the" and "an," but the fact that a modifier or an article is absent from one statement and appears in another is not intended to affect the interpretation of either statement.

#### § 1.5 Ownership and Use of Drawings, Specifications, and Other Instruments of Service

§ 1.5.1 The Architect and the Architect's consultants shall be deemed the authors and owners of their respective Instruments of Service, including the Drawings and Specifications, and retain all common law, statutory, and other reserved rights in their Instruments of Service, including copyrights. The Contractor, Subcontractors, Subsubcontractors, and suppliers shall not own or claim a copyright in the Instruments of Service. Submittal or distribution to meet official regulatory requirements or for other purposes in connection with the Project is not to be construed as publication in derogation of the Architect's or Architect's consultants' reserved rights.

**§ 1.5.2** The Contractor, Subcontractors, Sub-subcontractors, and suppliers are authorized to use and reproduce the Instruments of Service provided to them, solely and exclusively for execution of the Work. All copies made under this authorization shall bear the copyright notice, if any, shown on the Instruments of Service. The Contractor, Subcontractors, Sub-subcontractors, and suppliers may not use the Instruments of Service on other projects or for additions to the Project outside the scope of the Work without the specific written consent of the Owner.

#### § 1.6 Notice

**§ 1.6.1** Except as otherwise provided in Section 1.6.2, where the Contract Documents require one party to notify or give notice to the other party, such notice shall be provided in writing to the designated representative of the party to whom the notice is addressed and shall be deemed to have been duly served if delivered in person, by mail, by courier, or by electronic transmission.

**§ 1.6.2** Notice of Claims as provided in Section 15.1.3 shall be provided in writing and shall be deemed to have been duly served only if delivered to the designated representative of the party to whom the notice is addressed by certified or registered mail, or by courier providing proof of delivery.

#### § 1.7 Digital Data Use and Transmission

If the parties intend to transmit Instruments of Service or any other information or documentation in digital form, they shall endeavor to establish necessary protocols governing such transmissions, unless otherwise already provided in the Agreement or the Contract Documents.

#### ARTICLE 2 OWNER

#### § 2.1 General

§ 2.1.1 The Owner is the person or entity identified as such in the Agreement and is referred to throughout the Contract Documents as if singular in number. The Owner shall designate in writing a representative who shall have express authority to bind the Owner with respect to all matters requiring the Owner's approval or authorization. Except as otherwise provided in Section 4.2.1, the Architect does not have such authority. The term "Owner" means the Owner or the Owner's authorized representative.

**§ 2.1.2** The Owner shall furnish to the Contractor, within fifteen days after receipt of a written request, information necessary and relevant for the Contractor to evaluate, give notice of, or enforce mechanic's lien rights. Such information shall include a correct statement of the record legal title to the property on which the Project is located, usually referred to as the site, and the Owner's interest therein.

{426/612.052/02533547-2}
AIA Document A201™ - 2017. Copyright © 1911,
1915, 1918, 1925, 1937, 1951, 1958, 1961, 1963, 1970, 1976, 1987, 1997, 2007 and 2017 by The American Institute of Architects. All
rights reserved. WARNING: This AIA® Document is protected by U.S. Copyright Law and International Treaties. Unauthorized reproduction or
distribution of this AIA® Document, or any portion of it, may result in severe civil and criminal penalties, and will be prosecuted to the
maximum extent possible under the law. This draft was produced by AIA software at 18:17:19 on 06/29/2018 under Order No.5266129296 which
expires on 06/07/2019, and is not for resale.
User Notes:
(1936282232)

#### § 2.2 Evidence of the Owner's Financial Arrangements

§ 2.2.1 For the purposes of this Agreement the Owner has provided sufficient and adequate funding for this project. The Contractor may only request such evidence if (1) the Owner fails to make payments to the Contractor as the Contract Documents require; (2) a change in the Work materially changes the Contract Sum; or (3) the Contractor identifies in writing a reasonable concern regarding the Owner's ability to make payment when due. The Owner shall furnish such evidence as a condition precedent to commencement or continuation of the Work or the portion of the Work affected by a material change.

#### § 2.3 Information and Services Required of the Owner

§ 2.3.1 Except for permits and fees that are the responsibility of the Contractor under the Contract Documents, including those required under Section 3.7.1, the Owner shall secure and pay for necessary approvals, easements, assessments and charges required for construction, use or occupancy of permanent structures or for permanent changes in existing facilities.

**§ 2.3.2** The Owner may retain an architect lawfully licensed to practice architecture, or an entity lawfully practicing architecture, in the jurisdiction where the Project is located. That person or entity is identified as the Architect in the Agreement and is referred to throughout the Contract Documents as if singular in number.

**§ 2.3.5** The Owner shall furnish surveys describing physical characteristics, legal limitations and utility locations for the site of the Project, and a legal description of the site. The Contractor shall be entitled to rely on the accuracy of information furnished by the Owner but shall exercise proper precautions relating to the safe performance of the Work.

**§ 2.3.6** The Owner shall furnish information or services required of the Owner by the Contract Documents with reasonable promptness. The Owner shall also furnish any other information or services under the Owner's control and relevant to the Contractor's performance of the Work with reasonable promptness after receiving the Contractor's written request for such information or services.

**§ 2.3.6** Unless otherwise provided in the Contract Documents, the Owner shall furnish to the Contractor one copy of the Contract Documents for purposes of making reproductions pursuant to Section 1.5.2.

#### § 2.4 Owner's Right to Stop the Work

If the Contractor fails to correct Work that is not in accordance with the requirements of the Contract Documents as required by Section 12.2 or repeatedly fails to carry out Work in accordance with the Contract Documents, the Owner may issue a written order to the Contractor to stop the Work, or any portion thereof, until the cause for such order has been eliminated; however, the right of the Owner to stop the Work shall not give rise to a duty on the part of the Owner to exercise this right for the benefit of the Contractor or any other person or entity, except to the extent required by Section 6.1.3.

#### § 2.5 Owner's Right to Carry Out the Work

If the Contractor defaults or neglects to carry out the Work in accordance with the Contract Documents and fails within a ten-day period after receipt of notice from the Owner to commence and continue correction of such default or neglect with diligence and promptness, the Owner may, without prejudice to other remedies the Owner may have, correct such default or neglect. In such case an appropriate Change Order shall be issued deducting from payments then or thereafter due the Contractor for the reasonable cost of correcting such deficiencies, including Owner's expenses and compensation for the additional professional design services made necessary by such default, neglect, or failure. If current and future payments are not sufficient to cover such amounts, the Contractor shall pay the difference to the Owner. If the Contractor disagrees with the actions of the Owner or the professional design services, or the amounts claimed as costs to the Owner, the Contractor may file a Claim pursuant to Article 15.

#### ARTICLE 3 CONTRACTOR

#### § 3.1 General

§ 3.1.1 The Contractor is the person or entity identified as such in the Agreement and is referred to throughout the Contract Documents as if singular in number. The Contractor shall be lawfully licensed, if required in the jurisdiction where the Project is located. The Contractor shall designate in writing a representative who shall have express authority to bind the Contractor with respect to all matters under this Contract. The term "Contractor" means the Contractor or the Contractor's authorized representative.

{426/612.052/02533547-2} AIA Document A201™ - 2017. Copyright © 1911, 1915, 1918, 1925, 1937, 1951, 1958, 1961, 1963, 1966, 1970, 1976, 1987, 1997, 2007 and 2017 by The American Institute of Architects. All rights reserved. WARNING: This AIA® Document is protected by U.S. Copyright Law and International Treaties. Unauthorized reproduction or distribution of this AIA® Document, or any portion of it, may result in severe civil and criminal penelties, and will be prosecuted to the maximum extent possible under the law. This draft was produced by AIA software at 18:17:19 on 06/29/2018 under Order No.5266129296 which expires on 06/07/2019, and is not for resale. (1936282232)

§ 3.1.2 The Contractor shall perform the Work in accordance with the Contract Documents.

§ 3.1.3 The Contractor shall not be relieved of its obligations to perform the Work in accordance with the Contract Documents either by activities or duties of the Architect in the Owners's administration of the Contract, or by tests, inspections or approvals required or performed by persons or entities other than the Contractor.

**§ 3.1.4** Progress Meetings. The Contractor shall schedule and conduct meetings with the Owner and as determined by the Owner with the Architect also present, to discuss such matters as procedures, progress, coordination, and the Final Project Schedules. The Contractor shall prepare, record, and promptly distribute minutes of each progress meeting to each attendee and identified stakeholders. The Contractor shall also provide a short-term look ahead schedule for presentation and review at each progress meeting. The short-term schedule shall be in sufficient detail to allow the Contractor and Owner to make any necessary schedule modifications to maintain the progress of the Work and for adherence to the time frames stipulated in the Agreement. The following shall also be included in the progress meeting agenda:

- .1 Coordination of architectural, structural, mechanical, electrical, civil work or any other item associated with the Work.
- .2 Measures to mitigate adverse effects of construction on the residents of the development during construction.
- .3 Resolving issues with governing agencies.
- .4 Status of submittals, RFI's, COR's and COR's.
- .5 Site safety and associated issues.
- .6 Segregated and comingled material recycling reports.
- .7 Section 3 compliance and status.

#### § 3.2 Review of Contract Documents and Field Conditions by Contractor

**§ 3.2.1** Execution of the Contract by the Contractor is a representation that the Contractor has visited the site, become generally familiar with local conditions under which the Work is to be performed, and correlated personal observations with requirements of the Contract Documents.

**§ 3.2.2** Because the Contract Documents are complementary, the Contractor shall, before starting each portion of the Work, carefully study and compare the various Contract Documents relative to that portion of the Work, as well as the information furnished by the Owner pursuant to Section 2.3.4, shall take field measurements of any existing conditions related to that portion of the Work, and shall observe any conditions at the site affecting it. These obligations are for the purpose of facilitating coordination and construction by the Contractor and are not for the purpose of discovering errors, omissions, or inconsistencies in the Contract Documents; however, the Contractor shall promptly report to the Owner any errors, inconsistencies or omissions discovered by or made known to the Contractor as a request for information in such form as the Owner may require. It is recognized that the Contractor's review is made in the Contractor's capacity as a contractor and not as a licensed design professional, unless otherwise specifically provided in the Contract Documents.

.1 If there is a discrepancy between Scope of Work, Specifications and/or Drawings, the Scope of Work shall take precedence followed by the Specifications and lastly the drawings.

**§ 3.2.3** The Contractor is not required to ascertain that the Contract Documents are in accordance with applicable laws, statutes, ordinances, codes, rules and regulations, or lawful orders of public authorities, but the Contractor shall promptly report to the Owner any nonconformity discovered by or made known to the Contractor as a request for information in such form as the Owner may require.

**§ 3.2.4** If the Contractor believes that additional cost or time is involved because of clarifications or instructions the Owner issues in response to the Contractor's notices or requests for information pursuant to Sections 3.2.2 or 3.2.3, the Contractor shall submit Claims as provided in Article 15. If the Contractor fails to perform the obligations of Sections 3.2.2 or 3.2.3, the Contractor shall pay such costs and damages to the Owner, subject to Section 15.1.7, as would have been avoided if the Contractor had performed such obligations. If the Contractor performs those obligations, the Contract Documents, for differences between field measurements or conditions and the Contract Documents, or for nonconformities of the Contract Documents to applicable laws, statutes, ordinances, codes, rules and regulations, and lawful orders of public authorities.

{426/612.052/02533547-2} TATA Document A201™ - 2017. Copyright © 1911, 1915, 1918, 1925, 1937, 1951, 1958, 1961, 1963, 1966, 1970, 1976, 1987, 1997, 2007 and 2017 by The American Institute of Architects. All rights reserved. WARNING: This AIA® Document is protected by U.S. Copyright Law and International Treaties. Unauthorized reproduction or distribution of this AIA® Document, or any portion of it, may result in severe civil and criminal penalties, and will be prosecuted to the maximum extent possible under the law. This draft was produced by AIA software at 18:17:19 on 06/29/2018 under Order No.5266129296 which expires on 06/07/2019, and is not for resale. User Notes: (1936282232)

#### § 3.3 Supervision and Construction Procedures

**§** 3.3.1 The Contractor shall supervise and direct the Work, using the Contractor's best skill and attention. The Contractor shall be solely responsible for, and have control over, construction means, methods, techniques, sequences, and procedures, and for coordinating all portions of the Work under the Contract. If the Contract Documents give specific instructions concerning construction means, methods, techniques, sequences, or procedures, the Contractor shall evaluate the jobsite safety thereof and shall be solely responsible for the jobsite safety of such means, methods, techniques, sequences, or procedures. If the Contractor determines that such means, methods, techniques, sequences or procedures may not be safe, the Contractor shall give timely notice to the Owner, and shall propose alternative means, methods, techniques, sequences, or procedures. The Owner shall evaluate the proposed alternative solely for conformance with the design intent for the completed construction. Unless the Owner objects to the Contractor's proposed alternative, the Contractor shall perform the Work using its alternative means, methods, techniques, sequences or procedures and shall not proceed with that portion of the Work without further written instructions from the Owner. If the Contractor is then instructed to proceed with the required means, methods, techniques, sequences or procedures without acceptance of changes proposed by the Contractor, the Owner shall be solely responsible for any loss or damage arising solely from those Owner-required means, methods, techniques, sequences or procedures.

**§ 3.3.2** The Contractor shall be responsible to the Owner for acts and omissions of the Contractor's employees, Subcontractors and their agents and employees, and other persons or entities performing portions of the Work for, or on behalf of, the Contractor or any of its Subcontractors.

**§ 3.3.3** The Contractor shall be responsible for inspection of portions of Work already performed to determine that such portions are in proper condition to receive subsequent Work.

#### § 3.4 Labor and Materials

§ 3.4.1 Unless otherwise provided in the Contract Documents, the Contractor shall provide and pay for labor, materials, equipment, tools, construction equipment and machinery, water, heat, utilities, transportation, and other facilities and services necessary for proper execution and completion of the Work, whether temporary or permanent and whether or not incorporated or to be incorporated in the Work.

**§ 3.4.2** Except in the case of minor changes in the Work authorized by the Owner in accordance with Section 3.12.8, the Contractor may make substitutions only with the consent of the Owner, and in accordance with a Change Order or Construction Change Directive.

**§ 3.4.3** The Contractor shall enforce strict discipline and good order among the Contractor's employees and other persons carrying out the Work. The Contractor shall not permit employment of unfit persons or persons not properly skilled in tasks assigned to them.

#### § 3.5 Warranty

**§ 3.5.1** The Contractor warrants to the Owner that materials and equipment furnished under the Contract will be of good quality, new and in conformance with the Contract Documents unless the Contract Documents require or permit otherwise. The Contractor further warrants that the Work will conform to the requirements of the Contract Documents and will be free from defects, except for those inherent in the quality of the Work the Contract Documents require or permit. Work, materials, or equipment not conforming to these requirements may be considered defective. The Contractor's warranty excludes remedy for damage or defect caused by abuse, alterations to the Work not executed by the Contractor, improper or insufficient maintenance, improper operation, or normal wear and tear and normal usage. If required by the Owner, the Contractor shall furnish satisfactory evidence as to the kind and quality of materials and equipment.

**§ 3.5.2** All material, equipment, or other special warranties required by the Contract Documents shall be issued in the name of the Owner, or shall be transferable to the Owner, and shall commence in accordance with Section 9.8.4.

#### § 3.6 Taxes

The Contractor shall pay sales, consumer, use and similar taxes for the Work provided by the Contractor that are legally enacted when bids are received or negotiations concluded, whether or not yet effective or merely scheduled to go into effect.

{426/612.052/02533547-2} IAIA Document A201™ - 2017. Copyright © 1911, 1915, 1918, 1925, 1937, 1951, 1958, 1961, 1963, 1966, 1970, 1976, 1987, 1997, 2007 and 2017 by The American Institute of Architects. All rights reserved. WARNING: This AIA® Document is protected by U.S. Copyright Law and International Treaties. Unauthorized reproduction or distribution of this AIA® Document, or any portion of it, may result in severe civil and criminal penalties, and will be prosecuted to the maximum extent possible under the law. This draft was produced by AIA software at 18:17:19 on 06/29/2018 under Order No.5266129296 which expires on 06/07/2019, and is not for resale. User Notes: (1936282232)

#### § 3.7 Permits, Fees, Notices and Compliance with Laws

§ 3.7.1 Unless otherwise provided in the Contract Documents, the Contractor shall secure and pay permits other than those acquired and paid by the Owners.

**§ 3.7.2** The Contractor shall comply with and give notices required by applicable laws, statutes, ordinances, codes, rules and regulations, and lawful orders of public authorities applicable to performance of the Work.

**§ 3.7.3** If the Contractoror performs Work knowing it to be contrary to applicable laws, statutes, ordinances, codes, rules and regulations, or lawful orders of public authorities, the Contractor shall assume appropriate responsibility for such Work and shall bear the costs attributable to correction. The Contract shall provide the required tenant notices as directed by the Owner.

#### § 3.7.4 Concealed or Unknown Conditions

If the Contractor encounters conditions at the site that are (1) subsurface or otherwise concealed physical conditions that differ materially from those indicated in the Contract Documents or (2) unknown physical conditions of an unusual nature that differ materially from those ordinarily found to exist and generally recognized as inherent in construction activities of the character provided for in the Contract Documents, the Contractor shall promptly provide notice to the Owner before conditions are disturbed and in no event later than 14 days after first observance of the conditions. The Owner will promptly investigate such conditions and, if the Owner determines that they differ materially and cause an increase or decrease in the Contractor's cost of, or time required for, performance of any part of the Work, will recommend that an equitable adjustment be made in the Contract Sum or Contract Time, or both. If the Owner determines that the conditions at the site are not materially different from those indicated in the Contract Documents and that no change in the terms of the Contract is justified, the Owner shall promptly notify the Contractor in writing, stating the reasons.

**§ 3.7.5** If, in the course of the Work, the Contractor encounters human remains or recognizes the existence of burial markers, archaeological sites or wetlands not indicated in the Contract Documents, the Contractor shall immediately suspend any operations that would affect them and shall notify the Owner. Upon receipt of such notice, the Owner shall promptly take any action necessary to obtain governmental authorization required to resume the operations. The Contractor shall continue to suspend such operations until otherwise instructed by the Owner but shall continue with all other operations that do not affect those remains or features. Requests for adjustments in the Contract Sum and Contract Time arising from the existence of such remains or features may be made as provided in Article 15.

#### § 3.8 Allowances

§ 3.8.1 The Contractor shall include in the Contract Sum all allowances stated in the Contract Documents. Items covered by allowances shall be supplied for such amounts and by such persons or entities as the Owner may direct.

§ 3.8.2 Unless otherwise provided in the Contract Documents,

- .1 allowances shall cover the cost to the Contractor of materials and equipment delivered at the site and all required taxes, less applicable trade discounts;
- .2 Contractor's costs for unloading and handling at the site, labor, installation costs, overhead, profit, and other expenses contemplated for stated allowance amounts shall be included in the shall be included in the allowances; and
- .3 whenever costs are more than or less than allowances, the Contract Sum shall be adjusted accordingly by Change Order. The amount of the Change Order shall reflect (1) the difference between actual costs and the allowances under Section 3.8.2.1 and (2) changes in Contractor's costs under Section 3.8.2.2.

#### § 3.9 Superintendent

§ 3.9.1 The Contractor shall employ a competent superintendent and necessary assistants who shall be in attendance at the Project site during performance of the Work. The superintendent shall represent the Contractor, and communications given to the superintendent shall be as binding as if given to the Contractor.

**§ 3.9.2** The Contractor, as soon as practicable after award of the Contract, shall confirm for the Owner of the name and qualifications of the superintendent as identified in the Bid Documents. Within 14 days of receipt of the information, the Owner may notify the Contractor, stating whether the Owner (1) has reasonable objection to the proposed superintendent or (2) requires additional time for review. Failure of the Owner to provide notice within the 14-day period shall constitute notice of no reasonable objection.

{426/612.052/02533547-2} AIA Document A201™ - 2017. Copyright © 1911, 1915, 1918, 1925, 1937, 1951, 1958, 1961, 1963, 1960, 1970, 1976, 1987, 1997, 2007 and 2017 by The American Institute of Architects. All rights reserved. WARNING: This AIA® Document, or any portion of it, may result in severe civil and criminal penalties, and will be prosecuted to the maximum extent possible under the law. This draft was produced by AIA software at 18:17:19 on 06/29/2018 under Order No.5266129296 which expires on 06/07/2019, and is not for resale. User Notes: (1936282232)

**§ 3.9.3** The Contractor shall not employ a proposed superintendent to whom the Owner has made reasonable and timely objection. The Contractor shall not change the superintendent without the Owner's consent, which shall not unreasonably be withheld or delayed.

**§ 3.9.4** The Contractor's Superintendent(s) shall be physically present at the jobsite from daily commencement of work to daily completion of work. The site shall be managed daily without interruption. Daily commencement and daily completion are defined as the actual hours of operation for the project.

#### § 3.10 Contractor's Construction and Submittal Schedules

**§ 3.10.1** The Contractor, promptly after being awarded the Contract, shall submit for the Owner's information a Contractor's construction schedule for the Work. The schedule shall contain detail appropriate for the Project, including (1) the date of commencement of the Work, interim schedule milestone dates, and the date of Substantial Completion; (2) an apportionment of the Work by construction activity; and (3) the time required for completion of each portion of the Work. The schedule shall provide for the orderly progression of the Work to completion and shall not exceed time limits current under the Contract Documents. The schedule shall be revised at appropriate intervals as required by the conditions of the Work and Project.

**§ 3.10.2** The Contractor, promptly after being awarded the Contract and thereafter as necessary to maintain a current submittal schedule, shall submit a submittal schedule for the Owner's approval. The Owner's approval shall not be unreasonably delayed or withheld. The submittal schedule shall (1) be coordinated with the Contractor's construction schedule, and (2) allow the Owner reasonable time to review submittals. If the Contractor fails to submittal schedule, or fails to provide submittals in accordance with the approved submittal schedule, the Contractor shall not be entitled to any increase in Contract Sum or extension of Contract Time based on the time required for review of submittals.

**§ 3.10.3** The Contractor shall perform the Work in general accordance with the most recent schedules submitted to the Owner.

#### § 3.11 Documents and Samples at the Site

The Contractor shall make available, at the Project site, the Contract Documents, including Change Orders, Construction Change Directives, and other Modifications, in good order and marked currently to indicate field changes and selections made during construction, and the approved Shop Drawings, Product Data, Samples, and similar required submittals. These shall be in electronic form or paper copy, available to the Owner, and delivered to the Owner upon completion of the Work as a record of the Work as constructed.

#### § 3.12 Shop Drawings, Product Data and Samples

§ 3.12.1 Shop Drawings are drawings, diagrams, schedules, and other data specially prepared for the Work by the Contractor or a Subcontractor, Sub-subcontractor, manufacturer, supplier, or distributor to illustrate some portion of the Work.

**§ 3.12.2** Product Data are illustrations, standard schedules, performance charts, instructions, brochures, diagrams, and other information furnished by the Contractor to illustrate materials or equipment for some portion of the Work.

§ 3.12.3 Samples are physical examples that illustrate materials, equipment, or workmanship, and establish standards by which the Work will be judged.

**§ 3.12.4** Shop Drawings, Product Data, Samples, and similar submittals are not Contract Documents. Their purpose is to demonstrate how the Contractor proposes to conform to the information given and the design concept expressed in the Contract Documents for those portions of the Work for which the Contract Documents require submittals. Review by the Architect is subject to the limitations of Section 4.2.7. Informational submittals upon which the Architect is not expected to take responsive action may be so identified in the Contract Documents. Submittals that are not required by the Contract Documents may be returned by the Architect without action.

**§ 3.12.5** The Contractor shall review for compliance with the Contract Documents, approve, and submit to the Owner, Shop Drawings, Product Data, Samples, and similar submittals required by the Contract Documents, in accordance with the submittal schedule approved by the Owner or, in the absence of an approved submittal

{426/612.052/02533547-2} AIA Document A201™ - 2017. Copyright © 1911, 1915, 1918, 1925, 1937, 1951, 1958, 1961, 1963, 1966, 1970, 1976, 1987, 1997, 2007 and 2017 by The American Institute of Architects. All rights reserved. WARNING: This AIA® Document is protected by U.S. Copyright Law and International Treaties. Unauthorized reproduction or distribution of this AIA® Document, or any portion of it, may result in severe civil and criminal penalties, and will be prosecuted to the maximum extent possible under the law. This draft was produced by AIA software at 18:17:19 on 06/29/2018 under Order No.5266129296 which expires on 06/07/2019, and is not for resale. User Notes: (1936282232)

schedule, with reasonable promptness and in such sequence as to cause no delay in the Work or in the activities of the Owner or of Separate Contractors.

**§ 3.12.6** By submitting Shop Drawings, Product Data, Samples, and similar submittals, the Contractor represents to the Owner that the Contractor has (1) reviewed and approved them, (2) determined and verified materials, field measurements and field construction criteria related thereto, or will do so, and (3) checked and coordinated the information contained within such submittals with the requirements of the Work and of the Contract Documents.

§ 3.12.7 The Contractor shall perform no portion of the Work for which the Contract Documents require submittal and review of Shop Drawings, Product Data, Samples, or similar submittals, until the respective submittal has been approved by the Owner.

**§ 3.12.8** The Work shall be in accordance with approved submittals except that the Contractor shall not be relieved of responsibility for deviations from the requirements of the Contract Documents by the Owner's approval of Shop Drawings, Product Data, Samples, or similar submittals, unless the Contractor has specifically notified the Owner of such deviation at the time of submittal and (1) the Owner has given written approval to the specific deviation as a minor change in the Work, or (2) a Change Order or Construction Change Directive has been issued authorizing the deviation. The Contractor shall not be relieved of responsibility for errors or omissions in Shop Drawings, Product Data, Samples, or similar submittals, by the Owner's approval thereof.

**§ 3.12.9** The Contractor shall direct specific attention, in writing or on resubmitted Shop Drawings, Product Data, Samples, or similar submittals, to revisions other than those requested by the Owner on previous submittals. In the absence of such notice, the Owner's approval of a resubmission shall not apply to such revisions.

**§ 3.12.10** The Contractor shall not be required to provide professional services that constitute the practice of architecture or engineering unless such services are specifically required by the Contract Documents for a portion of the Work or unless the Contractor needs to provide such services in order to carry out the Contractor's responsibilities for construction means, methods, techniques, sequences, and procedures. The Contractor shall not be required to provide professional services in violation of applicable law.

**§ 3.12.10.1** If professional design services or certifications by a design professional related to systems, materials, or equipment are specifically required of the Contractor by the Contract Documents, the Owner will specify all performance and design criteria that such services must satisfy. The Contractor shall be entitled to rely upon the adequacy and accuracy of the performance and design criteria provided in the Contract Documents. The Contractor shall cause such services or certifications to be provided by an appropriately licensed design professional, whose signature and seal shall appear on all drawings, calculations, specifications, certifications, Shop Drawings, and other submittals prepared by such professional. Shop Drawings, and other submittals related to the Work, designed or certified by such professional, if prepared by others, shall bear such professional's written approval when submitted to the Owner. The Owner shall be entitled to rely upon the adequacy and accuracy of the services. certifications, and approvals performed or provided by such design professionals, provided the Owner has specified to the Contractor the performance and design criteria that such services must satisfy. Pursuant to this Section 3.12.10, the Owner will review and approve or take other appropriate action on submittals only for the limited purpose of checking for conformance with information given and the design concept expressed in the Contract Documents.

§ 3.12.10.2 If the Contract Documents require the Contractor's design professional to certify that the Work has been performed in accordance with the design criteria, the Contractor shall furnish such certifications to the Architect at the time and in the form specified by the Architect.

#### § 3.13 Use of Site

The Contractor shall confine operations at the site to areas permitted by applicable laws, statutes, ordinances, codes, rules and regulations, lawful orders of public authorities, and the Contract Documents and shall not unreasonably encumber the site with materials or equipment.

#### § 3.14 Cutting and Patching

§ 3.14.1 The Contractor shall be responsible for cutting, fitting, or patching required to complete the Work or to make its parts fit together properly. All areas requiring cutting, fitting, or patching shall be restored to the condition existing prior to the cutting, fitting, or patching, unless otherwise required by the Contract Documents.

{426/612.052/02533547-2}
AIA Document A201™ - 2017. Copyright © 1911,
1915, 1918, 1925, 1937, 1951, 1958, 1961, 1963, 1970, 1976, 1987, 1997, 2007 and 2017 by The American Institute of Architects. All
rights reserved. WARNING: This AIA® Document is protected by U.S. Copyright Law and International Treaties. Unauthorized reproduction or
distribution of this AIA® Document, or any portion of it, may result in severe civil and criminal penalties, and will be prosecuted to the
maximum extent possible under the law. This draft was produced by AIA software at 18:17:19 on 06/29/2018 under Order No.5266129296 which
expires on 06/07/2019, and is not for resale.
User Notes:
(1936282232)

**§ 3.14.2** The Contractor shall not damage or endanger a portion of the Work or fully or partially completed construction of the Owner or Separate Contractors by cutting, patching, or otherwise altering such construction, or by excavation. The Contractor shall not cut or otherwise alter construction by the Owner or a Separate Contractor except with written consent of the Owner and of the Separate Contractor. Consent shall not be unreasonably withheld. The Contractor shall not unreasonably withhold, from the Owner or a Separate Contractor, its consent to cutting or otherwise altering the Work.

### § 3.15 Cleaning Up

§ 3.15.1 The Contractor shall keep the premises and surrounding area free from accumulation of waste materials and rubbish caused by operations under the Contract. At completion of the Work, the Contractor shall remove waste materials, rubbish, the Contractor's tools, construction equipment, machinery, and surplus materials from and about the Project. Contractor to be in compliance with Section 6002 of the Solid Waste Disposal Act as amended by Resource Conservation & Recovery Act.

§ 3.15.2 If the Contractor fails to clean up as provided in the Contract Documents, the Owner may do so and the Owner shall be entitled to reimbursement from the Contractor.

#### § 3.16 Access to Work

The Contractor shall provide the Owner and Architect with access to the Work in preparation and progress wherever located.

#### § 3.17 Royalties, Patents and Copyrights

The Contractor shall pay all royalties and license fees. The Contractor shall defend suits or claims for infringement of copyrights and patent rights and shall hold the Owner harmless from loss on account thereof, but shall not be responsible for defense or loss when a particular design, process, or product of a particular manufacturer or manufacturers is required by the Contract Documents, or where the copyright violations are contained in Drawings, Specifications, or other documents prepared by the Owner. However, if an infringement of a copyright or patent is discovered by, or made known to, the Contractor, the Contractor shall be responsible for the loss unless the information is promptly furnished to the Owner. Contractor is to be in compliance with the Right of Inventions Act (37 CFR Part 401).

#### § 3.18 Indemnification

**§ 3.18.1** To the fullest extent permitted by law, the Contractor shall indemnify and hold harmless the Owner, Architect, Architect's consultants, and agents and employees of any of them from and against claims, damages, losses, and expenses, including but not limited to attorneys' fees, arising out of or resulting from performance of the Work, provided that such claim, damage, loss, or expense is attributable to bodily injury, sickness, disease or death, or to injury to or destruction of tangible property (other than the Work itself), but only to the extent caused by the negligent acts or omissions of the Contractor, a Subcontractor, anyone directly or indirectly employed by them, or anyone for whose acts they may be liable, regardless of whether or not such claim, damage, loss, or expense is caused in part by a party indemnified hereunder. Such obligation shall not be construed to negate, abridge, or reduce other rights or obligations of indemnity that would otherwise exist as to a party or person described in this Section 3.18.

§ 3.18.2 In claims against any person or entity indemnified under this Section 3.18 by an employee of the Contractor, a Subcontractor, anyone directly or indirectly employed by them, or anyone for whose acts they may be liable, the indemnification obligation under Section 3.18.1 shall not be limited by a limitation on amount or type of damages, compensation, or benefits payable by or for the Contractor or a Subcontractor under workers' compensation acts, disability benefit acts, or other employee benefit acts.

#### ARTICLE 4 ARCHITECT

#### § 4.1 General

**§ 4.1.1** The Architect is the person or entity retained by the Owner pursuant to Section 2.3.2 and identified as such in the Agreement.

**§ 4.1.2** Duties, responsibilities, and limitations of authority of the Architect as set forth in the Contract Documents shall not be restricted, modified, or extended without written consent of the Owner, Contractor, and Architect. Consent shall not be unreasonably withheld.

{426/612.052/02533547-2} IAIA Document A201™ - 2017. Copyright © 1911, 1915, 1918, 1925, 1937, 1951, 1958, 1961, 1963, 1966, 1970, 1976, 1987, 1997, 2007 and 2017 by The American Institute of Architects. All rights reserved. WARNING: This AIA® Document is protected by U.S. Copyright Law and International Treaties. Unauthorized reproduction or distribution of this AIA® Document, or any portion of it, may result in severe civil and criminal penalties, and will be prosecuted to the maximum extent possible under the law. This draft was produced by AIA software at 18:17:19 on 06/29/2018 under Order No.5266129296 which expires on 06/07/2019, and is not for resale. User Notes: (1936282232)

#### § 4.2 Administration of the Contract

§ 4.2.1 The Owner will provide administration of the Contract as described in the Contract Documents during construction until the date the Owner issues the final Certificate for Payment.

**§ 4.2.2** The Owner will visit the site at intervals appropriate to the stage of construction to become generally familiar with the progress and quality of the portion of the Work completed, and to determine in general if the Work observed is being performed in a manner indicating that the Work, when fully completed, will be in accordance with the Contract Documents. However, the Owner will not be required to make exhaustive or continuous on-site inspections to check the quality or quantity of the Work. The Owner will not have control over, charge of, or responsibility for the construction means, methods, techniques, sequences or procedures, or for the safety precautions and programs in connection with the Work, since these are solely the Contractor's rights and responsibilities under the Contract Documents.

**§ 4.2.3** On the basis of the site visits, the Owner will identify (1) known deviations from the Contract Documents, (2) known deviations from the most recent construction schedule submitted by the Contractor, and (3) defects and deficiencies observed in the Work. The Owner will not be responsible for the Contractor's failure to perform the Work in accordance with the requirements of the Contract Documents. The Owner will not have control over or charge of, and will not be responsible for acts or omissions of, the Contractor, Subcontractors, or their agents or employees, or any other persons or entities performing portions of the Work.

**§ 4.2.4** The Owner will conduct a mandatory pre-construction meeting with the Contractor. The meeting will include but is not limited to a review of the scope of work, project schedules, general requirements for construction work, jobsite security, staging and storage areas, material recycling and salvage, jobsite cleanup, and tests, samples and construction observation. The meeting will also include a review of the submittal process for applications for payment, the change order process, the process for progress payments, the final application for payment, and release of retention. A review of the Certified Payroll process will also be conducted. A separate Certified Payroll training session will be conducted by the Owner with the Contractor and with each subcontractor.

**§ 4.2.5** A separate meeting will be also be conducted to review the Section 3 plan submitted by the Contractor and to review of the Section 3 reporting procedures.

**§ 4.2.6** The Contractor shall contact the local jurisdiction to conduct a pre-construction conference with building officials and other local agencies as applicable for the project.

#### § 4.2.4 Communications

Except as otherwise provided in the Contract Documents or when direct communications have been specially authorized, the Owner and Contractor shall endeavor to communicate with each other directly about matters arising out of or relating to the Contract. Communications by and with the Architect's consultants shall be through the Owner. Communications by and with Subcontractors and suppliers shall be through the Contractor. Communications by and with Separate Contractors shall be through the Owner. The Contract Documents may specify other communication protocols.

**§ 4.2.5** Based on the Owner's evaluations of the Contractor's Applications for Payment, the Owner will review and certify the amounts due the Contractor and will issue Certificates for Payment in such amounts.

**§ 4.2.6** The Owner has authority to reject Work that does not conform to the Contract Documents. Whenever the Owner considers it necessary or advisable, the Owner will have authority to require inspection or testing of the Work in accordance with Sections 13.4.2 and 13.4.3, whether or not the Work is fabricated, installed or completed. However, neither this authority of the Owner nor a decision made in good faith either to exercise or not to exercise such authority shall give rise to a duty or responsibility of the Owner to the Contractor, Subcontractors, suppliers, their agents or employees, or other persons or entities performing portions of the Work.

**§ 4.2.7** The Owner and/or Architect will review and approve, or take other appropriate action upon, the Contractor's submittals such as Shop Drawings, Product Data, and Samples, but only for the limited purpose of checking for conformance with information given and the design concept expressed in the Contract Documents. The Owner and/or Architect's action will be taken in accordance with the submittal schedule approved by the Owner or, in the absence of an approved submittal schedule, with reasonable promptness while allowing sufficient time in the Owner's professional judgment to permit adequate review. Review of such submittals is not conducted for the

purpose of determining the accuracy and completeness of other details such as dimensions and quantities, or for substantiating instructions for installation or performance of equipment or systems, all of which remain the responsibility of the Contractor as required by the Contract Documents. The Owner's review of the Contractor's submittals shall not relieve the Contractor of the obligations under Sections 3.3, 3.5, and 3.12. The Owner and/or Architect's review shall not constitute approval of safety precautions or of any construction means, methods, techniques, sequences, or procedures. The Owner's and/or Architect's approval of a specific item shall not indicate approval of an assembly of which the item is a component.

**§ 4.2.8** The Owner will prepare Change Orders and Construction Change Directives, and may order minor changes in the Work as provided in Section 7.4. The Owner will investigate and make determinations and recommendations regarding concealed and unknown conditions as provided in Section 3.7.4.

**§ 4.2.9** The Owner will conduct inspections to determine the date or dates of Substantial Completion and the date of final completion; issue Certificates of Substantial Completion pursuant to Section 9.8; written warranties and related documents required by the Contract and assembled by the Contractor pursuant to Section 9.10; and issue a final Certificate for Payment pursuant to Section 9.10.

**§ 4.2.11** The Owner will interpret and decide matters concerning performance under, and requirements of, the Contract Documents. The Owner's response to such requests will be made in writing within any time limits agreed upon or otherwise with reasonable promptness.

**§ 4.2.12** Interpretations and decisions of the Owner will be consistent with the intent of, and reasonably inferable from, the Contract Documents and will be in writing or in the form of drawings..

**§ 4.2.13** The Owner's decisions on matters relating to aesthetic effect will be final if consistent with the intent expressed in the Contract Documents.

**§ 4.2.14** The Owner will review and respond to requests for information about the Contract Documents. The Owner's response to such requests will be made in writing within any time limits agreed upon or otherwise with reasonable promptness. If appropriate, the Architect will assist the Owner and respond to Requests For Information (RFI's) as directed by the Owner and will prepare and issue supplemental Drawings and Specifications in response to the Requests For Information.

#### ARTICLE 5 SUBCONTRACTORS

#### § 5.1 Definitions

§ 5.1.1 A Subcontractor is a person or entity who has a direct contract with the Contractor to perform a portion of the Work at the site. The term "Subcontractor" is referred to throughout the Contract Documents as if singular in number and means a Subcontractor or an authorized representative of the Subcontractor. The term "Subcontractor" does not include a Separate Contractor or the subcontractors of a Separate Contractor.

§ 5.1.2 A Sub-subcontractor is a person or entity who has a direct or indirect contract with a Subcontractor to perform a portion of the Work at the site. The term "Sub-subcontractor" is referred to throughout the Contract Documents as if singular in number and means a Sub-subcontractor or an authorized representative of the Sub-subcontractor.

#### § 5.2 Award of Subcontracts and Other Contracts for Portions of the Work

**§ 5.2.1** Unless otherwise stated in the Contract Documents, the Contractor, as soon as practicable after award of the Contract, shall confirm for the Owner of the persons or entities for each principal portion of the Work, including those who are to furnish materials or equipment fabricated to a special design as identified in the Bid Documents. Within 14 days of receipt of the information, the Owner may notify the Contractor whether the Owner (1) has reasonable objection to any such proposed person or entity or (2) requires additional time for review. Failure of the Owner to provide notice within the 14-day period shall constitute notice of no reasonable objection.

**§ 5.2.2** The Contractor shall not contract with a proposed person or entity to whom the Owner has made reasonable and timely objection. The Contractor shall not be required to contract with anyone to whom the Contractor has made reasonable objection. The Contractor shall ensure that all and any Subcontractor(s) are not on any Debarment Lists and are Not Excluded from performing work on Federally Funded Projects. The Contractor shall provide written evidence of such to the Owner prior to the commencement of work.

{426/612.052/02533547-2} AIA Document A201™ - 2017. Copyright © 1911, 1915, 1918, 1925, 1937, 1951, 1958, 1961, 1963, 1966, 1970, 1976, 1987, 1997, 2007 and 2017 by The American Institute of Architects. All rights reserved. WARNING: This AIA® Document is protected by U.S. Copyright Law and International Treaties. Unauthorized reproduction or distribution of this AIA® Document, or any portion of it, may result in severe civil and criminal penalties, and will be prosecuted to the maximum extent possible under the law. This draft was produced by AIA software at 18:17:19 on 06/29/2018 under Order No.5266129296 which expires on 06/07/2019, and is not for resale. (1936282232)

§ 5.2.3 If the Owner has reasonable objection to a person or entity proposed by the Contractor, the Contractor shall propose another to whom the Owner has no reasonable objection. If the proposed but rejected Subcontractor was reasonably capable of performing the Work, the Contract Sum and Contract Time shall be increased or decreased by the difference, if any, occasioned by such change, and an appropriate Change Order shall be issued before commencement of the substitute Subcontractor's Work. However, no increase in the Contract Sum or Contract Time shall be allowed for such change unless the Contractor has acted promptly and responsively in submitting names as required.

§ 5.2.4 The Contractor shall not substitute a Subcontractor, person, or entity for one previously selected if the Owner makes reasonable objection to such substitution.

#### § 5.3 Subcontractual Relations

By appropriate written agreement, the Contractor shall require each Subcontractor, to the extent of the Work to be performed by the Subcontractor, to be bound to the Contractor by terms of the Contract Documents, and to assume toward the Contractor all the obligations and responsibilities, including the responsibility for safety of the Subcontractor's Work that the Contractor, by these Contract Documents, assumes toward the Owner and Architect. Each subcontract agreement shall preserve and protect the rights of the Owner and Architect under the Contract Documents with respect to the Work to be performed by the Subcontractor so that subcontracting thereof will not prejudice such rights, and shall allow to the Subcontractor, unless specifically provided otherwise in the subcontract agreement, the benefit of all rights, remedies, and redress against the Contractor that the Contractor, by the Contract Documents, has against the Owner. Where appropriate, the Contractor shall require each Subcontractor to enter into similar agreements with Sub-subcontractors. The Contractor shall make available to each proposed Subcontractor, prior to the execution of the subcontract agreement, copies of the Contract Documents to which the Subcontractor will be bound, and, upon written request of the Subcontractor, identify to the Subcontractor terms and conditions of the proposed subcontract agreement that may be at variance with the Contract Documents. Subcontractors will similarly make copies of applicable portions of such documents available to their respective proposed Subsubcontractors.

#### § 5.4 Contingent Assignment of Subcontracts

§ 5.4.1 Each subcontract agreement for a portion of the Work is assigned by the Contractor to the Owner, provided that

- assignment is effective only after termination of the Contract by the Owner for cause pursuant to .1 Section 14.2 and only for those subcontract agreements that the Owner accepts by notifying the Subcontractor and Contractor; and
- .2 assignment is subject to the prior rights of the surety, if any, obligated under bond relating to the Contract.

When the Owner accepts the assignment of a subcontract agreement, the Owner assumes the Contractor's rights and obligations under the subcontract.

§ 5.4.2 Upon such assignment, if the Work has been suspended for more than 30 days, the Subcontractor's compensation shall be equitably adjusted for increases in cost resulting from the suspension.

§ 5.4.3 Upon assignment to the Owner under this Section 5.4, the Owner may further assign the subcontract to a successor contractor or other entity. If the Owner assigns the subcontract to a successor contractor or other entity, the Owner shall nevertheless remain legally responsible for all of the successor contractor's obligations under the subcontract.

#### **ARTICLE 6** CONSTRUCTION BY OWNER OR BY SEPARATE CONTRACTORS

#### § 6.1 Owner's Right to Perform Construction and to Award Separate Contracts

§ 6.1.1 The term "Separate Contractor(s)" shall mean other contractors retained by the Owner under separate agreements. The Owner reserves the right to perform construction or operations related to the Project with the Owner's own forces, and with Separate Contractors retained under Conditions of the Contract substantially similar to those of this Contract, including those provisions of the Conditions of the Contract related to insurance and waiver of subrogation.

§ 6.1.2 When separate contracts are awarded for different portions of the Project or other construction or operations on the site, the term "Contractor" in the Contract Documents in each case shall mean the Contractor who executes each separate Owner-Contractor Agreement.

**§ 6.1.3** The Owner shall provide for coordination of the activities of the Owner's own forces and of each Separate Contractor with the Work of the Contractor, who shall cooperate with them. The Contractor shall participate with any Separate Contractors and the Owner in reviewing their construction schedules. The Contractor shall make any revisions to its construction schedule deemed necessary after a joint review and mutual agreement. The construction schedules shall then constitute the schedules to be used by the Contractor, Separate Contractors, and the Owner until subsequently revised.

**§ 6.1.4** Unless otherwise provided in the Contract Documents, when the Owner performs construction or operations related to the Project with the Owner's own forces or with Separate Contractors, the Owner or its Separate Contractors shall have the same obligations and rights that the Contractor has under the Conditions of the Contract, including, without excluding others, those stated in Article 3, this Article 6, and Articles 10, 11, and 12.

#### § 6.2 Mutual Responsibility

**§ 6.2.1** The Contractor shall afford the Owner and Separate Contractors reasonable opportunity for introduction and storage of their materials and equipment and performance of their activities, and shall connect and coordinate the Contractor's construction and operations with theirs as required by the Contract Documents.

**§ 6.2.2** If part of the Contractor's Work depends for proper execution or results upon construction or operations by the Owner or a Separate Contractor, the Contractor shall, prior to proceeding with that portion of the Work, promptly notify the Owner of apparent discrepancies or defects in the construction or operations by the Owner or Separate Contractor that would render it unsuitable for proper execution and results of the Contractor's Work. Failure of the Contractor to notify the Owner of apparent discrepancies or defects prior to proceeding with the Work shall constitute an acknowledgment that the Owner's or Separate Contractor's completed or partially completed construction is fit and proper to receive the Contractor's Work. The Contractor shall not be responsible for discrepancies or defects in the contractor that are not apparent.

**§ 6.2.3** The Contractor shall reimburse the Owner for costs the Owner incurs that are payable to a Separate Contractor because of the Contractor's delays, improperly timed activities or defective construction. The Owner shall be responsible to the Contractor for costs the Contractor incurs because of a Separate Contractor's delays, improperly timed activities, damage to the Work or defective construction.

**§ 6.2.4** The Contractor shall promptly remedy damage that the Contractor wrongfully causes to completed or partially completed construction or to property of the Owner or Separate Contractor as provided in Section 10.2.5.

**§ 6.2.5** The Owner and each Separate Contractor shall have the same responsibilities for cutting and patching as are described for the Contractor in Section 3.14.

**§ 6.2.6** The Contractor is obligated to comply with all Davis-Bacon and/or State Prevailing regulations if applicable, and shall inform all Subcontractors of this mandatory requirement. Strict compliance of the provisions of certified payrolls and monitoring of that compliance is a direct responsibility of the Contractor for each Subcontractor. Failure of the Contractor to monitor Davis-Bacon requirements including certified payroll compliance by Subcontractors, as evidenced by the Owner's review and written correction notices provided to the Contractor of non-compliance, will result in delay of progress payments to the Contractor by the Owner.

#### § 6.3 Owner's Right to Clean Up

If a dispute arises among the Contractor, Separate Contractors, and the Owner as to the responsibility under their respective contracts for maintaining the premises and surrounding area free from waste materials and rubbish, the Owner may clean up and the Owner will allocate the cost among those responsible.

#### ARTICLE 7 CHANGES IN THE WORK

#### § 7.1 General

§ 7.1.1

.1 The Owner anticipates that it will desire the Contractor to accomplish Work that was not able to be reasonably defined in sufficient detail during the solicitation for Bids for this Project. The

Contractor agrees to perform such Owner Directed Work in accordance with the Contract Documents.

- .2 A fixed sum has been determined by the Owner for each individual and separate Owner Directed Work Item. The total Contract Amount includes the lump sum total of all combined Owner Directed Work Items. It is at the Sole Discretion and Decision of the Owner to Authorize the Contractor to proceed with each individual Owner Directed Work Item. If any or all Owner Directed Work Items are determined to be excluded from the Work, the Owner will provide a Change Order to the Contractor to deduct those amounts from the Contract.
- .3 If any or all Owner Directed Work Items are authorized by the Owner to be completed. The Owner will issue an Owner Directed Work Order to the Contractor for that Work Item.
- .4 For each Owner Directed Work Order issued to the Owner, the Contractor shall provide a complete and detailed cost estimate for that item to the Owner. The Contractor's estimate shall be approved by the Owner, prior to the commencement of any Owner Directed Work. Adjustments to the Contract may be made as an additive or deductive Change Order as determined by the difference between the Owner Directed Work Item Allowance, the Final Approved Estimated Cost as submitted by the Contractor, and the final Analysis of the Cost as conducted by the Owner.
- .5 The Contractor shall provide a complete and accurate time and material account and reconciliation report to the Owner for each issued work authorization for each Owner Directed Work Item.
- .6 Owner Directed Work Items are defined in the Contract Documents.

**§ 7.1.1** Changes in the Work may be accomplished after execution of the Contract, and without invalidating the Contract, by Change Order, Construction Change Directive or order for a minor change in the Work, subject to the limitations stated in this Article 7 and elsewhere in the Contract Documents. All changes in the Work shall be completed for a Fixed Fee.

- .1 Overhead, Profit, and General Conditions
  - (a.) The allowed markup shall cover all indirect project costs, including but not limited to: project Overhead, Profit, and General Conditions
  - (b.) The Contractor shall be allowed a maximum of 14% Overhead, Profit, and General Conditions, on the cost of craft labor, equipment, small tools and materials for self-performed Change Order work.
  - (c.) The Contractor shall be allowed a maximum of 8% Overhead, Profit, and General Conditions on the cost of craft labor, equipment, small tools and materials for Subcontractor Change Order work. The Contractor is not allowed to take a profit on the profit of the Subcontractor, as stated in form HUD-5370, section 29.
  - (d.) A Subcontractor shall be allowed a maximum of 14% of the cost of craft labor, equipment, materials, and small tools for Overhead, Profit, and General Conditions, for performing self-performed Change Order work.
  - (e.) A Lower Tier Subcontractor shall be allowed a maximum of 14% of the cost of craft labor, equipment, materials, and small tools for Overhead, Profit, and General Conditions, for performing Change Order work.

§ 7.1.2 A Change Order shall be based upon agreement among the Owner and Contractor. A Construction Change Directive requires agreement by the Owner and may or may not be agreed to by the Contractor. An order for a minor change in the Work may be issued by the Owner.

§ 7.1.3 Changes in the Work shall be performed under applicable provisions of the Contract Documents. The Contractor shall proceed promptly with changes in the Work, unless otherwise provided in the Change Order, Construction Change Directive, or order for a minor change in the Work.

#### § 7.2 Change Orders

**§ 7.2.1** A Change Order is a written instrument prepared by the Owner and signed by the Owner and Contractor stating their agreement upon all of the following:

- .1 The change in the Work;
- .2 The amount of the adjustment, if any, in the Contract Sum; and
- .3 The extent of the adjustment, if any, in the Contract Time.

#### § 7.3 Construction Change Directives § 7.3.1

{426/612.052/02533547-2} IAIA Document A201™ - 2017. Copyright © 1911, 1915, 1918, 1925, 1937, 1951, 1958, 1961, 1963, 1970, 1976, 1977, 1997, 2007 and 2017 by The American Institute of Architects. All rights reserved. WARNING: This AIA® Document is protected by U.S. Copyright Law and International Treaties. Unauthorized reproduction or distribution of this AIA® Document, or any portion of it, may result in severe civil and criminal penalties, and will be prosecuted to the maximum extent possible under the law. This draft was produced by AIA software at 18:17:19 on 06/29/2018 under Order No.5266129296 which expires on 06/07/2019, and is not for resale. User Notes: (1936282232)

A Construction Change Directive shall be provided as stipulated by the Owner and in accordance with the King County Housing Authority Change Order Request documents (COR) per Exhibit as designated in Document A101-2017, Article 9.1.7.2. The COR is a written order prepared by the Owner and signed by the Owner and upon Owner's request, by the Architect, directing a change in the Work prior to agreement on adjustment, if any, in the Contract Sum or Contract Time, or both. The Owner may by Construction Change Directive, without invalidating the Contract, order changes in the Work within the general scope of the Contract consisting of additions, deletions or other revisions, the Contract Sum and Contract Time being adjusted accordingly.

§ 7.3.2 A Construction Change Directive shall be used in the absence of total agreement on the terms of a Change Order. The Owner's Change Order Request / Change Order Approval Form (COR/COA) per Exhibit as designated in Contract Document A101-2017, Article 9.1.7.2, including the General Contractor Breakdown Summary (GC-COR) Exhibit, and the Subcontractor Breakdown Summary (SC-COR) Exhibit, shall be used by the Contractor for all construction change directives.

§ 7.3.3 If the Construction Change Directive provides for an adjustment to the Contract Sum, the adjustment shall be based on one of the following methods:

- .1 Mutual acceptance of a lump sum properly itemized and supported by sufficient substantiating data to permit evaluation;
- .2 Unit prices stated in the Contract Documents or subsequently agreed upon;
- .3 Cost to be determined in a manner agreed upon by the parties and a mutually acceptable fixed or percentage fee; or
- .4 As provided in Section 7.3.4.

**§ 7.3.4** If the Contractor does not respond promptly or disagrees with the method for adjustment in the Contract Sum, the Owner shall determine the adjustment on the basis of reasonable expenditures and savings of those performing the Work attributable to the change, including, in case of an increase in the Contract Sum, an amount for overhead and profit as set forth in the Agreement, or if no such amount is set forth in the Agreement, a reasonable amount. In such case, and also under Section 7.3.3.3, the Contractor shall keep and present, in such form as the Owner may prescribe, an itemized accounting together with appropriate supporting data. Unless otherwise provided in the Contract Documents, costs for the purposes of this Section 7.3.4 shall be limited to the following:

- .1 Costs of labor, including applicable payroll taxes, fringe benefits required by agreement or custom, workers' compensation insurance, and other employee costs approved by the Owner;
- .2 Costs of materials, supplies, and equipment, including cost of transportation, whether incorporated or consumed;
- .3 Rental costs of machinery and equipment, exclusive of hand tools, whether rented from the Contractor or others;
- .4 Costs of premiums for all bonds and insurance, permit fees, and sales, use, or similar taxes, directly related to the change; and
- .5 Costs of supervision and field office personnel directly attributable to the change.

§ 7.3.5 If the Contractor disagrees with the adjustment in the Contract Time, the Contractor may make a Claim in accordance with applicable provisions of Article 15.

**§ 7.3.6** Upon receipt of a Construction Change Directive, the Contractor shall promptly proceed with the change in the Work involved and advise the Owner of the Contractor's agreement or disagreement with the method, if any, provided in the Construction Change Directive for determining the proposed adjustment in the Contract Sum or Contract Time.

§ 7.3.7 A Construction Change Directive signed by the Contractor indicates the Contractor's agreement therewith, including adjustment in Contract Sum and Contract Time or the method for determining them. Such agreement shall be effective immediately and shall be recorded as a Change Order.

**§ 7.3.8** The amount of credit to be allowed by the Contractor to the Owner for a deletion or change that results in a net decrease in the Contract Sum shall be actual net cost as confirmed by the Owner. When both additions and credits covering related Work or substitutions are involved in a change, the allowance for overhead and profit shall be figured on the basis of net increase, if any, with respect to that change.

**§ 7.3.9** Pending final determination of the total cost of a Construction Change Directive to the Owner, the Contractor may request payment for Work completed under the Construction Change Directive in Applications for Payment. The Owner will make an interim determination for purposes of monthly certification for payment for those costs and certify for payment the amount that the Owner determines to be reasonably justified. The Owner's interim determination of cost shall adjust the Contract Sum on the same basis as a Change Order, subject to the right of either party to disagree and assert a Claim in accordance with Article 15.

§ 7.3.10 When the Owner and Contractor agree with a determination made concerning the adjustments in the Contract Sum and Contract Time, or otherwise reach agreement upon the adjustments, such agreement shall be effective immediately and the Owner will prepare a Change Order. Change Orders may be issued for all or any part of a Construction Change Directive.

#### § 7.4 Minor Changes in the Work

The Architect may order minor changes in the Work that are consistent with the intent of the Contract Documents and do not involve an adjustment in the Contract Sum or an extension of the Contract Time. The Architect's order for minor changes shall be in writing. If the Contractor believes that the proposed minor change in the Work will affect the Contract Sum or Contract Time, the Contractor shall notify the Architect and shall not proceed to implement the change in the Work. If the Contractor performs the Work set forth in the Architect's order for a minor change without prior notice to the Architect that such change will affect the Contract Sum or Contract Time, the Contractor waives any adjustment to the Contract Sum or extension of the Contract Time.

## ARTICLE 8 TIME

#### § 8.1 Definitions

§ 8.1.1 Unless otherwise provided, Contract Time is the period of time, including authorized adjustments, allotted in the Contract Documents for Substantial Completion of the Work.

§ 8.1.2 The date of commencement of the Work is the date established in the Agreement.

§ 8.1.3 The date of Substantial Completion is the date certified by the Owner in accordance with Section 9.8.

§ 8.1.4 The term "day" as used in the Contract Documents shall mean calendar day unless otherwise specifically defined.

#### § 8.2 Progress and Completion

**§ 8.2.1** Time limits stated in the Contract Documents are of the essence of the Contract. By executing the Agreement, the Contractor confirms that the Contract Time is a reasonable period for performing the Work.

**§ 8.2.2** The Contractor shall not knowingly, except by agreement or instruction of the Owner in writing, commence the Work prior to the effective date of insurance required to be furnished by the Contractor and Owner.

**§ 8.2.3** The Contractor shall proceed expeditiously with adequate forces and shall achieve Substantial Completion within the Contract Time.

#### § 8.3 Delays and Extensions of Time

**§ 8.3.1** If the Contractor is delayed at any time in the commencement or progress of the Work by (1) an act or neglect of the Owner or Architect, of an employee of either, or of a Separate Contractor; (2) by changes ordered in the Work; (3) by labor disputes, fire, unusual delay in deliveries, unavoidable casualties, adverse weather conditions documented in accordance with Section 15.1.6.2, or other causes beyond the Contractor's control; (4) by delay authorized by the Owner pending mediation and binding dispute resolution; or (5) by other causes that the Contractor asserts, and the Owner determines, justify delay, then the Contract Time shall be extended for such reasonable time as the Owner may determine.

§ 8.3.2 Claims relating to time shall be made in accordance with applicable provisions of Article 15.

**§ 8.3.3** This Section 8.3 does not preclude recovery of damages for delay by either party under other provisions of the Contract Documents.

#### ARTICLE 9 PAYMENTS AND COMPLETION

#### § 9.1 Contract Sum

§ 9.1.1 The Contract Sum is stated in the Agreement and, including authorized adjustments, is the total amount payable by the Owner to the Contractor for performance of the Work under the Contract Documents.

**§ 9.1.2** If unit prices are stated in the Contract Documents or subsequently agreed upon, and if quantities originally contemplated are materially changed so that application of such unit prices to the actual quantities causes substantial inequity to the Owner or Contractor, the applicable unit prices shall be equitably adjusted.

#### § 9.2 Schedule of Values

Where the Contract is based on a stipulated sum or Guaranteed Maximum Price, the Contractor shall submit a schedule of values to the Owner before the first Application for Payment, allocating the entire Contract Sum to the various portions of the Work. The schedule of values shall be prepared in the form, and supported by the data to substantiate its accuracy, required by the Owner. This schedule shall be used as a basis for reviewing the Contractor's Applications for Payment. Any changes to the schedule of values shall be submitted to the Owner and supported by such data to substantiate its accuracy as the Owner may require, and unless objected to by the Owner, shall be used as a basis for reviewing the Contractor's subsequent Applications for Payment.

#### § 9.3 Applications for Payment

**§ 9.3.1** At least ten days before the date established for each progress payment, the Contractor shall submit to the Owner an itemized Application for Payment using AIA Form G701 and AIA Form G702 and in accordance with Article 5 of A101-2017 prepared in accordance with the schedule of values, if required under Section 9.2, for completed portions of the Work. The application shall be notarized, if required, and supported by all data substantiating the Contractor's right to payment that the Owner require, such as copies of requisitions, and releases and waivers of liens from Subcontractors and suppliers, and shall reflect retainage if provided for in the Contract Documents.

**§ 9.3.1.1** As provided in Section 7.3.9, such applications may include requests for payment on account of changes in the Work that have been properly authorized by Construction Change Directives.

§ 9.3.1.2 Applications for Payment shall not include requests for payment for portions of the Work for which the Contractor does not intend to pay a Subcontractor or supplier, unless such Work has been performed by others whom the Contractor intends to pay.

**§ 9.3.2** Unless otherwise provided in the Contract Documents, payments shall be made on account of materials and equipment delivered and suitably stored at the site for subsequent incorporation in the Work. If approved in advance by the Owner, payment may similarly be made for materials and equipment suitably stored off the site at a location agreed upon in writing. Payment for materials and equipment stored on or off the site shall be conditioned upon compliance by the Contractor with procedures satisfactory to the Owner to establish the Owner's title to such materials and equipment or otherwise protect the Owner's interest, and shall include the costs of applicable insurance, storage, and transportation to the site, for such materials and equipment stored off the site.

**§ 9.3.3** The Contractor warrants that title to all Work covered by an Application for Payment will pass to the Owner no later than the time of payment. The Contractor further warrants that upon submittal of an Application for Payment all Work for which Certificates for Payment have been previously issued and payments received from the Owner shall, to the best of the Contractor's knowledge, information, and belief, be free and clear of liens, claims, security interests, or encumbrances, in favor of the Contractor, Subcontractors, suppliers, or other persons or entities that provided labor, materials, and equipment relating to the Work.

#### § 9.4 Certificates for Payment

**§ 9.4.1** The Architect will, within seven days after receipt of the Contractor's Application for Payment, either (1) issue to the Owner a Certificate for Payment in the full amount of the Application for Payment, with a copy to the Contractor; or (2) issue to the Owner a Certificate for Payment for such amount as the Architect determines is properly due, and notify the Contractor and Owner of the Architect's reasons for withholding certification in part as provided in Section 9.5.1; or (3) withhold certification of the entire Application for Payment, and notify the Contractor and Owner of the Architect's reason for withholding certification in Section 9.5.1.

{426/612.052/02533547-2} AIA Document A201<sup>™</sup> - 2017. Copyright © 1911, 1915, 1918, 1925, 1937, 1951, 1958, 1961, 1963, 1966, 1970, 1976, 1987, 1997, 2007 and 2017 by The American Institute of Architects. All rights reserved. WANNING: This AIA® Document is protected by U.S. Copyright Law and International Treaties. Unauthorized reproduction or distribution of this AIA® Document, or any portion of it, may result in severe civil and criminal penalties, and will be prosecuted to the maximum extent possible under the law. This draft was produced by AIA software at 18:17:19 on 06/29/2018 under Order No.5266129296 which expires on 06/07/2019, and is not for resale. (1936282232) **§ 9.4.2** The issuance of a Certificate for Payment will constitute a representation by the Owner, based on the Owner's evaluation of the Work and the data in the Application for Payment, that, to the best of the Owner's knowledge, information, and belief, the Work has progressed to the point indicated, the quality of the Work is in accordance with the Contract Documents, and that the Contractor is entitled to payment in the amount certified. The foregoing representations are subject to an evaluation of the Work for conformance with the Contract Documents upon Substantial Completion, to results of subsequent tests and inspections, to correction of minor deviations from the Contract Documents prior to completion, and to specific qualifications expressed by the Owner. However, the issuance of a Certificate for Payment will not be a representation that the Owner has (1) made exhaustive or continuous on-site inspections to check the quality or quantity of the Work; (2) reviewed construction means, methods, techniques, sequences, or procedures; (3) reviewed copies of requisitions received from Subcontractors and suppliers and other data requested by the Owner to substantiate the Contractor's right to payment; or (4) made examination to ascertain how or for what purpose the Contractor has used money previously paid on account of the Contract Sum.

#### § 9.5 Decisions to Withhold Certification

**§ 9.5.1** The Owner may withhold Payment in whole or in part, to the extent reasonably necessary to protect the Owner, if in the Owner's opinion the representations to the Owner required by Section 9.4.2 cannot be made. If the Owner is unable to certify payment in the amount of the Application, the Owner will notify the Contractor as provided in Section 9.4.1. If the Contractor and Owner cannot agree on a revised amount, the Owner will promptly release Payment for the amount for which the Owner is able to make such representations. The Owner may also withhold a Certificate for Payment or, because of subsequently discovered evidence, may nullify the whole or a part of a Payment previously issued, to such extent as may be necessary in the Owner's opinion to protect the Owner from loss for which the Contractor is responsible, including loss resulting from acts and omissions described in Section 3.3.2, because of

- .1 defective Work not remedied;
- .2 third party claims filed or reasonable evidence indicating probable filing of such claims, unless security acceptable to the Owner is provided by the Contractor;
- .3 failure of the Contractor to make payments properly to Subcontractors or suppliers for labor, materials or equipment;
- .4 reasonable evidence that the Work cannot be completed for the unpaid balance of the Contract Sum;
- .5 damage to the Owner or a Separate Contractor;
- .6 reasonable evidence that the Work will not be completed within the Contract Time, and that the unpaid balance would not be adequate to cover actual or liquidated damages for the anticipated delay; or
- .7 repeated failure to carry out the Work in accordance with the Contract Documents.

**§ 9.5.2** When either party disputes the Architect's decision regarding a Certificate for Payment under Section 9.5.1, in whole or in part, that party may submit a Claim in accordance with Article 15.

**§ 9.5.3** When the reasons for withholding certification are removed, approval will be made for amounts previously withheld.

§ 9.5.4 If the Owner withholds payment under Section 9.5.1.3, the Owner may, at its sole option, issue joint checks to the Contractor and to any Subcontractor or supplier to whom the Contractor failed to make payment for Work properly performed or material or equipment suitably delivered. If the Owner makes payments by joint check, the Owner shall notify and the Contractor shall reflect such payment on its next Application for Payment.

#### § 9.6 Progress Payments

§ 9.6.1 After the Owner has issued an Application for Payment, the Owner shall make payment in the manner and within the time provided in the Contract Documents.

§ 9.6.2 The Contractor shall pay each Subcontractor, no later than seven days after receipt of payment from the Owner, the amount to which the Subcontractor is entitled, reflecting percentages actually retained from payments to the Contractor on account of the Subcontractor's portion of the Work. The Contractor shall, by appropriate agreement with each Subcontractor, require each Subcontractor to make payments to Sub-subcontractors in a similar manner.

**§ 9.6.3** The Owner will, on request, furnish to a Subcontractor, if practicable, information regarding percentages of completion or amounts applied for by the Contractor and action taken thereon by the Owner on account of portions of the Work done by such Subcontractor.

**§ 9.6.4** The Owner has the right to request written evidence from the Contractor that the Contractor has properly paid Subcontractors and suppliers amounts paid by the Owner to the Contractor for subcontracted Work. If the Contractor fails to furnish such evidence within seven days, the Owner shall have the right to contact Subcontractors and suppliers to ascertain whether they have been properly paid. The Owner shall have an obligation to pay, or to see to the payment of money to, a Subcontractor or supplier, except as may otherwise be required by law.

**§ 9.6.5** The Contractor's payments to suppliers shall be treated in a manner similar to that provided in Sections 9.6.2, 9.6.3 and 9.6.4.

**§ 9.6.6** A Certificate for Payment, a progress payment, or partial or entire use or occupancy of the Project by the Owner shall not constitute acceptance of Work not in accordance with the Contract Documents.

**§ 9.6.7** Unless the Contractor provides the Owner with a payment bond in the full penal sum of the Contract Sum, payments received by the Contractor for Work properly performed by Subcontractors or provided by suppliers shall be held by the Contractor for those Subcontractors or suppliers who performed Work or furnished materials, or both, under contract with the Contractor for which payment was made by the Owner. Nothing contained herein shall require money to be placed in a separate account and not commingled with money of the Contractor, create any fiduciary liability or tort liability on the part of the Contractor for breach of trust, or entitle any person or entity to an award of punitive damages against the Contractor for breach of the requirements of this provision.

**§ 9.6.8** Provided the Owner has fulfilled its payment obligations under the Contract Documents, the Contractor shall defend and indemnify the Owner from all loss, liability, damage or expense, including reasonable attorney's fees and litigation expenses, arising out of any lien claim or other claim for payment by any Subcontractor or supplier of any tier. Upon receipt of notice of a lien claim or other claim for payment, the Owner shall notify the Contractor. If approved by the applicable court, when required, the Contractor may substitute a surety bond for the property against which the lien or other claim for payment has been asserted.

#### § 9.7 Failure of Payment

If the Owner does not issue a Certificate for Payment, through no fault of the Contractor, within seven days after receipt of the Contractor's Application for Payment, or if the Owner does not pay the Contractor within seven days after the date established in the Contract Documents, the amount certified by the Owner or awarded by binding dispute resolution, then the Contractor may, upon seven additional days' notice to the Owner, stop the Work until payment of the amount owing has been received. The Contractor Time shall be extended appropriately and the Contract Sum shall be increased by the amount of the Contractor's reasonable costs of shutdown, delay and start-up, plus interest as provided for in the Contract Documents.

#### § 9.8 Substantial Completion

§ 9.8.1 Substantial Completion is the stage in the progress of the Work when the Work or designated portion thereof is sufficiently complete in accordance with the Contract Documents so that the Owner can occupy or utilize the Work for its intended use.

**§ 9.8.2** When the Contractor considers that the Work, or a portion thereof which the Owner agrees to accept separately, is substantially complete, the Contractor shall prepare and submit to the Owner a comprehensive list of items to be completed or corrected prior to final payment. Failure to include an item on such list does not alter the responsibility of the Contractor to complete all Work in accordance with the Contract Documents.

**§ 9.8.3** Upon receipt of the Contractor's list, the Owner will make an inspection to determine whether the Work or designated portion thereof is substantially complete. If the Owner's inspection discloses any item, whether or not included on the Contractor's list, which is not sufficiently complete in accordance with the Contract Documents so that the Owner can occupy or utilize the Work or designated portion thereof for its intended use, the Contractor shall, before issuance of the Certificate of Substantial Completion, complete or correct such item upon notification by the Owner. In such case, the Contractor shall then submit a request for another inspection by the Owner to determine Substantial Completion.

**§ 9.8.4** When the Work or designated portion thereof is substantially complete, the Owner will prepare a Certificate of Substantial Completion that shall establish the date of Substantial Completion; establish responsibilities of the Owner and Contractor for security, maintenance, heat, utilities, damage to the Work and insurance; and fix the time within which the Contractor shall finish all items on the list accompanying the Certificate. Warranties required by the Contract Documents shall commence on the date of Substantial Completion of the Work or designated portion thereof unless otherwise provided in the Certificate of Substantial Completion.

**§ 9.8.5** The Certificate of Substantial Completion shall be submitted to the Contractor for written acceptance of responsibilities assigned in the Certificate. Upon such acceptance, and consent of surety if any, the Owner shall make payment of retainage applying to the Work or designated portion thereof. Such payment shall be adjusted for Work that is incomplete or not in accordance with the requirements of the Contract Documents.

#### § 9.9 Partial Occupancy or Use

**§ 9.9.1** The Owner may occupy or use any completed or partially completed portion of the Work at any stage when such portion is designated by separate agreement with the Contractor, provided such occupancy or use is consented to by the insurer and authorized by public authorities having jurisdiction over the Project. Such partial occupancy or use may commence whether or not the portion is substantially complete, provided the Owner and Contractor have accepted in writing the responsibilities assigned to each of them for payments, retainage, if any, security, maintenance, heat, utilities, damage to the Work and insurance, and have agreed in writing concerning the period for correction of the Work and commencement of warranties required by the Contract Documents. When the Contractor considers a portion substantially complete, the Contractor shall prepare and submit a list to the Owner as provided under Section 9.8.2. Consent of the Contractor to partial occupancy or use shall not be unreasonably withheld. The stage of the progress of the Work shall be determined by written agreement between the Owner and Contractor.

§ 9.9.2 Immediately prior to such partial occupancy or use, the Owner and Contractor shall jointly inspect the area to be occupied or portion of the Work to be used in order to determine and record the condition of the Work.

§ 9.9.3 Unless otherwise agreed upon, partial occupancy or use of a portion or portions of the Work shall not constitute acceptance of Work not complying with the requirements of the Contract Documents.

#### § 9.10 Final Completion and Final Payment

§ 9.10.1 Upon receipt of the Contractor's notice that the Work is ready for final inspection and acceptance and upon receipt of a final Application for Payment, the Owner will promptly make such inspection. When the Owner finds the Work acceptable under the Contract Documents and the Contract fully performed, the Owner will promptly notify the Contractor that to the best of the Owner's knowledge, information and belief, and on the basis of the Owner's on-site visits and inspections, the Work has been completed in accordance with the Contract Documents and that the entire balance found to be due the Contractor and noted in the final Application for Payment is due and payable. The Owner's acceptance will constitute a further representation that conditions listed in Section 9.10.2 as precedent to the Contractor's being entitled to final payment have been fulfilled.

**§ 9.10.2** Neither final payment nor any remaining retained percentage shall become due until the Contractor submits to the Owner (1) an affidavit that payrolls, bills for materials and equipment, and other indebtedness connected with the Work for which the Owner or the Owner's property might be responsible or encumbered (less amounts withheld by Owner) have been paid or otherwise satisfied, (2) a certificate evidencing that insurance required by the Contract Documents to remain in force after final payment is currently in effect, (3) a written statement that the Contractor knows of no reason that the insurance will not be renewable to cover the period required by the Contract Documents, (4) consent of surety, if any, to final payment, (5) documentation of any special warranties, such as manufacturers' warranties or specific Subcontractor warranties, and (6) if required by the Owner, other data establishing payment or satisfaction of obligations, such as receipts and releases and waivers of liens, claims, security interests, or encumbrances arising out of the Contract, to the extent and in such form as may be designated by the Owner. If a Subcontractor refuses to furnish a release or waiver required by the Owner, the Contractor may furnish a bond satisfactory to the Owner to indemnify the Owner against such lien, claim, security interest, or encumbrance, including all costs and reasonable attorneys' fees.

§ 9.10.3 If, after Substantial Completion of the Work, final completion thereof is materially delayed through no fault of the Contractor or by issuance of Change Orders affecting final completion, the Owner shall, upon application by

{426/612.052/02533547-2} IAIA Document A201™ - 2017. Copyright © 1911, 1915, 1918, 1925, 1937, 1951, 1958, 1961, 1963, 1966, 1970, 1976, 1987, 1997, 2007 and 2017 by The American Institute of Architects. All rights reserved. WARNING: This AIA® Document is protected by U.S. Copyright Law and International Treaties. Unauthorized reproduction or distribution of this AIA® Document, or any portion of it, may result in severe civil and criminal penalties, and will be prosecuted to the maximum extent possible under the law. This draft was produced by AIA software at 18:17:19 on 06/29/2018 under Order No.5266129296 which expires on 06/07/2019, and is not for resale. User Notes: (1936282232)

the Contractor and certification by the Owner, and without terminating the Contract, make payment of the balance due for that portion of the Work fully completed, corrected, and accepted. If the remaining balance for Work not fully completed or corrected is less than retainage stipulated in the Contract Documents, and if bonds have been furnished, the written consent of the surety to payment of the balance due for that portion of the Work fully completed and accepted shall be submitted by the Contractor to the Owner prior to certification of such payment. Such payment shall be made under terms and conditions governing final payment, except that it shall not constitute a waiver of Claims.

§ 9.10.4 The making of final payment shall constitute a waiver of Claims by the Owner except those arising from

- .1 liens, Claims, security interests, or encumbrances arising out of the Contract and unsettled;
- .2 failure of the Work to comply with the requirements of the Contract Documents;
- .3 terms of special warranties required by the Contract Documents; or
- .4 audits performed by the Owner, if permitted by the Contract Documents, after final payment.

§ 9.10.5 Acceptance of final payment by the Contractor, a Subcontractor, or a supplier, shall constitute a waiver of claims by that payee except those previously made in writing and identified by that payee as unsettled at the time of final Application for Payment.

#### PROTECTION OF PERSONS AND PROPERTY ARTICLE 10

#### § 10.1 Safety Precautions and Programs

The Contractor shall be responsible for initiating, maintaining, and supervising all safety precautions and programs in connection with the performance of the Contract.

#### § 10.2 Safety of Persons and Property

§ 10.2.1 The Contractor shall take reasonable precautions for safety of, and shall provide reasonable protection to prevent damage, injury, or loss to

- .1 employees on the Work and other persons who may be affected thereby;
- .2 the Work and materials and equipment to be incorporated therein, whether in storage on or off the site, under care, custody, or control of the Contractor, a Subcontractor, or a Sub-subcontractor; and
- .3 other property at the site or adjacent thereto, such as trees, shrubs, lawns, walks, pavements, roadways, structures, and utilities not designated for removal, relocation, or replacement in the course of construction.

§ 10.2.2 The Contractor shall comply with, and give notices required by applicable laws, statutes, ordinances, codes, rules and regulations, and lawful orders of public authorities, bearing on safety of persons or property or their protection from damage, injury, or loss.

§ 10.2.3 The Contractor shall implement, erect, and maintain, as required by existing conditions and performance of the Contract, reasonable safeguards for safety and protection, including posting danger signs and other warnings against hazards; promulgating safety regulations; and notifying the owners and users of adjacent sites and utilities of the safeguards.

§ 10.2.4 When use or storage of explosives or other hazardous materials or equipment, or unusual methods are necessary for execution of the Work, the Contractor shall exercise utmost care and carry on such activities under supervision of properly qualified personnel.

§ 10.2.5 The Contractor shall promptly remedy damage and loss (other than damage or loss insured under property insurance required by the Contract Documents) to property referred to in Sections 10.2.1.2 and 10.2.1.3 caused in whole or in part by the Contractor, a Subcontractor, a Sub-subcontractor, or anyone directly or indirectly employed by any of them, or by anyone for whose acts they may be liable and for which the Contractor is responsible under Sections 10.2.1.2 and 10.2.1.3. The Contractor may make a Claim for the cost to remedy the damage or loss to the extent such damage or loss is attributable to acts or omissions of the Owner or Architect or anyone directly or indirectly employed by either of them, or by anyone for whose acts either of them may be liable, and not attributable to the fault or negligence of the Contractor. The foregoing obligations of the Contractor are in addition to the Contractor's obligations under Section 3.18.

**§ 10.2.6** The Contractor shall designate a responsible member of the Contractor's organization at the site whose duty shall be the prevention of accidents. This person shall be the Contractor's superintendent unless otherwise designated by the Contractor in writing to the Owner.

**§ 10.2.7** The Contractor shall not permit any part of the construction or site to be loaded so as to cause damage or create an unsafe condition.

#### § 10.2.8 Injury or Damage to Person or Property

If either party suffers injury or damage to person or property because of an act or omission of the other party, or of others for whose acts such party is legally responsible, notice of the injury or damage, whether or not insured, shall be given to the other party within a reasonable time not exceeding 21 days after discovery. The notice shall provide sufficient detail to enable the other party to investigate the matter.

#### § 10.3 Hazardous Materials and Substances

**§ 10.3.1** The Contractor is responsible for compliance with any requirements included in the Contract Documents regarding hazardous materials or substances. If the Contractor encounters a hazardous material or substance not addressed in the Contract Documents and if reasonable precautions will be inadequate to prevent foreseeable bodily injury or death to persons resulting from a material or substance, including but not limited to asbestos or polychlorinated biphenyl (PCB), encountered on the site by the Contractor, the Contractor shall, upon recognizing the condition, immediately stop Work in the affected area and notify the Owner of the condition.

**§ 10.3.2** Upon receipt of the Contractor's notice, the Owner shall obtain the services of a licensed laboratory to verify the presence or absence of the material or substance reported by the Contractor and, in the event such material or substance is found to be present, to cause it to be rendered harmless. Unless otherwise required by the Contract Documents, the Owner shall furnish in writing to the Contractor the names and qualifications of persons or entities who are to perform tests verifying the presence or absence of the material or substance or who are to perform the task of removal or safe containment of the material or substance. The Contractor will promptly reply to the Owner in writing stating whether or not there is reasonable objection to the persons or entities proposed by the Owner. If the Contractor has an objection to a person or entity proposed by the Owner, the Owner shall propose another to whom the Contractor has no reasonable objection. When the material or substance has been rendered harmless, Work in the affected area shall resume upon written agreement of the Owner and Contractor. By Change Order, the Contract Time shall be extended appropriately and the Contract Sum shall be increased by the amount of the Contractor's reasonable additional costs of shutdown, delay, and start-up.

**§ 10.3.3** To the fullest extent permitted by law, the Owner shall indemnify and hold harmless the Contractor, Subcontractors, Architect, Architect's consultants, and agents and employees of any of them from and against claims, damages, losses, and expenses, including but not limited to attorneys' fees, arising out of or resulting from performance of the Work in the affected area if in fact the material or substance presents the risk of bodily injury or death as described in Section 10.3.1 and has not been rendered harmless, provided that such claim, damage, loss, or expense is attributable to bodily injury, sickness, disease or death, or to injury to or destruction of tangible property (other than the Work itself), except to the extent that such damage, loss, or expense is due to the fault or negligence of the party seeking indemnity.

§ 10.3.4 The Owner shall not be responsible under this Section 10.3 for hazardous materials or substances the Contractor brings to the site unless such materials or substances are required by the Contract Documents. The Owner shall be responsible for hazardous materials or substances required by the Contract Documents, except to the extent of the Contractor's fault or negligence in the use and handling of such materials or substances.

§ 10.3.5 The Contractor shall reimburse the Owner for the cost and expense the Owner incurs (1) for remediation of hazardous materials or substances the Contractor brings to the site and negligently handles, or (2) where the Contractor fails to perform its obligations under Section 10.3.1, except to the extent that the cost and expense are due to the Owner's fault or negligence.

**§ 10.3.6** If, without negligence on the part of the Contractor, the Contractor is held liable by a government agency for the cost of remediation of a hazardous material or substance solely by reason of performing Work as required by the Contract Documents, the Owner shall reimburse the Contractor for all cost and expense thereby incurred.

#### § 10.4 Emergencies

In an emergency affecting safety of persons or property, the Contractor shall act, at the Contractor's discretion, to prevent threatened damage, injury, or loss. Additional compensation or extension of time claimed by the Contractor on account of an emergency shall be determined as provided in Article 15 and Article 7.

#### ARTICLE 11 INSURANCE AND BONDS

#### § 11.1 Contractor's Insurance and Bonds

**§ 11.1.1** The Contractor shall purchase and maintain insurance of the types and limits of liability, containing the endorsements, and subject to the terms and conditions, as described in the Agreement or elsewhere in the Contract Documents. The Contractor shall purchase and maintain the required insurance from an insurance company or insurance companies lawfully authorized to issue insurance in the jurisdiction where the Project is located. The Owner, Architect, and Architect's consultants shall be named as additional insureds under the Contractor's commercial general liability policy or as otherwise described in the Contract Documents.

§ 11.1.2 The Contractor shall provide surety bonds of the types, for such penal sums, and subject to such terms and conditions as required by the Contract Documents. The Contractor shall purchase and maintain the required bonds from a company or companies lawfully authorized to issue surety bonds in the jurisdiction where the Project is located.

**§ 11.1.3** Upon the request of any person or entity appearing to be a potential beneficiary of bonds covering payment of obligations arising under the Contract, the Contractor shall promptly furnish a copy of the bonds or shall authorize a copy to be furnished.

**§** 11.1.4 Notice of Cancellation or Expiration of Contractor's Required Insurance. Within three (3) business days of the date the Contractor becomes aware of an impending or actual cancellation or expiration of any insurance required by the Contract Documents, the Contractor shall provide notice to the Owner of such impending or actual cancellation or expiration. Upon receipt of notice from the Contractor, the Owner shall, unless the lapse in coverage arises from an act or omission of the Owner, have the right to stop the Work until the lapse in coverage has been cured by the procurement of replacement coverage by the Contractor. The furnishing of notice by the Contractor shall not relieve the Contractor of any contractual obligation to provide any required coverage.

#### § 11.2 Owner's Insurance

§ 11.2.1 The Owner shall purchase and maintain insurance of the types and limits of liability, containing the endorsements, and subject to the terms and conditions, as described in the Agreement or elsewhere in the Contract Documents. The Owner shall purchase and maintain the required insurance from an insurance company or insurance companies lawfully authorized to issue insurance in the jurisdiction where the Project is located.

**§ 11.2.2 Failure to Purchase Required Property Insurance.** If the Owner fails to purchase and maintain the required property insurance, with all of the coverages and in the amounts described in the Agreement or elsewhere in the Contract Documents, the Owner shall inform the Contractor in writing prior to commencement of the Work. Upon receipt of notice from the Owner, the Contractor may delay commencement of the Work and may obtain insurance that will protect the interests of the Contractor, Subcontractors, and Sub-Subcontractors in the Work. When the failure to provide coverage has been cured or resolved, the Contract Sum and Contract Time shall be equitably adjusted. In the event the Owner fails to procure coverage, the Owner waives all rights against the Contractor, Subcontractors, and Sub-subcontractors, and Sub-subcontractors to the extent the loss to the Owner would have been covered by the insurance to have been procured by the Owner. The cost of the insurance shall be charged to the Owner by a Change Order. If the Owner does not provide written notice, and the Contractor is damaged by the failure or neglect of the Owner to purchase or maintain the required insurance, the Owner shall reimburse the Contractor for all reasonable costs and damages attributable thereto.

§ 11.2.3 Notice of Cancellation or Expiration of Owner's Required Property Insurance. Within three (3) business days of the date the Owner becomes aware of an impending or actual cancellation or expiration of any property insurance required by the Contract Documents, the Owner shall provide notice to the Contractor of such impending or actual cancellation or expiration. Unless the lapse in coverage arises from an act or omission of the Contractor: (1) the Contractor, upon receipt of notice from the Owner, shall have the right to stop the Work until the lapse in coverage has been cured by the procurement of replacement coverage by either the Owner or the Contractor; (2) the Contract Time and Contract Sum shall be equitably adjusted; and (3) the Owner waives all rights against the Contractor, Subcontractors to the extent any loss to the Owner would have been coverage, the cost of the

insurance shall be charged to the Owner by an appropriate Change Order. The furnishing of notice by the Owner shall not relieve the Owner of any contractual obligation to provide required insurance.

#### § 11.3 Waivers of Subrogation

§ 11.3.1 The Owner and Contractor waive all rights against (1) each other and any of their subcontractors, subsubcontractors, agents, and employees, each of the other; (2) the Architect and Architect's consultants; and (3) Separate Contractors, if any, and any of their subcontractors, sub-subcontractors, agents, and employees, for damages caused by fire, or other causes of loss, to the extent those losses are covered by property insurance required by the Agreement or other property insurance applicable to the Project, except such rights as they have to proceeds of such insurance. The Owner or Contractor, as appropriate, shall require similar written waivers in favor of the individuals and entities identified above from the Architect, Architect's consultants, Separate Contractors, subcontractors, and sub-subcontractors. The policies of insurance purchased and maintained by each person or entity agreeing to waive claims pursuant to this section 11.3.1 shall not prohibit this waiver of subrogation. This waiver of subrogation shall be effective as to a person or entity (1) even though that person or entity would otherwise have a duty of indemnification, contractual or otherwise, (2) even though that person or entity did not pay the insurance premium directly or indirectly, or (3) whether or not the person or entity had an insurable interest in the damaged property.

§ 11.3.2 If during the Project construction period the Owner insures properties, real or personal or both, at or adjacent to the site by property insurance under policies separate from those insuring the Project, or if after final payment property insurance is to be provided on the completed Project through a policy or policies other than those insuring the Project during the construction period, to the extent permissible by such policies, the Owner waives all rights in accordance with the terms of Section 11.3.1 for damages caused by fire or other causes of loss covered by this separate property insurance.

#### § 11.4 Loss of Use, Business Interruption, and Delay in Completion Insurance

The Owner, at the Owner's option, may purchase and maintain insurance that will protect the Owner against loss of use of the Owner's property, or the inability to conduct normal operations, due to fire or other causes of loss. The Owner waives all rights of action against the Contractor and Architect for loss of use of the Owner's property, due to fire or other hazards however caused.

#### §11.5 Adjustment and Settlement of Insured Loss

§ 11.5.1 A loss insured under the property insurance required by the Agreement shall be adjusted by the Owner as fiduciary and made payable to the Owner as fiduciary for the insureds, as their interests may appear, subject to requirements of any applicable mortgagee clause and of Section 11.5.2. The Owner shall pay the Architect and Contractor their just shares of insurance proceeds received by the Owner, and by appropriate agreements the Architect and Contractor shall make payments to their consultants and Subcontractors in similar manner.

§ 11.5.2 Prior to settlement of an insured loss, the Owner shall notify the Contractor of the terms of the proposed settlement as well as the proposed allocation of the insurance proceeds. The Contractor shall have 14 days from receipt of notice to object to the proposed settlement or allocation of the proceeds. If the Contractor does not object, the Owner shall settle the loss and the Contractor shall be bound by the settlement and allocation. Upon receipt, the Owner shall deposit the insurance proceeds in a separate account and make the appropriate distributions. Thereafter, if no other agreement is made or the Owner does not terminate the Contract for convenience, the Owner and Contractor shall execute a Change Order for reconstruction of the damaged or destroyed Work in the amount allocated for that purpose. If the Contractor timely objects to either the terms of the proposed settlement or the allocation of the proceeds, the Owner may proceed to settle the insured loss, and any dispute between the Owner and Contractor arising out of the settlement or allocation of the proceeds shall be resolved pursuant to Article 15. Pending resolution of any dispute, the Owner may issue a Construction Change Directive for the reconstruction of the damaged or destroyed Work.

#### ARTICLE 12 UNCOVERING AND CORRECTION OF WORK § 12.1 Uncovering of Work

§ 12.1.1 If a portion of the Work is covered contrary to the Owner's request or to requirements specifically expressed in the Contract Documents, it must, if requested in writing by the Owner, be uncovered for the Owner's examination and be replaced at the Contractor's expense without change in the Contract Time.

{426/612.052/02533547-2} AIA Document A201<sup>™</sup> - 2017. Copyright © 1911, 1915, 1918, 1925, 1937, 1951, 1958, 1961, 1963, 1966, 1970, 1976, 1987, 1997, 2007 and 2017 by The American Institute of Architects. All rights reserved. WARNING: This AIA® Document is protected by U.S. Copyright Law and International Treaties. Unauthorized reproduction or distribution of this AIA® Document, or any portion of it, may result in severe civil and criminal penalties, and will be prosecuted to the maximum extent possible under the law. This draft was produced by AIA software at 18:17:19 on 06/29/2018 under Order No.5266129296 which expires on 06/07/2019, and is not for resale. (1936282232) User Notes:

**§ 12.1.2** If a portion of the Work has been covered that the Owner has not specifically requested to examine prior to its being covered, the Owner may request to see such Work and it shall be uncovered by the Contractor. If such Work is in accordance with the Contract Documents, the Contractor shall be entitled to an equitable adjustment to the Contract Sum and Contract Time as may be appropriate. If such Work is not in accordance with the Contract Documents, the cost of correction, shall be at the Contractor's expense.

#### § 12.2 Correction of Work

#### § 12.2.1 Before Substantial Completion

The Contractor shall promptly correct Work rejected by the Owner or failing to conform to the requirements of the Contract Documents, discovered before Substantial Completion and whether or not fabricated, installed or completed. Costs of correcting such rejected Work, including additional testing and inspections, the cost of uncovering and replacement, and compensation for the Owner's services and expenses made necessary thereby, shall be at the Contractor's expense.

#### § 12.2.2 After Substantial Completion

**§ 12.2.2.1** In addition to the Contractor's obligations under Section 3.5, if, within one year after the date of Substantial Completion of the Work or designated portion thereof or after the date for commencement of warranties established under Section 9.9.1, or by terms of any applicable special warranty required by the Contract Documents, any of the Work is found to be not in accordance with the requirements of the Contract Documents, the Contractor shall correct it promptly after receipt of notice from the Owner to do so, unless the Owner has previously given the Contractor a written acceptance of such condition. The Owner shall give such notice promptly after discovery of the condition. During the one-year period for correction of Work, if the Owner fails to notify the Contractor and give the Contractor and to make a claim for breach of warranty. If the Contractor fails to correct in onconforming Work within a reasonable time during that period after receipt of notice from the Owner, the Owner may correct it in accordance with Section 2.5.

**§ 12.2.2.** The one-year period for correction of Work shall be extended with respect to portions of Work first performed after Substantial Completion by the period of time between Substantial Completion and the actual completion of that portion of the Work.

**§ 12.2.3** The one-year period for correction of Work shall not be extended by corrective Work performed by the Contractor pursuant to this Section 12.2.

**§ 12.2.3** The Contractor shall remove from the site portions of the Work that are not in accordance with the requirements of the Contract Documents and are neither corrected by the Contractor nor accepted by the Owner.

**§ 12.2.4** The Contractor shall bear the cost of correcting destroyed or damaged construction of the Owner or Separate Contractors, whether completed or partially completed, caused by the Contractor's correction or removal of Work that is not in accordance with the requirements of the Contract Documents.

**§ 12.2.5** Nothing contained in this Section 12.2 shall be construed to establish a period of limitation with respect to other obligations the Contractor has under the Contract Documents. Establishment of the one-year period for correction of Work as described in Section 12.2.2 relates only to the specific obligation of the Contractor to correct the Work, and has no relationship to the time within which the obligation to comply with the Contract Documents may be sought to be enforced, nor to the time within which proceedings may be commenced to establish the Contractor's liability with respect to the Contractor's obligations other than specifically to correct the Work.

#### § 12.3 Acceptance of Nonconforming Work

If the Owner prefers to accept Work that is not in accordance with the requirements of the Contract Documents, the Owner may do so instead of requiring its removal and correction, in which case the Contract Sum will be reduced as appropriate and equitable. Such adjustment shall be effected whether or not final payment has been made.

#### ARTICLE 13 MISCELLANEOUS PROVISIONS

#### § 13.1 Governing Law

The Contract shall be governed by the law of the place where the Project is located, excluding that jurisdiction's choice of law rules. If the parties have selected arbitration as the method of binding dispute resolution, the Federal Arbitration Act shall govern Section 15.4.

{426/612.052/02533547-2} AIA Document A201™ - 2017. Copyright © 1911, 1915, 1918, 1925, 1937, 1951, 1958, 1961, 1963, 1970, 1976, 1977, 1977, 2007 and 2017 by The American Institute of Architects. All rights reserved. WARNING: This AIA® Document, or any portion of it, may result in severe civil and criminal penalties, and will be prosecuted to the maximum extent possible under the law. This draft was produced by AIA software at 18:17:19 on 06/29/2018 under Order No.5266129296 which expires on 06/07/2019, and is not for resale. (1936282232)

#### § 13.2 Successors and Assigns

**§ 13.2.1** The Owner and Contractor respectively bind themselves, their partners, successors, assigns, and legal representatives to covenants, agreements, and obligations contained in the Contract Documents. Except as provided in Section 13.2.2, neither party to the Contract shall assign the Contract as a whole without written consent of the other. If either party attempts to make an assignment without such consent, that party shall nevertheless remain legally responsible for all obligations under the Contract.

**§ 13.2.2** The Owner may, without consent of the Contractor, assign the Contract to a lender providing construction financing for the Project, if the lender assumes the Owner's rights and obligations under the Contract Documents. The Contractor shall execute all consents reasonably required to facilitate the assignment.

#### § 13.3 Rights and Remedies

§ 13.3.1 Duties and obligations imposed by the Contract Documents and rights and remedies available thereunder shall be in addition to and not a limitation of duties, obligations, rights, and remedies otherwise imposed or available by law.

§ 13.3.2 No action or failure to act by the Owner, or Contractor shall constitute a waiver of a right or duty afforded them under the Contract, nor shall such action or failure to act constitute approval of or acquiescence in a breach thereunder, except as may be specifically agreed upon in writing.

#### § 13.4 Tests and Inspections

**§ 13.4.1** Tests, inspections, and approvals of portions of the Work shall be made as required by the Contract Documents and by applicable laws, statutes, ordinances, codes, rules, and regulations or lawful orders of public authorities. Unless otherwise provided, the Contractor shall make arrangements for such tests, inspections, and approvals with an independent testing laboratory or entity acceptable to the Owner, or with the appropriate public authority, and shall bear all related costs of tests, inspections, and approvals. The Contractor shall give the Owner timely notice of when and where tests and inspections are to be made so that the Owner may be present for such procedures. The Owner shall bear costs of tests, inspections, or approvals that do not become requirements until after bids are received or negotiations concluded. The Owner shall directly arrange and pay for tests, inspections, or approvals where building codes or applicable laws or regulations so require.

**§ 13.4.2** If the Owner, or public authorities having jurisdiction determine that portions of the Work require additional testing, inspection, or approval not included under Section 13.4.1, the Owner will instruct the Contractor to make arrangements for such additional testing, inspection, or approval, by an entity acceptable to the Owner, and the Contractor shall give timely notice to the Owner of when and where tests and inspections are to be made so that the Owner may be present for such procedures. Such costs, except as provided in Section 13.4.3, shall be at the Owner's expense.

**§ 13.4.3** If procedures for testing, inspection, or approval under Sections 13.4.1 and 13.4.2 reveal failure of the portions of the Work to comply with requirements established by the Contract Documents, all costs made necessary by such failure, including those of repeated procedures and compensation for the Owner's services and expenses, shall be at the Contractor's expense.

§ 13.4.4 Required certificates of testing, inspection, or approval shall, unless otherwise required by the Contract Documents, be secured by the Contractor and promptly delivered to the Owner.

**§ 13.4.5** If the Owner is to observe tests, inspections, or approvals required by the Contract Documents, the Owner will do so promptly and, where practicable, at the normal place of testing.

§ 13.4.6 Tests or inspections conducted pursuant to the Contract Documents shall be made promptly to avoid unreasonable delay in the Work.

#### § 13.5 Interest

Payments due and unpaid under the Contract Documents shall bear interest from the date payment is due at the rate the parties agree upon in writing or, in the absence thereof, at the legal rate prevailing from time to time at the place where the Project is located.

{426/612.052/02533547-2} INIA Document A201™ - 2017. Copyright © 1911, 1915, 1918, 1925, 1937, 1951, 1958, 1961, 1963, 1960, 1970, 1976, 1987, 1997, 2007 and 2017 by The American Institute of Architects. All rights reserved. WARNING: This AIA® Document, or any portion of it, may result in severe civil and criminal penalties, and will be prosecuted to the maximum extent possible under the law. This draft was produced by AIA software at 18:17:19 on 06/29/2018 under Order No.5266129296 which expires on 06/07/2019, and is not for resale.
(1936282232)

#### ARTICLE 14 TERMINATION OR SUSPENSION OF THE CONTRACT

#### § 14.1 Termination by the Contractor

**§ 14.1.1** The Contractor may terminate the Contract if the Work is stopped for a period of 30 consecutive days through no act or fault of the Contractor, a Subcontractor, a Sub-subcontractor, their agents or employees, or any other persons or entities performing portions of the Work, for any of the following reasons:

- .1 Issuance of an order of a court or other public authority having jurisdiction that requires all Work to be stopped;
- .2 An act of government, such as a declaration of national emergency, that requires all Work to be stopped;
- .3 Because the Owner has not issued a Certificate for Payment and has not notified the Contractor of the reason for withholding certification as provided in Section 9.4.1, or because the Owner has not made payment on a Certificate for Payment within the time stated in the Contract Documents; or
- .4 The Owner has failed to furnish to the Contractor reasonable evidence as required by Section 2.2.

**§ 14.1.2** The Contractor may terminate the Contract if, through no act or fault of the Contractor, a Subcontractor, a Sub-subcontractor, their agents or employees, or any other persons or entities performing portions of the Work under direct or indirect contract with the Contractor, repeated suspensions, delays, or interruptions of the entire Work by the Owner as described in Section 14.3, constitute in the aggregate more than 100 percent of the total number of days scheduled for completion, or 120 days in any 365-day period, whichever is less.

**§ 14.1.3** If one of the reasons described in Section 14.1.1 or 14.1.2 exists, the Contractor may, upon seven days' notice to the Owner, terminate the Contract and recover from the Owner payment for Work executed, as well as reasonable overhead and profit on Work not executed, and costs incurred by reason of such termination.

**§ 14.1.4** If the Work is stopped for a period of 60 consecutive days through no act or fault of the Contractor, a Sub-subcontractor, or their agents or employees or any other persons or entities performing portions of the Work because the Owner has repeatedly failed to fulfill the Owner's obligations under the Contract Documents with respect to matters important to the progress of the Work, the Contractor may, upon seven additional days' notice to the Owner, terminate the Contract and recover from the Owner as provided in Section 14.1.3.

#### § 14.2 Termination by the Owner for Cause

- § 14.2.1 The Owner may terminate the Contract if the Contractor
  - .1 repeatedly refuses or fails to supply enough properly skilled workers or proper materials;
  - .2 fails to make payment to Subcontractors or suppliers in accordance with the respective agreements between the Contractor and the Subcontractors or suppliers;
  - .3 repeatedly disregards applicable laws, statutes, ordinances, codes, rules and regulations, or lawful orders of a public authority; or
  - .4 otherwise is guilty of substantial breach of a provision of the Contract Documents.

**§ 14.2.2** When any of the reasons described in Section 14.2.1 exist, the Owner may, without prejudice to any other rights or remedies of the Owner and after giving the Contractor and the Contractor's surety, if any, seven days' notice, terminate employment of the Contractor and may, subject to any prior rights of the surety:

- .1 Exclude the Contractor from the site and take possession of all materials, equipment, tools, and construction equipment and machinery thereon owned by the Contractor;
- .2 Accept assignment of subcontracts pursuant to Section 5.4; and
- .3 Finish the Work by whatever reasonable method the Owner may deem expedient. Upon written request of the Contractor, the Owner shall furnish to the Contractor a detailed accounting of the costs incurred by the Owner in finishing the Work.

**§ 14.2.3** When the Owner terminates the Contract for one of the reasons stated in Section 14.2.1, the Contractor shall not be entitled to receive further payment until the Work is finished.

**§ 14.2.4** If the unpaid balance of the Contract Sum exceeds costs of finishing the Work, including compensation for the Architect's services and expenses made necessary thereby, and other damages incurred by the Owner and not expressly waived, such excess shall be paid to the Contractor. If such costs and damages exceed the unpaid balance, the Contractor shall pay the difference to the Owner. The amount to be paid to the Contractor or Owner, as the case may be, upon application, and this obligation for payment shall survive termination of the Contract.

{426/612.052/02533547-2} IAIA Document A201™ - 2017. Copyright © 1911, 1915, 1918, 1925, 1937, 1951, 1958, 1961, 1963, 1970, 1976, 1977, 1997, 2007 and 2017 by The American Institute of Architects. All rights reserved. WARNING: This AIA® Document is protected by U.S. Copyright Law and International Treaties. Unauthorized reproduction or distribution of this AIA® Document, or any portion of it, may result in severe civil and criminal penalties, and will be prosecuted to the maximum extent possible under the law. This draft was produced by AIA software at 18:17:19 on 06/29/2018 under Order No.5266129296 which expires on 06/07/2019, and is not for resale. User Notes: (1936282232)

#### § 14.3 Suspension by the Owner for Convenience

§ 14.3.1 The Owner may, without cause, order the Contractor in writing to suspend, delay or interrupt the Work, in whole or in part for such period of time as the Owner may determine.

**§ 14.3.2** The Contract Sum and Contract Time shall be adjusted for increases in the cost and time caused by suspension, delay, or interruption under Section 14.3.1. Adjustment of the Contract Sum shall include profit. No adjustment shall be made to the extent

- .1 that performance is, was, or would have been, so suspended, delayed, or interrupted, by another cause for which the Contractor is responsible; or
- .2 that an equitable adjustment is made or denied under another provision of the Contract.

#### § 14.4 Termination by the Owner for Convenience

§ 14.4.1 The Owner may, at any time, terminate the Contract for the Owner's convenience and without cause.

§ 14.4.2 Upon receipt of notice from the Owner of such termination for the Owner's convenience, the Contractor shall

- .1 cease operations as directed by the Owner in the notice;
- .2 take actions necessary, or that the Owner may direct, for the protection and preservation of the Work; and
- .3 except for Work directed to be performed prior to the effective date of termination stated in the notice, terminate all existing subcontracts and purchase orders and enter into no further subcontracts and purchase orders.

§ 14.4.3 In case of such termination for the Owner's convenience, the Owner shall pay the Contractor for Work properly executed; costs incurred by reason of the termination, including costs attributable to termination of Subcontracts; and the termination fee, if any, set forth in the Agreement.

#### ARTICLE 15 CLAIMS AND DISPUTES

#### § 15.1 Claims

#### § 15.1.1 Definition

A Claim is a demand or assertion by one of the parties seeking, as a matter of right, payment of money, a change in the Contract Time, or other relief with respect to the terms of the Contract. The term "Claim" also includes other disputes and matters in question between the Owner and Contractor arising out of or relating to the Contract. The responsibility to substantiate Claims shall rest with the party making the Claim.

#### § 15.1.2 Time Limits on Claims

The Owner and Contractor shall commence all Claims and causes of action against the other and arising out of or related to the Contract, whether in contract, tort, breach of warranty or otherwise, in accordance with the requirements of the binding dispute resolution method selected in the Agreement and within the period specified by applicable law, but in any case not more than 10 years after the date of Substantial Completion of the Work. The Owner and Contractor waive all Claims and causes of action not commenced in accordance with this Section 15.1.2.

#### § 15.1.3 Notice of Claims

**§ 15.1.3.1** Claims by either the Owner or Contractor, where the condition giving rise to the Claim is first discovered prior to expiration of the period for correction of the Work set forth in Section 12.2.2, shall be initiated by notice to the other party. Claims by either party under this Section 15.1.3.1 shall be initiated within 21 days after occurrence of the event giving rise to such Claim or within 21 days after the claimant first recognizes the condition giving rise to the Claim, whichever is later.

**§ 15.1.3.2** Claims by either the Owner or Contractor, where the condition giving rise to the Claim is first discovered after expiration of the period for correction of the Work set forth in Section 12.2.2, shall be initiated by notice to the other party.

#### § 15.1.4 Continuing Contract Performance

**§ 15.1.4.1** Pending final resolution of a Claim, except as otherwise agreed in writing or as provided in Section 9.7 and Article 14, the Contractor shall proceed diligently with performance of the Contract and the Owner shall continue to make payments in accordance with the Contract Documents.

{426/612.052/02533547-2} IAIA Document A201™ - 2017. Copyright © 1911, 1915, 1918, 1925, 1937, 1951, 1958, 1961, 1963, 1970, 1976, 1977, 1997, 2007 and 2017 by The American Institute of Architects. All rights reserved. WARNING: This AIA® Document is protected by U.S. Copyright Law and International Treaties. Unauthorized reproduction or distribution of this AIA® Document, or any portion of it, may result in severe civil and criminal penalties, and will be prosecuted to the maximum extent possible under the law. This draft was produced by AIA software at 18:17:19 on 06/29/2018 under Order No.5266129296 which expires on 06/07/2019, and is not for resale. User Notes: (1936282232)

**§ 15.1.4.2** The Contract Sum and Contract Time shall be adjusted in accordance with the Initial Decision Maker's decision, subject to the right of either party to proceed in accordance with this Article 15. The Architect will issue Certificates for Payment in accordance with the decision of the Initial Decision Maker.

#### § 15.1.5 Claims for Additional Cost

If the Contractor wishes to make a Claim for an increase in the Contract Sum, notice as provided in Section 15.1.3 shall be given before proceeding to execute the portion of the Work that is the subject of the Claim. Prior notice is not required for Claims relating to an emergency endangering life or property arising under Section 10.4.

#### § 15.1.6 Claims for Additional Time

§ 15.1.6.1 If the Contractor wishes to make a Claim for an increase in the Contract Time, notice as provided in Section 15.1.3 shall be given. The Contractor's Claim shall include an estimate of cost and of probable effect of delay on progress of the Work. In the case of a continuing delay, only one Claim is necessary.

**§ 15.1.6.2** If adverse weather conditions are the basis for a Claim for additional time, such Claim shall be documented by data substantiating that weather conditions were abnormal for the period of time, could not have been reasonably anticipated, and had an adverse effect on the scheduled construction.

#### § 15.1.7 Waiver of Claims for Consequential Damages

The Contractor and Owner waive Claims against each other for consequential damages arising out of or relating to this Contract. This mutual waiver includes

- .1 damages incurred by the Owner for rental expenses, for losses of use, income, profit, financing, business and reputation, and for loss of management or employee productivity or of the services of such persons; and
- .2 damages incurred by the Contractor for principal office expenses including the compensation of personnel stationed there, for losses of financing, business and reputation, and for loss of profit, except anticipated profit arising directly from the Work.

This mutual waiver is applicable, without limitation, to all consequential damages due to either party's termination in accordance with Article 14. Nothing contained in this Section 15.1.7 shall be deemed to preclude assessment of liquidated damages, when applicable, in accordance with the requirements of the Contract Documents.

#### § 15.2 Initial Decision

§ 15.2.1 Claims, excluding those where the condition giving rise to the Claim is first discovered after expiration of the period for correction of the Work set forth in Section 12.2.2 or arising under Sections 10.3, 10.4, and 11.5, shall be referred to the Initial Decision Maker for initial decision. The Architect will serve as the Initial Decision Maker, unless otherwise indicated in the Agreement. Except for those Claims excluded by this Section 15.2.1, an initial decision shall be required as a condition precedent to mediation of any Claim. If an initial decision has not been rendered within 30 days after the Claim has been referred to the Initial Decision Maker, the party asserting the Claim may demand mediation and binding dispute resolution without a decision having been rendered. Unless the Initial Decision Maker and all affected parties agree, the Initial Decision Maker will not decide disputes between the Contractor and persons or entities other than the Owner.

**§ 15.2.2** The Initial Decision Maker will review Claims and within ten days of the receipt of a Claim take one or more of the following actions: (1) request additional supporting data from the claimant or a response with supporting data from the other party, (2) reject the Claim in whole or in part, (3) approve the Claim, (4) suggest a compromise, or (5) advise the parties that the Initial Decision Maker is unable to resolve the Claim if the Initial Decision Maker lacks sufficient information to evaluate the merits of the Claim or if the Initial Decision Maker concludes that, in the Initial Decision Maker's sole discretion, it would be inappropriate for the Initial Decision Maker to resolve the Claim.

**§ 15.2.3** In evaluating Claims, the Initial Decision Maker may, but shall not be obligated to, consult with or seek information from either party or from persons with special knowledge or expertise who may assist the Initial Decision Maker in rendering a decision. The Initial Decision Maker may request the Owner to authorize retention of such persons at the Owner's expense.

**§ 15.2.4** If the Initial Decision Maker requests a party to provide a response to a Claim or to furnish additional supporting data, such party shall respond, within ten days after receipt of the request, and shall either (1) provide a

{426/612.052/02533547-2} AIA Document A201™ - 2017. Copyright © 1911, 1915, 1918, 1925, 1937, 1951, 1958, 1961, 1963, 1966, 1970, 1976, 1987, 1997, 2007 and 2017 by The American Institute of Architects. All rights reserved. WARNING: This AIA® Document is protected by U.S. Copyright Law and International Treaties. Unauthorized reproduction or distribution of this AIA® Document, or any portion of it, may result in severe civil and criminal penalties, and will be prosecuted to the maximum extent possible under the law. This draft was produced by AIA software at 18:17:19 on 06/29/2018 under Order No.5266129296 which expires on 06/07/2019, and is not for resale.
(1936282232)

response on the requested supporting data, (2) advise the Initial Decision Maker when the response or supporting data will be furnished, or (3) advise the Initial Decision Maker that no supporting data will be furnished. Upon receipt of the response or supporting data, if any, the Initial Decision Maker will either reject or approve the Claim in whole or in part.

**§ 15.2.5** The Initial Decision Maker will render an initial decision approving or rejecting the Claim, or indicating that the Initial Decision Maker is unable to resolve the Claim. This initial decision shall (1) be in writing; (2) state the reasons therefor; and (3) notify the parties and the Architect, if the Architect is not serving as the Initial Decision Maker, of any change in the Contract Sum or Contract Time or both. The initial decision shall be final and binding on the parties but subject to mediation and, if the parties fail to resolve their dispute through mediation, to binding dispute resolution.

**§ 15.2.6** Either party may file for mediation of an initial decision at any time, subject to the terms of Section 15.2.6.1.

**§ 15.2.6.1** Either party may, within 30 days from the date of receipt of an initial decision, demand in writing that the other party file for mediation. If such a demand is made and the party receiving the demand fails to file for mediation within 30 days after receipt thereof, then both parties waive their rights to mediate or pursue binding dispute resolution proceedings with respect to the initial decision.

**§ 15.2.7** In the event of a Claim against the Contractor, the Owner may, but is not obligated to, notify the surety, if any, of the nature and amount of the Claim. If the Claim relates to a possibility of a Contractor's default, the Owner may, but is not obligated to, notify the surety and request the surety's assistance in resolving the controversy.

**§ 15.2.8** If a Claim relates to or is the subject of a mechanic's lien, the party asserting such Claim may proceed in accordance with applicable law to comply with the lien notice or filing deadlines.

#### § 15.3 Mediation

§ 15.3.1 Claims, disputes, or other matters in controversy arising out of or related to the Contract, except those waived as provided for in Sections 9.10.4, 9.10.5, and 15.1.7, shall be subject to mediation as a condition precedent to binding dispute resolution.

**§ 15.3.2** The parties shall endeavor to resolve their Claims by mediation which, unless the parties mutually agree otherwise, shall be administered by the American Arbitration Association in accordance with its Construction Industry Mediation Procedures in effect on the date of the Agreement. A request for mediation shall be made in writing, delivered to the other party to the Contract, and filed with the person or entity administering the mediation. The request may be made concurrently with the filing of binding dispute resolution proceedings but, in such event, mediation shall proceed in advance of binding dispute resolution proceedings, which shall be stayed pending mediation for a period of 60 days from the date of filing, unless stayed for a longer period by agreement of the parties or court order. If an arbitration is stayed pursuant to this Section 15.3.2, the parties may nonetheless proceed to the selection of the arbitrator(s) and agree upon a schedule for later proceedings.

**§ 15.3.3** Either party may, within 30 days from the date that mediation has been concluded without resolution of the dispute or 60 days after mediation has been demanded without resolution of the dispute, demand in writing that the other party file for binding dispute resolution. If such a demand is made and the party receiving the demand fails to file for binding dispute resolution within 60 days after receipt thereof, then both parties waive their rights to binding dispute resolution proceedings with respect to the initial decision.

**§ 15.3.4** The parties shall share the mediator's fee and any filing fees equally. The mediation shall be held in the place where the Project is located, unless another location is mutually agreed upon. Agreements reached in mediation shall be enforceable as settlement agreements in any court having jurisdiction thereof.

#### § 15.4 Arbitration

**§ 15.4.1** If the parties have selected arbitration as the method for binding dispute resolution in the Agreement, any Claim subject to, but not resolved by, mediation shall be subject to arbitration which, unless the parties mutually agree otherwise, shall be administered by the American Arbitration Association in accordance with its Construction Industry Arbitration Rules in effect on the date of the Agreement. The Arbitration shall be conducted in the place where the Project is located, unless another location is mutually agreed upon. A demand for arbitration shall be

made in writing, delivered to the other party to the Contract, and filed with the person or entity administering the arbitration. The party filing a notice of demand for arbitration must assert in the demand all Claims then known to that party on which arbitration is permitted to be demanded.

**§ 15.4.1.1** A demand for arbitration shall be made no earlier than concurrently with the filing of a request for mediation, but in no event shall it be made after the date when the institution of legal or equitable proceedings based on the Claim would be barred by the applicable statute of limitations. For statute of limitations purposes, receipt of a written demand for arbitration by the person or entity administering the arbitration shall constitute the institution of legal or equitable proceedings based on the Claim.

**§ 15.4.2** The award rendered by the arbitrator or arbitrators shall be final, and judgment may be entered upon it in accordance with applicable law in any court having jurisdiction thereof.

§ 15.4.3 The foregoing agreement to arbitrate and other agreements to arbitrate with an additional person or entity duly consented to by parties to the Agreement, shall be specifically enforceable under applicable law in any court having jurisdiction thereof.

#### § 15.4.4 Consolidation or Joinder

**§ 15.4.4.1** Subject to the rules of the American Arbitration Association or other applicable arbitration rules, either party may consolidate an arbitration conducted under this Agreement with any other arbitration to which it is a party provided that (1) the arbitration agreement governing the other arbitration permits consolidation, (2) the arbitrations to be consolidated substantially involve common questions of law or fact, and (3) the arbitrations employ materially similar procedural rules and methods for selecting arbitrator(s).

**§ 15.4.4.2** Subject to the rules of the American Arbitration Association or other applicable arbitration rules, either party may include by joinder persons or entities substantially involved in a common question of law or fact whose presence is required if complete relief is to be accorded in arbitration, provided that the party sought to be joined consents in writing to such joinder. Consent to arbitration involving an additional person or entity shall not constitute consent to arbitration of any claim, dispute or other matter in question not described in the written consent.

**§ 15.4.4.3** The Owner and Contractor grant to any person or entity made a party to an arbitration conducted under this Section 15.4, whether by joinder or consolidation, the same rights of joinder and consolidation as those of the Owner and Contractor under this Agreement.

#### **ARTICLE 16 Federal Provisions**

#### § 16.1 Prohibition Against the Use of Lead Based Paint

The Contractor shall comply with the prohibition against the use of lead based paint contained in the Lead Based Paint Poisoning Act (42 USC 4821-4846) as implemented by 24 CFR Part 35.

#### § 16.2 Federal Health, Safety, and Accident Prevention

The Contractor shall ensure that no laborer or mechanic shall be required to work in surroundings or under working conditions which are unsanitary, hazardous, or dangerous to his/her health and/or safety as determined under the construction safety and health standards promulgated by the Secretary of Labor by regulation. The Contractor shall comply with §5.07 and with the regulations and standards issued by the Secretary of Labor at 29 CFR Parts 1904 and 1926 Failure to comply may result in imposition of sanctions pursuant to the Contract Work Hours and Safety Standards Act (Public Law 9154, 83 Stat. 96), 40 USC 3701 to 3708 et seq.

#### § 16.3 Clean Air and Water Applicable to Contracts in Excess Of \$150,000

The Contractor shall comply with all requirements of the United States Environmental Protection Agency (EPA) 40 CFR Part 15, 42 USC 7401, 33 USC 1251 et seq., the Federal Water Pollution Control Act 33 USC 1281 et seq., and Executive Order 11738.

#### § 16.4 Energy Efficiency

The Contractor shall comply with all standards and policies relating to energy efficiency which are contained in the energy conservation plan issued in compliance with the Energy Policy and Conservation Act (Pub. L. 94-163) in Washington State and the Federal Energy Policy and Conservation Act (42 USC 6201).

{426/612.052/02533547-2} IAIA Document A201™ - 2017. Copyright © 1911, 1915, 1918, 1925, 1937, 1951, 1958, 1961, 1963, 1970, 1976, 1977, 1977, 2007 and 2017 by The American Institute of Architects. All rights reserved. WARNING: This AIA® Document is protected by U.S. Copyright Law and International Treaties. Unauthorized reproduction or distribution of this AIA® Document, or any portion of it, may result in severe civil and criminal penalties, and will be prosecuted to the maximum extent possible under the law. This draft was produced by AIA software at 18:17:19 on 06/29/2018 under Order No.5266129296 which expires on 06/07/2019, and is not for resale. User Notes: (1936282232)

#### § 16.5 Labor Standards; Davis-Bacon and Related Acts, if Applicable

The Contractor shall comply with all provisions of the Davis-Bacon Act and Related Acts such as the Housing Act of 1937, the National Housing Act, the Housing and Community Development Act of 1974, the National Affordable Housing Act of 1990, Equal Employment Opportunity 41 CFR Part 60 or similar related Acts for Federal Labor Standards for this Contract. The Contractor is responsible for the full compliance of all employers, including the Contractor, Subcontractors, and all the Lower-Tier Subcontractors with the Labor Standards Provisions applicable to this Project.

#### § 16.6 Interest of Member of Congress

No member of or delegate to the Congress of the United States of America shall be admitted to any share or part of this Contract or to any benefit to arise therefrom, but this provision shall not be construed to extend to this Contract if made with a corporation for its general benefit. Copeland Anti-Kickback Act 40 USC 3145.

#### § 16.7 Interest of Members, Officers, Commissioners and Employees, or Former Members, Officers and Employees

No member, officer, or employee of King County Housing Authority, no member of the Governing body of the locality in which the project is situated, no member of the governing body in which the Owner was activated, and no other public official or such who exercises any functions or responsibilities with respect to the project, shall, during his or her tenure, or for one year thereafter, have any interest, direct or indirect, in this contract or the proceeds thereof.

#### § 16.8 Organization Conflicts of Interest

- The Contractor warrants that to the best of its knowledge and belief and except as otherwise disclosed, .1 it does not have any organizational conflict of interest which is defined as a situation in which the nature of the work under this Contract and the Contractor's organizational, financial, contractual or other interests are such as:
  - **.a** Award of the Contract may result in an unfair competitive advantage; or
  - **.b** The Contractor's objectivity in performing the Contract Work may be impaired.
- .2 The Contractor agrees that if after award they discover an organizational conflict of interest with respect to this Contract, they shall make an immediate and full disclosure in writing to the Contracting Officer, which shall include a description of the action, which the Contractor has taken or intend to take to eliminate or neutralize the conflict. The Owner may, however, terminate the Contract if it deems the action to be in the best interest of the Owner.
- In the event the Contractor was aware of an organizational conflict of interest before the award of this .3 Contract and intentionally did not disclose the conflict to the Contracting Officer, the Owner may terminate the Contract for default.
- In the event the Contractor was aware of an organizational conflict of interest before the award of this .4 Contract and intentionally did not disclose the conflict to the Contracting Officer, the Owner may terminate the Contract for default.

#### § 16.9 Lobbying

Contractor shall be in compliance with the Byrd Anti-Lobbying Amendment 31 USC 3145.

#### § 17 Audits and Inspections

The records and documents with respect to all matters covered by this Contract shall be subject at all times to inspection, review or audit by the Owner or any other government agency so authorized by law during the performance of this Contract. The Owner shall have the right to an annual audit of the Contractor's financial statement and condition.

- The Contractor shall maintain accounts and records in accordance with State Auditor's procedures, .1 including personnel, property, financial and programmatic records which sufficiently and properly reflect all direct and indirect costs of any nature expended and services performed in the performance of this Contract and other such records as may be deemed necessary by the Owner to ensure proper accounting for all funds contributed by the Owner to the performance of this Contract and compliance with this Contract.
- The Owner shall maintain these records for a period of six (6) years after termination hereof unless .2 permission to destroy them in granted by the office of the archivist in accordance with RCW Chapter 40.14

#### § 18 Section 3 – Instructions, Requirements and Income Guidelines, if Applicable

Contractor shall comply with all requirements of the Section 3 Program for economic opportunities providing to the greatest extent possible, job training employment and contract opportunities for low or very low income residents including persons who are recipients of HUD assistance for housing, with preference for both targeted workers living in the service area or neighborhood of the Development and YouthBuild participants, as defined at 24 CFR Part 75 ("Section 3 Regulations") per the Exhibit, as designated in AIA Contract Document A101-2007, Section 8.6.1.

**§ 18.1** The work to be performed under this contract is subject to the requirements of the Section 3 Regulations. The purpose of Section 3 is to ensure that employment and other economic opportunities generated by HUD assistance or HUD-assisted projects covered by Section 3, shall, to the greatest extent feasible, be directed to low- and very low-income persons, including persons who are recipients of HUD assistance for housing, with preference for both targeted workers living in the service area or neighborhood of the Development and YouthBuild participants.

**§ 18.2** The parties to this contract agree to comply with HUD's Section 3 Regulations. As evidenced by their execution of this contract, the parties to this contract certify that they are under no contractual or other impediment that would prevent them from complying with the Section 3 Regulations.

**§ 18.3** The Contractor agrees to send to each labor organization or representative of workers with which the Contractor has a collective bargaining agreement or other understanding, if any, a notice advising the labor organization or workers' representative of the Contractor's commitments under this Section 3 clause, and will post copies of the notice in conspicuous places at the work site where both employees and applicants for training and employment positions can see the notice. The notice shall describe the Section 3 preference, shall set forth minimum number and job titles subject to hire, availability of apprenticeship and training positions, the qualifications for each; and the name and location of the person(s) taking applications for each of the positions; and the anticipated date the work shall begin.

**§ 18.4** The Contractor agrees to include this Section 3 clause in every subcontract subject to compliance with Section 3 Regulations, and agrees to take appropriate action, as provided in an applicable provision of the subcontract or in this Section 3 clause, upon a finding that the subcontractor is in violation of the Section 3 Regulations. The Contractor will not subcontract with any subcontractor where the Contractor has notice or knowledge that the subcontractor has been found in violation of the Section 3 Regulations.

**§ 18.5** The Contractor will certify that any vacant employment positions, including training positions, that are filled (1) after the Contractor is selected but before the contract is executed, and (2) with persons other than those to whom Section 3 Regulations require employment opportunities to be directed, were not filled to circumvent the Contractor's obligations under Section 3 Regulations.

**§ 18.6** Noncompliance with Section 3 Regulations may result in sanctions, termination of this contract for default, and debarment or suspension from future HUD assisted contracts.

**§ 18.7** The Contractor shall submit to the Owner a Section 3 Work Plan, including hiring and subcontracting activities, and an Individual Certification Form for each person that is assigned to the project, prior to the contract execution. The Contractor will submit to the Owner with each Application for Payment the Section 3 Labor Hours Benchmark Status Report and any Individual Certification Form(s) for persons not initially assigned to the project prior to the contract execution. Noncompliance, incorrect, or missing documents will result in progress payments being withheld until all issues are resolved to the satisfaction of the Owner.

**§ 18.8** Section 3 Employment and Training. Without limiting Contractor's obligation to comply with Section 3 Regulations, Contractor specifically agrees to use best efforts to provide employment and training opportunities to Section 3 workers in the following order of priority:

- .1 To residents of the KCHA development where the work is being performed;
- .2 To residents of other KCHA developments or for residents of Section 8-assisted housing managed by KCHA;
- .3 To participants in YouthBuild programs; and
- .4 To low- and very low-income persons residing within the Puget Sound Area.

§ 18.8 Section 3 Contracting. Without limiting Contractor's obligation to comply with Section 3 Regulations,

{426/612.052/02533547-2} IAIA Document A201™ - 2017. Copyright © 1911, 1915, 1918, 1925, 1937, 1951, 1958, 1961, 1963, 1966, 1970, 1976, 1987, 1997, 2007 and 2017 by The American Institute of Architects. All rights reserved. WARNING: This AIA® Document is protected by U.S. Copyright Law and International Treaties. Unauthorized reproduction or distribution of this AIA® Document, or any portion of it, may result in severe civil and criminal penalties, and will be prosecuted to the maximum extent possible under the law. This draft was produced by AIA software at 18:17:19 on 06/29/2018 under Order No.5266129296 which expires on 06/07/2019, and is not for resale. User Notes: (1936282232)

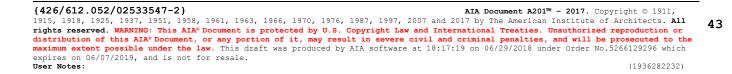
Contractor specifically agrees to use best efforts to award contracts and subcontracts to business concerns that provide economic opportunities to Section 3 workers in the following order of priority:

- .1 To Section 3 business concerns that provide economic opportunities for KCHA residents of the development where the work is being performed;
- .2 To Section 3 business concerns that provide economic opportunities for KCHA residents of other KCHA developments or Section–8 assisted housing managed by KCHA;
- .3 To YouthBuild programs; and
- .4 To Section 3 business concerns that provide economic opportunities to Section 3 workers residing within the Puget Sound Area.

#### § 19 OTHER INFORMATIVE INFORMATION

§ 19.1 Certificate of Endorsement, Final Project Schedule, Subcontractor List, Performance and Payment Bond and Section 3 Plan must be received and approved by the Owner prior to the issuance of the Notice to Proceed.







# PERFORMANCE AND PAYMENT BOND INSTRUCTIONS

### DIRECTIONS FOR PREPARATION OF PERFORMANCE AND PAYMENT BOND

- 1. Individual sureties, partnerships, or corporations not in the surety business will not be acceptable.
- 2. The name of the Principal shall be shown exactly as it appears in the Contract.
- 3. The penal sum shall not be less than required by the Specifications.
- 4. If the Principals are partners or joint venturers, each member shall execute the bond as an individual and state is place of residence.
- 5. If the principal is a corporation, the bond shall be executed under its corporate seal. If the corporation has no corporate seal, it shall so state and affix a scroll or adhesive seal following the corporate name.
- 6. The official character and authority of the person(s) executing the bond for the Principal, if a corporation, shall be certified by the Secretary or Assistant Secretary thereof under the corporate seal, or copies attached to such records of the corporation as will evidence the official character and authority of the officer signing, duly certified by the Secretary or Assistant Secretary, under the corporate seal, to be true copies.
- 7. The current power-of-attorney of the person signing for the surety company must be attached to the bond.
- 8. The date of the bond must not be prior to the date of the Contract.
- 9. The following information must be placed on the bond by the surety company:
  - a. The Rate of premium in dollars per thousand; and
  - b. The total dollar amount of premium charged
- 10. The signature of a witness shall appear in the appropriate place attending to the signature of each party of the bond.
- 11. Type or print the name underneath each signature appearing on the bond
- 12. An executed copy of the bond must be attached to each copy of the Contract (original counterpart) intended for signing.



\_ as

#### PERFORMANCE AND PAYMENT BOND

KNOW ALL MEN BY THESE PRESENT, That we the Undersigned,

#### as PRINCIPAL, and \_\_\_\_\_

**SURETY** are held and bound unto the **KING COUNTY HOUSING AUTHORITY** of Seattle, Washington, hereinafter called the Public Housing Authority in the penal sum of:

\$\_\_\_\_\_\_\_\_\_ and No/100 (\$\_\_\_\_\_\_) DOLLARS, lawful money of the United States, for the payment of which Lawful money of the United States, for the payment of which sum will and truly be made, we bind ourselves, our heirs, executors, administrators, successors and assigns, jointly and severally, firmly by these presents.

WHEREAS the Principal has entered into a certain Contract with the Public Housing Authority dated

\_\_\_\_\_, 20\_\_\_\_, a copy of which is hereto attached and made a part hereof.

**NOW, THEREFORE**, the condition of this obligation is such that if the Principal shall in all respects fully perform the Contract and all duly authorized modifications thereof, during its original term and any extensions thereof that may be granted and during any guaranty period for which the Contract provides, and if the Principal shall fully satisfy all claims arising out of the prosecution of the Work under the contract and shall fully indemnify the Public Housing Authority for all expenses which it may incur by reason of such claims, including its attorney's fees and court costs, and if the Principal shall make full payment to all persons supplying labor, services, materials, or equipment in the prosecution of the Work under the contract, in default of which such persons shall have a direct right of action hereupon, and if the Principal shall pay or cause to be paid all sales and use taxes payable as a result of the performance of the Contract as well as payment of gasoline and special motor fuels taxes in the performance of the Contract, then this obligation shall be void; otherwise, it shall remain in full force and effect. No modification of the Contract or extension of the term thereof, nor any forbearance on the part of the Public Housing Authority, shall in any way release the Principal or the Surety from liability hereunder. Notice to the Surety of any such modification, extension, or forbearance is hereby waived.

**IN WITNESS WHEREOF**, the aforesaid Principal and Surety have executed this instrument and affixed their seals hereto, this \_\_\_\_\_\_ day of \_\_\_\_\_\_ 20\_\_\_.

WITNESS:		
	(Individual Principal)	(Seal)
	(Business Address)	(Seal)
	(Individual Principal)	(Seal)
	(Business Address)	(Seal)
ATTEST:		
	(Corporate Principal)	
	(Business Address)	
	( <b>B</b> y)	(Corporate Seal)
	(Title)	
ATTEST:		
	(Surety)	
	(Business Address)	
	( <b>B</b> y)	(Corporate Seal)
	(Title)	
The Rate of Premium on this Bond is \$	per thousand.	

The Total Amount of Premium Charges is \$\_\_\_\_\_

(The above is to be filled in by Surety Company. \* Power of Attorney of person signing for Surety Company must be attached.)



# CERTIFICATE AS TO CORPORATE PRINCIPAL

# **CERTIFICATE AS TO CORPORATE PRINCIPAL**

I,	certify that I am the
President / Vice President / Secretary /	of the Entity: Corporation
/LLC /	, named as the Principal in the aforegoing bond. The authorized
Official of the named bonding agent who s	igned the said bond on behalf of the Principal, hereby certifies
that said bond was fully signed, sealed an	d attested for and in behalf of said Entity by authority of its
Governing body.	
Named Bonding Agent:	

Affix Corporate Seal / Authorized Signature:



### KING COUNTY HOUSING AUTHORITY INSURANCE REQUIREMENTS

#### INSTRUCTIONS / ENDORSEMENT INFORMATION FOR COMPLETING, EXECUTING, AND SUBMITTING EVIDENCE OF INSURANCE

#### A. INSURED CONTRACTOR:

- 1. In order to reduce problems and time delays in providing evidence of insurance to the King County Housing Authority you are requested to give your insurance agent or broker a copy of *the Insurance Requirements Sheet along with the Instructions/Endorsement Form(s) for Completing, Executing, and Submitting Evidence of Insurance.*
- 2. If the agreement requires Workers' Compensation coverage and you have been authorized by the State to self-insure Workers' Compensation, then a copy of the certificate from the State authorizing self-insurance for Workers' Compensation shall meet the requirements for Workers' Compensation insurance covering activities within the State.
- 3. All questions relating to insurance should be directed to the department or office responsible for your contract, lease, permit, or other agreement.

#### B. INSURANCE AGENT OR BROKER:

- 1. The appropriate Endorsement Form shall include:
  - a. King County Housing Authority as Additional Insured
  - b. State that the Contractor's Insurance Is Primary
  - c. State King County Housing Authority's Insurance Is Non-Contributory In Claims Settlement Funding

PLEASE NOTE: King County Housing Authority WILL NOT ACCEPT Certificates of Insurance Alone.

- 2. More than one insurance policy may be required to comply with the insurance requirements. Endorsement forms appropriate to your insured's agreement, contract, lease or permit are included. In each instance, King County Housing Authority shall be named as additionally insured on the appropriate endorsement forms.
- 3. You shall have an authorized representative of the insurance company forward the completed endorsement forms with his/her phone number noted at the bottom of the page, to King County Housing Authority.
- 4. The name of the Insurance Company underwriting the coverage and its address shall be noted on the endorsement form.
- 5. The "General description of agreement(s) and/or activity(s) insured" shall include reference to the activity and/or to either the specific King County Housing Authority's:
  - a. Project or Site Name
  - b. Contract Number
  - c. Lease Number
  - d. Permit Number
  - e. Construction Approval Number



- 6. The Coverage and limits for each type of insurance are specified on the insurance requirements sheet. When coverage is on a scheduled basis, then a separate sheet is to be attached to the endorsement listing such scheduled locations, vehicles, etc. so covered.
- 7. Endorsements to excess policies will be required when primary insurance is insufficient in complying with King County Housing Authority's requirements.
- 8. If there is insufficient space on the form to note pertinent information, such as inclusions, exclusions or specific provisions, etc., a separate sheet may be attached.
- 9. When additional sheets are attached, change the number of pages at the bottom of the form to so indicate.
- 10. Completed Endorsement(s) including cancellation notices and questions relating to the required insurance are to be directed to:

KING COUNTY HOUSING AUTHORITY ATTN: CAPITAL CONSTRUCTION DEPARTMENT 700 ANDOVER PARK WEST, SUITE C TUKWILA, WA 98188

- 11. Improperly Completed Endorsements will be returned to your insured for correction by an authorized representative of the insurance company.
- 12. For extensions or renewals on insurance policies which have King County Housing Authority Endorsement Form(s) attached, the Housing Authority will accept a copy of the endorsement to extend the period of coverage as evidence of continued coverage.
- C. MINIMUM LIMITS:
  - 1. REFER TO "Insurance Requirements" attached.



### INSURANCE REQUIREMENTS FOR BUILDING TRADE CONTRACTORS (with Construction Risks)

#### The Awarded Contractor shall comply as follows:

Contractor shall procure and maintain, at their expense, for the duration of the contract insurance against claims for injuries to persons or damages to property, which may arise from or in connection with the performance of the work hereunder by the Contractor, his agents, representatives, employees or subcontractors.

#### <u>THE KING COUNTY HOUSING AUTHORITY (AUTHORITY) SHALL BE NAMED AS</u> <u>ADDITIONALLY INSURED ON THE APPROPRIATE ENDORSEMENT FORMS.</u>

#### MINIMUM SCOPE OF INSURANCE:

Coverage shall be at least as broad as:

- 1. Insurance Services Office Commercial General Liability coverage including Products / Completed Operations.
- 2. Insurance Services Office covering any Owned, Leased, Hired and Non-owned, and Automobile Liability.
- 3. Workers' Compensation insurance as required by State law and Employers Liability coverage.
- 4. Builders Risk (Property / Course of Construction insurance covering for all risks of loss for all projects in excess of \$250,000.)
- 5. Professional Liability / Errors and Omission (when applicable).

#### MINIMUM LIMITS OF INSURANCE:

Contractor shall maintain limits no less than:

- 1. General Liability: \$1,000,000 per occurrence, \$2,000,000 general aggregate, including \$1,000,000 Products / Completed Operations for bodily injury, personal injury and property damage. If Commercial General Liability Insurance or other form with a general aggregate limit is used, either the general aggregate limit shall apply separately to this project / location or the general aggregate limit shall be twice the required occurrence limit.
- 2. Automobile Liability: \$1,000,000 per accident for bodily injury / property damage.
- 3. Employer's Liability / Washington Stop Gap: \$1,000,000 per accident for bodily injury, sickness or disease.
- 4. Builder Risk (Property) / Course of Construction: Completed value of the project.
- 5. Professional Liability / Errors and Omissions: \$1,000,000 per claim; \$2,000,000 aggregate (when applicable).

#### **DEDUCTIBLES AND SELF-INSURED RETENTIONS:**

Any deductibles or self-insured retentions must be declared to and approved by the Authority. At the option of the Authority, either: the insurer shall reduce or eliminate such deductibles or self-insured retentions as respects the Authority, its successors and assigns, director, officers, officials, employees, agents, partners and volunteers; or the Contractor shall provide a financial guarantee satisfactory to the Authority guaranteeing payment of losses and related investigations, claim administration and defense expenses.



NOTE: If this contract deals with hazardous materials or activities (i.e. lead based paint, asbestos, armed security guards) additional provisions covering those exposures must be included in order to protect the Authority's interests.

#### **OTHER INSURANCE PROVISIONS:**

General Liability and Automobile Liability Policies are to contain, or be endorsed to contain, the following provisions:

- 1. The Authority, its successors and assigns, director, officers, officials, employees, agents, partners, and volunteers are to be covered as additional insureds with respect to (i) general liability arising out of work done or operations performed by or on behalf of the contractor, including materials, parts or equipment furnished in respect to such work or operations. The endorsement(s) effectuating the foregoing additional insured coverage shall be ISO form CG 20 10 11 85, or CG 20 10 10 01 issued concurrently with CG 20 37 10 **01, or their equivalent**<sup>1</sup> as long as it provides additional insured coverage, and **not** limited to the minimum acceptable as required herein, for completed operations; (ii) automobile liability arising out of vehicles owned, leased, hired, or borrowed by or on behalf of the Contractor; (iii) any insurance written on a claims made basis, shall have a retroactive date that coincides with, or precedes, the commencement of any work under this contract. Evidence of such coverage shall be maintained for a minimum of six (6) years beyond the expiration of the project and if a Claims Made policy is not renewed or replaced, then evidence of an extended reporting period of six (6) years shall be provided.
- 2. For any claims related to this project, the Contractor's insurance coverage shall be primary insurance as respects the Authority, its successors and assigns, director, officers, officials, employees, agents, partners and volunteers. Any insurance or self-insurance maintained or expired by the Authority, its officers, officials, employees, or volunteers shall be excess of the Contractor's insurance and shall not contribute with it.
- 3. The Contractor on behalf of itself and its liability insurance carriers release and waive any claims and subrogation rights against The Authority, its successors and assigns, director, officers, officials, employees, agents, partners, and volunteers. The Contractor agrees that they will cause its insurance carriers to include in its policies such a clause or endorsement. If extra cost shall be charged therefore, the Contractor shall pay the same.
- 4. Each insurance policy required by this clause shall be endorsed to state that coverage shall not be canceled or materially changed, except after thirty (30) days / (ten (10) days for nonpayment of premium) without prior written notice given to the Authority through certified mail, with return receipt requested.
- 5. Maintenance of the proper insurance for the duration of the contract is a material element of the contract. Material changes in the required coverage or cancellation of the coverage shall constitute a material breach of the contract.

Builders Risk / Course of Construction Policies shall contain the following provisions:

- 1. The Authority and its insurers shall be named as loss payees.
- 2. The insurer shall waive all rights of subrogation against the Authority, its successors and assigns, director, officers, officials, employees, agents, partners and volunteers.

<sup>&</sup>lt;sup>1</sup> "Equivalent" means that any endorsements provided must have the equivalent coverage of the listed endorsements. NOTE: This may cost the Contract extra money to get this coverage. Page 4 of 5 **Bidder's Insurance Requirements** 





#### **ACCEPTABILITY OF INSURERS:**

Insurance is to be placed with insurers with a current A.M. Best's rating of no less than A-:VII. Contractors must provide written verification of their insurer's rating.

#### **VERIFICATION OF COVERAGE:**

Contractor shall furnish the Authority with **original certificates** and **amendatory endorsements** affecting coverage required by this clause. The endorsements should be on forms provided by the Authority or on other than the Authority's forms, provided those endorsements conform fully to the requirements. All certificates and endorsements are to be received and approved by the Authority before work commences in sufficient time to permit Contractor to remedy any deficiencies. The Authority reserves the right to require complete, certified copies of all required insurance policies, or pertinent parts thereof, including endorsements affecting the coverage required by these specifications at any time.

#### **SUBCONTRACTORS:**

- 1. Subcontractor shall include the Contractor as additional insured under their policies. All coverages for subcontractors shall be subject to all of the requirements stated herein.
- 2. Contractor shall be responsible for the adequacy of required coverages for subcontractors, and compile related certificates of insurance and endorsements evidencing subcontractors' compliance.

#### **INDEMNIFICATION AND HOLD HARMLESS:**

- 1. To the fullest extent permitted by law the Contractor hereby agrees to indemnify and hold harmless the KCHA, its successors and assigns, directors, officials, officers and employees, volunteers, partners and agents (all foregoing singly and collectively "Indemnitees"), from and against any and all claims losses, harm, costs, liabilities, damages and expenses including, but not limited to, reasonable attorneys' fees arising or resulting from the performance of the Work, or the acts or omissions of the Contractor its successors and assigns, employees, subcontractors or anyone acting on the Contractor's behalf in connection with this Contract or its performance; PROVIDED, however, that the Contractor shall not be required to so indemnify any such Indemnitees; PROVIDED FURTHER that if such damages are caused by or result from the concurrent negligence of the Indemnitees and the Contractor or anyone acting on the Contractor's behalf, then the Contractor's indemnity hereunder shall be limited to the extent of the negligence of the Contractor, its successors and assigns, et al.
- 2. The foregoing indemnity is specifically and expressly intended to constitute waiver of the Contractor's immunity under Washington's Industrial Act, RCW Title 51, and that this waiver has been specifically negotiated and agreed upon by the parties.
- 3. The Contractor hereby agrees to require all its subcontractors or anyone acting under its direction or control or on its behalf in connection with or incidental to the performance of this Contract to execute an indemnity clause identical to the preceding clause, specifically naming KCHA as Indemnitee, and failure to do so shall constitute a material breach of this Contract by the Contractor.



# SITE SPECIFIC SAFETY PLAN REQUIREMENTS

Following is a list of the elements that are typically addressed in a construction site specific safety plan. A site specific safety plan will be one of the required post-selection documents be submitted by the contractor selected through this bid solicitation.

In addition to the typical elements of a construction safety plan that addresses the contractor, the Governor of the State of Washington has instituted additional proclamations and rules surrounding the COVID-19 virus that must be included. Because COVID-19 is a pandemic which is evolving rapidly, when warranted, it is expected that these project-specific safety plan(s) will be updated by the Contractor to reflect the most current rules in effect.

**NOTE:** For any project that requires entry into occupied units, the Contractor's Site Specific Safety Plan **will be required** to describe the specific construction techniques and use of PPE designed planned to keep the tenants and the workers safe from COVID-19 virus transmission.

The selected contractor with responsible for obtaining similar plans from all subcontractors and for the supervision and enforcement of safety requirements on the site. The contractor's Site-Specific Safety Plan will be submitted to KCHA before any work can begin. The Plan will need to address the following:

- 1. An initial job/job-site safety orientation and a schedule of weekly safety meetings that show employees and subcontractors what they need to know to perform their job assignments safely.
- 2. Details how and when to report on-the-job injuries.
- 3. Identifies on-site available 1st Aid / CPR trained personnel, readily accessible first-aid on the job site and/or access to the nearest clinic or hospital from the job site.
- 4. Identifies what to do in an emergency, including how to exit the workplace.
- 5. Lists the required personal protective equipment (PPE) and describes the proper use and care of the PPE.
- 6. Details the on-site Haz-Com Program that identifies hazardous materials (Asbestos, Lead) or chemicals including instruction about the safe use and storage.
- 7. Designates an on-site representative responsible for job-site Safety.
- 8. Designates who is responsible for performing and recording regular periodic site reviews, and inspections for your employees and subcontractors.
- 9. Describes programs related to housekeeping and jobsite safety.
- 10. Outlines the job-site specific fall protection plan.
- 11. Describes electrical and/or power generation controls on-site.
- 12. Has provisions for trenching /excavations and/or confined space entry.



- 13. Outlines procedures that comply with the governor's requirements as stated in his COVID-19 Phase 2 Construction Restart Job Site Work Plan; including the following:
  - a. General site COVID-19 measures.
  - b. Occupied unit entry (what workers PPE workers will be required to wear, sanitization protocols, etc. that will keep both the worker and the tenant safe).
  - c. Occupied unit exit (what workers will be required to do upon exiting an occupied unit that will keep both the work and the tenant safe).
  - d. Procedures workers will have to follow if entering multiple units within a day (with emphasis on PPE protocols between units if worker(s) are entering multiple units one after the other).



# SUB-CONTRACTOR VERIFICATION FORM

It is the responsibility of the General Contractor to obtain and verify the Subcontractor's Information described below. For compliance, the General Contractor must submit a copy of the Subcontractor Verification form prior to the sub starting work. A copy of the Affidavit of Intent form must accompany the applicable Certified Payroll. Without these forms, the Pay Application maybe withheld.

KCHA will review subcontractors' qualifications, safety record, and the history of compliance (including subcontractor's principals working under another company name) with labor and other state and federal laws. Based on this review, KCHA reserves the right at its sole discretion to reject subcontractors and require the selected General Contractor to replace or substitute a subcontractor with one acceptable to KCHA.

Name of Company:	
Physical Address:	
Contact Name and Title	
Email Address:	Phone No.:
WA State Contractor's License:	UBI Number:
Employment Security Number:	L&I's Workers' Comp. Acct. ID:
Federal Tax ID Number:	DUNS Number:
SUB-CONTRACTOR IS A(N): Individual	Partnership* Corporation** – in state of
* If Partnership, provide F	ull Name(s) and Address(es) of all parties
** 16	$(A V A)$ $v_{1}$ $v_{2}$ $v_{3}$ $v_{4}$ $v_{2}$ $v_{3}$ $v_{4}$ $v_{2}$ $v_{3}$ $v_{4}$ $v_$
also known as	s (AKA)" or "doing business as (DBA) list all names
SUB-CONTRACTOR'S EXPERIENCE MODIFICAT (If sub-contractor is self-insured, attached proof of EM	TION RATE (EMR): 2019; 2020; 2021; IR stated, showing complete worksheet calculations).
Sub-Contractor is not presently debarred, suspended, p excluded from covered transactions by any federal dep	proposed for debarment, declared ineligible, or voluntarily artment or agency:
NOTE: The penalty for making false statement in offe	er is prescribed in 18 U.S.C. 1001.
SUBMITTED ON : Day of	, 20
Signature of General Contractor	Name of General Contractor (Print)
Title of General Contractor (Print)	Date

U.S. Department of Housing and Urban Development Office of Public and Indian Housing

OMB Approval No. 2577-0157 (Exp. 01/31/2017)

**CONTRACT DOCUMENT C.7** 

Applicant Name

Program/Activity Receiving Federal Grant Funding

The undersigned certifies, to the best of his or her knowledge and belief, that:

(1) No Federal appropriated funds have been paid or will be paid, by or on behalf of the undersigned, to any person for influencing or attempting to influence an officer or employee of an agency, a Member of Congress, an officer or employee of Congress, or an employee of a Member of Congress in connection with the awarding of any Federal contract, the making of any Federal grant, the making of any Federal loan, the entering into of any cooperative agreement, and the extension, continuation, renewal, amendment, or modification of any Federal contract, grant, loan, or cooperative agreement.

(2) If any funds other than Federal appropriated funds have been paid or will be paid to any person for influencing or attempting to influence an officer or employee of an agency, a Member of Congress, an officer or employee of Congress, or an employee of a Member of Congress in connection with this Federal contract, grant, loan, or cooperative agreement, the undersigned shall complete and submit Standard Form-LLL, Disclosure Form to Report Lobbying, in accordance with its instructions. (3) The undersigned shall require that the language of this certification be included in the award documents for all subawards at all tiers (including subcontracts, subgrants, and contracts under grants, loans, and cooperative agreements) and that all sub recipients shall certify and disclose accordingly.

This certification is a material representation of fact upon which reliance was placed when this transaction was made or entered into. Submission of this certification is a prerequisite for making or entering into this transaction imposed by Section 1352, Title 31, U.S. Code. Any person who fails to file the required certification shall be subject to a civil penalty of not less than \$10,000 and not more than \$100,000 for each such failure.

I hereby certify that all the information stated herein, as well as any information provided in the accompaniment herewith, is true and accurate. **Warning:** HUD will prosecute false claims and statements. Conviction may result in criminal and/or civil penalties. (18 U.S.C. 1001, 1010, 1012; 31 U.S.C. 3729, 3802)

Name of Authorized Official	Title	
Signature		Date (mm/dd/yyyy)

DISCLOSURE OF LOBBYING ACTIVITIES Approved by OMB					
Complete this form to disclose lobbying activities pursuant to 31 U.S.C. 1352		0348-0046			
(See reverse for put			CONTRACT DOCUMENT C.8		
1. Type of Federal Action:         2. Status of Federal		3. Report Type:			
	ffer/application	a. initial filing			
b. grant b. initial		b. material change For Material Change Only:			
c. cooperative agreement c. post-	award		<b>-</b>		
d. loan			quarter		
e. loan guarantee		date of las	st report		
f. loan insurance	E If Departing En	titu in No. 4 in o Cu	ubawardee, Enter Name		
4. Name and Address of Reporting Entity:	and Address of	•	ubawardee, Enter Name		
Congressional District, <i>if known</i> : 6. Federal Department/Agency:		District, <i>if known</i> : m Name/Descripti			
	CFDA Number, <i>I</i>	if applicable:			
8. Federal Action Number, if known:	mber, if known: 9. Award Amount, if known:				
	\$				
10. a. Name and Address of Lobbying Registrant (if individual, last name, first name, MI):	<b>b. Individuals Per</b> different from N (last name, first	lo. 10a)	(including address if		
<b>11.</b> Information requested through this form is authorized by title 31 U.S.C. section 1352. This disclosure of lobbying activities is a material representation of fact	Signature:				
upon which reliance was placed by the tier above when this transaction was made or entered into. This disclosure is required pursuant to 31 U.S.C. 1352. This	Print Name:				
information will be available for public inspection. Any person who fails to file the required disclosure shall be subject to a civil penalty of not less than \$10,000 and	Title:				
not more than \$100,000 for each such failure.	Telephone No.:		Date:		
Federal Use Only:			Authorized for Local Reproduction		
			Standard Form LLL (Rev. 7-97)		

#### INSTRUCTIONS FOR COMPLETION OF SF-LLL, DISCLOSURE OF LOBBYING ACTIVITIES

This disclosure form shall be completed by the reporting entity, whether subawardee or prime Federal recipient, at the initiation or receipt of a covered Federal action, or a material change to a previous filing, pursuant to title 31 U.S.C. section 1352. The filing of a form is required for each payment or agreement to make payment to any lobbying entity for influencing or attempting to influence an officer or employee of any agency, a Member of Congress, an officer or employee of Congress, or an employee of a Member of Congress in connection with a covered Federal action. Complete all items that apply for both the initial filing and material change report. Refer to the implementing guidance published by the Office of Management and Budget for additional information.

- 1. Identify the type of covered Federal action for which lobbying activity is and/or has been secured to influence the outcome of a covered Federal action.
- 2. Identify the status of the covered Federal action.
- 3. Identify the appropriate classification of this report. If this is a followup report caused by a material change to the information previously reported, enter the year and quarter in which the change occurred. Enter the date of the last previously submitted report by this reporting entity for this covered Federal action.
- 4. Enter the full name, address, city, State and zip code of the reporting entity. Include Congressional District, if known. Check the appropriate classification of the reporting entity that designates if it is, or expects to be, a prime or subaward recipient. Identify the tier of the subawardee, e.g., the first subawardee of the prime is the 1st tier. Subawards include but are not limited to subcontracts, subgrants and contract awards under grants.
- 5. If the organization filing the report in item 4 checks "Subawardee," then enter the full name, address, city, State and zip code of the prime Federal recipient. Include Congressional District, if known.
- 6. Enter the name of the Federal agency making the award or loan commitment. Include at least one organizationallevel below agency name, if known. For example, Department of Transportation, United States Coast Guard.
- 7. Enter the Federal program name or description for the covered Federal action (item 1). If known, enter the full Catalog of Federal Domestic Assistance (CFDA) number for grants, cooperative agreements, loans, and loan commitments.
- 8. Enter the most appropriate Federal identifying number available for the Federal action identified in item 1 (e.g., Request for Proposal (RFP) number; Invitation for Bid (IFB) number; grant announcement number; the contract, grant, or loan award number; the application/proposal control number assigned by the Federal agency). Include prefixes, e.g., "RFP-DE-90-001."
- 9. For a covered Federal action where there has been an award or loan commitment by the Federal agency, enter the Federal amount of the award/loan commitment for the prime entity identified in item 4 or 5.
- 10. (a) Enter the full name, address, city, State and zip code of the lobbying registrant under the Lobbying Disclosure Act of 1995 engaged by the reporting entity identified in item 4 to influence the covered Federal action.
  - (b) Enter the full names of the individual(s) performing services, and include full address if different from 10 (a). Enter Last Name, First Name, and Middle Initial (MI).
- 11. The certifying official shall sign and date the form, print his/her name, title, and telephone number.

According to the Paperwork Reduction Act, as amended, no persons are required to respond to a collection of information unless it displays a valid OMB Control Number. The valid OMB control number for this information collection is OMB No. 0348-0046. Public reporting burden for this collection of information is estimated to average 10 minutes per response, including time for reviewing instructions, searching existing data sources, gathering and maintaining the data needed, and completing and reviewing the collection of information. Send comments regarding the burden estimate or any other aspect of this collection of information, including suggestions for reducing this burden, to the Office of Management and Budget, Paperwork Reduction Project (0348-0046), Washington, DC 20503.



#### CERTIFICATION OF COMPLIANCE WITH WASHINGTON STATE WAGE PAYMENT STATUTES

The Bidder hereby certifies that, within the three year period immediately preceding the bid solicitation date of \_\_\_\_\_\_\_, that the Bidder is not a "willful" violator, as defined in RCW 49.48.082, of any provision of chapters 49.46, 49.48 or 49.52 RCW, as determined by a final and binding citation and notice of assessment issued by the WA State Department of Labor & Industries of through a civil judgement entered by a court of limited or general jurisdiction.

I certify under penalty of perjury under the laws of the State of Washington that the forgoing is true and correct.

Bidder		
Signature of Authorized Officia	*	
Printed name		
Title		
Date	City	State
Check one: Individual  Partnership	Joint Venture 🗆 Cor	poration 🗆
State of Incorporation, or if not	a corporation, State wh	nere business entity was formed:

If a co-partnership, give company name under which business is transacted:

<sup>\*</sup>If a corporation, this Certification must be executed in the corporate name by the president or vice president (Or any other coporate officer accompanied by evidence of authority to sign). If a co-partnership, Certification must be executed by a partner.

**CONTRACT DOCUMENTS C.10** 

County Housing Authority Vendor Set-up Form (Alternative W-9)

FOR KCHA US	E ONLY Sub	mitted by:		Vendor Number	:	Date:
Name (as sho	wn on vour i	income tax return):				
Nume (us sho	wit on your					
Business nam	e/disregard	entity name, <b>if differen</b> t	t from above:			
Check approp	riate box for	r Federal tax classificatio	on (required):			
Individual		S Corporation		Trust/Estate	Other (see instru	ictions)
C Corpora	tion	Partnership		Exempt Payee		
Contraction Reprovements and the	ability Comp	oany (LLC). Enter the tax	classification (C=	C corporation, S=	S Corporation,	>>
	the second s	treet, and apt. or suite n	no.): City	, State, and Zip C	ode: Telep	hone:
Remit to add	ress (if differ	ent from above):	City	, State, and Zip C	code: Email	:
Taxpayer Ider	ntification N	umber (TIN)			PF	OVIDE ONE ONLY
		priate box. The TIN provide	d must match the n	ame given on	SSN:	
the "Name" lin	e to avoid ba	ckup withholding. For indiv s your employer identificat	viduals, this is your :	social security num	ber EIN:	
Terms of Pay	ment	Net 30	🗌 Net 10th	of Month	Other	
		Net 10	Due upor	receipt		
*Section-3:		o *Questions can be dire	ected to KCHA Se	ction 3 Coordinat	or 206-826-5335	
WMBE:		Y OWNED (MBE OR		OWNED (WBE)	O Not Applica	ble
	MWBE)	I OWNED (MDE ON	o menual	· · · · · · · · · · · · · · · · · · ·	0	
	1. White	American	4. Hispan	ic American	NONE OF TH	HE ABOVE (NEC)
	2. Black	American	5. Asian F	acific American	Other	
	3. Native		6. Hasidid	Jew		a - 0
	5. Native	American				
Certification						
Under the penalt				· · · · · · · · · · · · · · · · · · ·	we have to be issued to ma) a	ad
		this form is my correct taxpayer				ternal Revenue Service (IRS) that I am
2. Lam no	to backup with	holding as a result of a failure to	report all interest or d	vidends, or c) the IRS I	has notified me that I am no I	onger subject to backup withholding, and
		her U.S. person. See instruction		, , ,		
Certification Inst	ructions: You m	ust cross out item 2 above if you	have been notified by	the IRS that you are c	urrently subject to backup with	thholding because you have failed to
report all interest	t and dividends of	on your tax return. For real esta	te transactions, item 2	does not apply. For mo enerally, payments to	ortgage interest paid, acquisit other than interest and divide	ion of abandonment of secured property, ends, you are not required to sign the
certification, but	vou must provid	e vour correct TIN.				
The IRS doe not r	equire your con	sent to any provision of this doo	cument other than the	certification required to	o avoid backup withholding.	
SIGN HEF		ure of U.S. Person:				ate:
Return com	pleted form	to King County Housing	g Authority, 600 A	ndover Park We	st, Tukwila, WA 9818	8
See instruct	ions below o	or refer to the IRS instruc	ctions at <u>www.irs.</u>	gov for details or	n completing this form	
General Instruct	tions:	rundato a vondor account with	the King County House	ng Authority This form	n meets the Federal requirem	ents to request a taxpayer identification
number (TIN), re	equest certain ce	ertifications and claims for exem	nption, as well as the Ki	ng County Housing Aut	thority (KCHA) requirements	for vendor establishment.
Complete form		You are a U.S. person (includir				
	2.	You are a vendor that provide	s goods or services to K	CHA; AND		
	3.	You will receive payment from	KCHA			



NAL AFFIDAVIT OF AMOUNTS PAI
------------------------------

Every Sub-Contract Participant must Complete and Sign a Final Affidavit Form, regardless of tier. Every Prime Participant must Complete and Sign, Certifying the Statement from the Sub-Contract Participant. Notary must witness and verify Prime Participant.						
PROJECT NAME / TITLE:				CONTRACT	NUMBER:	
SCOPE OF WORK:						
PRIME CONTRACTOR / CONSULTANT: ADDRESS-CITY-STATE-ZIP:				UBI NU	MBER:	
CONTRACT TYPE:	TION ARCHIT	ECT / ENGINEERING	CONSULTANT	OTHER:		
ORIGINAL CONTRACT AMOUNT:		\$				
TOTAL # OF AMENDMENTS: (_	)	\$				
TOTAL # OF CHANGE ORDERS: (_	)	\$				
FINAL CONTRACT AMOUNT	:	\$	0.00			
SUB - CONTRACT PARTICIPANT :						
CHECK BOX THAT APPLIES:	SUB-CONTRACTOR		SUB - CONSULTANT	MATERIAL	S SUPPLIER	
ENTER NAME AND ADDRESS OF COMPANY	UBI NUMBER	DATE WORK COMPLETED	SUB-CONTRACT AMOUNT	AMOUNTS IN RETAINAGE TO DATE	AMOUNT PAID TO DATE	
	. >					
I, the Undersigned, do hereby certify that all taxes and other fees imposed upon my company, by Labor & Industries, Employment Security, and Department of Revenue have been paid and all accounts <b>are in good standing</b> . I further certify that all employees and Sub-Contractors, Sub-Consultants and Materials Suppliers who have worked under my company on this project <b>have been paid in full</b> , except for any retainage that is agreed upon under a Sub-Contract. I acknowledge receipt of payment as indicated in this form.						
NAME OF COMPANY:						
PRINT NAME OF AUTHORIZED PERSON	TITLE		SIGNATURE		DATE	
The <b>Sub-Contractor Participant</b> above has signed upon receipt for amounts paid. I, the undersigned, do hereby certify that in connection with all work on the project for which this statement is submitted, by the Sub-Contract Participant named above has been paid the amount shown for work completed or portions thereof listed.						
PRIME PARTICIPANT Signature / Title:				DATE:		
Subscribed and Sworn before me this $\_$	day of		20			
(PRINT NAME)	<b>Notary Public</b> i	n and for the Sta	ate of Washington.			
Residing at:					otary Seal	
Signature:						



### **SECTION 3 – INDIVIDUAL CERTIFICATION FORM**

Section 3 of the Housing and Urban Development (HUD) Act of 1968, as amended, requires that Housing Authorities and agencies receiving HUD funding, to the greatest extent feasible, provide economic opportunities to low-income persons. Information provided on this form shall remain confidential and be used for reporting purposes only. *Print all information* 

NAME	:					
ADDR	ESS:					
EMAIL	ADDRESS:		PHONE NUMBER	R:		
HIRE I	DATE:		POSITION TITLE	E:		
EMPLO	OYER / COMPANY NA	ME:				
1. Ia	am a resident in a KCHA				Yes	
Proper	rty Name:					
2. I a	am currently in KCHA's	Section 8 Progra	am.		Yes	No
3. Ia	am currently a participant	t in a HUD Yout	thBuild Program.		Yes	No
]  b.	Below or Equal to I live in <b>KING or SNOF</b>	the past 12 mon \$57,650 <b>IOMISH COU</b>		n \$57,6	50	
	Below or Equal to	-	ths was: (check appropriation of the states		50	
c. ]	I live in <b>PIERCE COUN</b>	NTY and the past 12 mon	ths was: ( <i>check approprid</i> Greater tha	ate box)		
	I live in <b>SKAGIT COU</b> My <b>TOTAL</b> income for		ths was: (check appropria	ate box)		
_	Below or Equal to	\$48,250	Greater that	an \$48,2	50	
	I live in <b>THURSTON C</b> My <b>TOTAL</b> income for Below or Equal to		ths was: ( <i>check appropric</i> Greater tha		00	



- f. I live in COUNTY and My TOTAL income for the past 12 months was: \$
- In the past five years, I have been a resident of public housing or Section 8 assisted housing managed by KCHA; a resident of other public housing projects or Section 8 assisted housing, or a \_\_\_\_\_ Yes \_\_\_\_ No YouthBuild participant.

I hereby certify under the **penalty of perjury** that the information above is true and correct.

Signature

Date

If submitting for a new hire, attach completed forms to Labor Hours Benchmark Status Report and submit to project manager. If submitting for Section 3 business qualification, attach to Section 3 Business Certification Form. For questions, please contact KCHA by email at <a href="mailto:section3@kcha.org">section3@kcha.org</a>.



### SECTION 3 – INDIVIDUAL CERTIFICATION FORM FAQ's

Question: Answer:	What is this form? This form is a Section 3 Certification Form that will be used to determine if an individual is a Section 3 worker as defined by HUD 24 CFR 75 and the KCHA.
Question:	Who fills out this form?
Answer:	Any individual who is paid in full or part with HUD funds. (If unsure if position is HUD funded, please contact Contract administrator.)
Question:	What will this form be used for?
Answer:	This form will be used for the purpose of determining Section 3 eligibility and for statistical purposes.
Question: Answer:	Who collects this form and where does it go? Any employer or contractor that has a contract with the KCHA that is HUD funded will collect this data from any employee who was employed within the last five years. Once the data is collected the original copy will come to KCHA.
Question:	Who is a KCHA Resident?
Answer:	Someone who lives in a KCHA Housing Development whose name is listed on a current lease.
Question:	How long should I go back to calculate my income?
Answer:	Individuals should calculate back 12 months from their date of hire.
Question: Answer:	What if I don't live in King County? Individuals who do not reside in King County may still be eligible to be certified by KCHA as a Section 3 resident.

If you have more specific questions, please contact KCHA at section3@kcha.org.



### **SECTION 3 – LABOR HOURS BENCHMARK REPORT - INSTRUCTIONS**

Complete the Labor Hours Benchmark Status Report as indicated below and return the completed form <u>along</u> with the pay application(s) for the same period.

Return the Labor Hours Benchmark Status Report and pay application to:

King County Housing Authority 700 Andover Park West Tukwila, WA 98188

Attn:

Email:

### **REPORT LINES:**

- 1) Name of the project as it appears on the Contract
- 2) Company Name
- 3) Name of the person filling out the Labor Hours Benchmark Status Report
- 4) Phone number of the person filling out the Labor Hours Benchmark Status Report
- 5) Email address of the person filling out the Labor Hours Benchmark Status Report
- 6) Contract number as it appears on the Contract
- 7) Contract Award date (date of Letter of Award)
- 8) Reporting Period should be the same as the pay application period
- 9) Total hours worked by all workers on the project this will be everyone that is listed on the certified payrolls during Reporting Period.
- 10) Total hours worked on the project by Section 3 workers during the Reporting Period.

A Section 3 worker is identified as:

- a. The worker's income for the previous or annualized calendar year is below the income limit established by HUD; or
- b. Is employed by a Section 3 business concern; or
- c. Is a YouthBuild participant.

These will be the workers identified as Section 3 employees upon the submittal of their Section 3 Individual Certification Form at the beginning of the project OR when they were brought onto the project. A copy of these forms should be available from your company's payroll office. Copies can also be obtained by submitting a request to <u>section3@kcha.org</u>. Please include your company's name, project name and contact information.

11) Total hours worked on the project by Targeted Section 3 workers during the Reporting Period.

A Targeted Section 3 worker is identified as:

- a. Employed by a Section 3 business concern; or
- b. Is a resident of public housing or Section 8 assisted housing; or
- c. Resides within one mile of the project site.

These workers will be identified as Targeted Section 3 employees upon the submittal of their Section 3 Individual Certification Form at the beginning of the project OR when they were brought onto the project. A copy of these forms should be available from your company's payroll office. Copies can also be obtained by submitting a request to <u>section3@kcha.org</u>. Please include your company's name, project name and contact information.

See sample scenarios on pgs. 3 & 4



### **SECTION 3 – LABOR HOURS BENCHMARK REPORT**

GENERAL INFORMATION			
1) PROJECT NAME:			
2) COMPANY NAME:			
3) CONTACT PERSON:			
4) CONTACT PHONE NO.:			
5) CONTACT EMAIL ADDRESS:			
6) CONTRACT NO.:       7) CONTRACT AWARD DATE:			
SECTION 3 LABOR HOUR BENCHMARKS			
8) REPORTING PERIOD: FROM: 70:			
9) <b>TOTAL</b> LABOR HOURS FOR <b>ALL</b> WORKERS ON THE PROJECT DURING THE REPORTING PERIOD:			
10) <b>TOTAL</b> LABOR HOURS FOR <b>ALL SECTION 3</b> WORKERS ON THE PROJECT DURING THE REPORTING PERIOD:			
11) <b>TOTAL</b> LABOR HOURS FOR <b>ALL</b> <u><b>TARGETED</b></u> <b>SECTION 3</b> WORKERS ON THE PROJECT DURING THE REPORTING PERIOD:			
I certify that the information in this report is true and correct to the best of my knowledge:			
SIGNATURE TITLE			
PRINT NAME DATE			
To be completed by KCHA Staff RECEIVED BY:			
SIGNATURE     TITLE			

PRINT NAME

DATE



### SCENARIO 1:

A crew of 5 none of whom self-certified as a Section 3 worker.

Reporting period is from June 1 to June 30.

The total <u>hours</u> that the crew worked on the project during the reporting period totaled 1,000.

### SECTION 3 LABOR HOUR BENCHMARKS

8)	REPORTING PERIOD: FROM: _	6-1-22	TO:	6-30-22	<u> </u>
9)	<b>TOTAL</b> LABOR HOURS FOR <b>ALL</b> REPORTING PERIOD:	WORKERS ON THE PROJECT	DURI	NG THE	1000
10)	<b>TOTAL</b> LABOR HOURS FOR <b>ALL</b> DURING THE REPORTING PERIOD		E PRO	DJECT	0
11)	TOTAL LABOR HOURS FOR ALL PROJECT DURING THE REPORTIN	TARGETED SECTION 3 WOR IG PERIOD:	KERS	ON THE	0
A cre Repo The t	SCENARIO 2: A crew of 5, two of whom self-certified as Section 3 workers. Reporting period is from June 1 to June 30. The total hours that the <u>crew</u> worked on the project during the reporting period totaled 1,000. The total hours of the <u>two that self-certified as Section 3 workers</u> during the reporting period totaled 80. SECTION 3 LABOR HOUR BENCHMARKS				
8)	REPORTING PERIOD: FROM:	6-1-22	TO:	6-30-22	
9)	TOTAL LABOR HOURS FOR ALL REPORTING PERIOD:	WORKERS ON THE PROJECT	DURI	NG THE	1000
10)	TOTAL LABOR HOURS FOR ALL S DURING THE REPORTING PERIOD		IE PRO	DJECT	80
11)	TOTAL LABOR HOURS FOR ALL PROJECT DURING THE REPORTIN		RKERS	ON THE	0



SCENARIO 3:

A crew of 5, one of whom self-certified as a Section 3 worker and the other as a Targeted Section 3 worker. Reporting period is from June 1 to June 30.

The total hours that the <u>crew</u> worked on the project during the reporting period totaled 1,000.

The total hours of the one that self-certified as a Section 3 worker during the reporting period totaled 40.

The total hours of the one that self-certified as a Targeted Section 3 worker during the reporting period totaled 40.

### SECTION 3 LABOR HOUR BENCHMARKS

8)	REPORTING PERIOD: FROM: <u>6-1</u>	-22 TO	D: <u>6-30-22</u>	
9)	<b>TOTAL</b> LABOR HOURS FOR <b>ALL</b> WO REPORTING PERIOD:	ORKERS ON THE PROJECT DU	RING THE	1000
10)	<b>TOTAL</b> LABOR HOURS FOR <b>ALL SE</b> DURING THE REPORTING PERIOD:	CTION 3 WORKERS ON THE F	ROJECT	40
11)	<b>TOTAL</b> LABOR HOURS FOR ALL <u>TA</u> PROJECT DURING THE REPORTING	ARGETED SECTION 3 WORKE PERIOD:	RS ON THE	40
A cre Repo	NARIO 4: ew of 5, (in this scenario, it does <u>not</u> matter i rting period is from June 1 to June 30. otal hours that the <u>crew</u> worked on the proje SECTION 3 LA			
8)	REPORTING PERIOD: FROM: <u>6-1</u>	<u>-22</u> TO	D: <u>6-30-22</u>	
9)	TOTAL LABOR HOURS FOR ALL WO REPORTING PERIOD:	ORKERS ON THE PROJECT DU	RING THE	0
10)	<b>TOTAL</b> LABOR HOURS FOR <b>ALL SE</b> DURING THE REPORTING PERIOD:	CTION 3 WORKERS ON THE F	ROJECT	0
11)	<b>TOTAL</b> LABOR HOURS FOR ALL <u>TA</u> PROJECT DURING THE REPORTING		RS ON THE	0

# YES, A LABOR HOUR BENCH MARK FORM HAS TO BE SUBMITTED EVEN IF NO WORK IS PERFORMED **BUT** THE GC/SUB (ALL TIERS) HAVE NOT FINISHED THE PROJECT.



# **D** - SECTION

# THIRD PARTY REPORTS

D.1 Limited Asbestos Survey Report April 28, 2022

**REPORT D.1** 



# **Limited Asbestos Survey Report**

# KCHA Burien Park Apartments 500 SW 148<sup>th</sup> Street Burien, Washington

Prepared for: King County Housing Authority 700 Andover Park West, Suite C Seattle, Washington 98118

> PBS Project No. 40573.237 April 28, 2022

This report is for the exclusive use of the client and is not to be photographed, photocopied, or similarly reproduced in total or in part without the expressed written consent of the client.

2517 Eastlake Avenue East, Suite 100, Seattle, WA 98102 206.233.9639 Main 866.727.0140 Fax www.pbsenv.com

Bend | Boise | Coos Bay | Eugene | Portland | Seattle | Tri-Cities | Vancouver

### TABLE OF CONTENTS

SUMMARY OF FINDINGS	Tab 1
ASBESTOS BULK SAMPLE DATA	Tab 2
PLM Asbestos Sample Inventory PLM Laboratory Data Sheets Chain-of-Custody Documentation	
INSPECTOR CERTIFICATION	Tab 3

**REPORT D.1** 

# TAB 1 SUMMARY OF FINDINGS

### BACKGROUND

PBS Engineering and Environmental, Inc. (PBS) performed a limited asbestos survey of the Burien Park Apartments located at 500 SW 148<sup>th</sup> Street in Burien, Washington in December 2015. PBS erroneously identified the wall and ceiling texture throughout the units and the texture overspray under carpets as asbestos-containing even though asbestos was not detected in any of the samples of these materials. As a result of this reporting error, PBS collected additional texture samples in April 2022 to confirm that asbestos was not detected in the texture. This report replaces the previous report dated January 8, 2016.

Burien Park Apartments is a residential apartment building with 102 single bedroom units. Typical interior finishes within the apartment units include sheet vinyl flooring or vinyl floor tile in the restrooms, kitchen and foyers. Carpet is present in the remainder of the unit. Walls and ceilings throughout are textured gypsum wallboard. The exterior has wood siding with wood framed windows and doors. According to Burien Park Apartment maintenance personnel, domestic water in the units is heated via individual water heaters and the units are heated via electric baseboard wall heaters.

### SURVEY PROCESS

The 2015 survey was limited to the following units: Units B4, B6, 105, 106, 111, 113, 114, 117, 122, 128, 205, 206, 215, 216, 217, 321, 323, 324, 326, 327,328, 329, 330, 331 and the B Level Laundry Room, Management Office and Community Room. Per KCHA's request, the materials included in this investigation were limited to vinyl floor tile and mastic, sheet flooring, rubber base mastic, wallboard and joint compound, wall texture, ceiling texture, and kitchen sink undercoatings. Accessible building areas included in the scope of work were inspected by AHERA Certified Building Inspector Janet Murphy (Cert. #151585, Exp. 5/26/16) on December 17, 2015. Inaccessible spaces are those requiring selective demolition (such as chases), fall protection, or confined-space entry protocols to gain access.

Confirmation samples of the wall/ceiling texture were collected by AHERA Certified Building Inspector Janet Murphy (Cert. #IMR-22-8300A, Exp. 3/23/23) from the following locations on April 27, 2022: Unit 115, 200, the Community Room, Laundry Room, Property Management Office, basement hall and 3<sup>rd</sup> floor hall.

When observed, suspect-ACMs were sampled, assigned a unique identification number, and transmitted for analysis to SAT Labs (NVLAP #200768-0) under chain-of-custody protocols. Samples were analyzed according to EPA Method 600R-93/116 using Polarized Light Microscopy (PLM), which has a reliable limit of quantification of 1% asbestos by volume. While PBS has endeavored to identify or has presumed the presence and type of ACMs in concealed locations, additional unidentified ACMs may exist. Suspect ACMs that were not included in the scope of this investigation may exist.

### FINDINGS

### Asbestos-Containing Materials (ACM)

PBS collected and analyzed 58 samples of representative suspect materials for asbestos content. The following materials were determined to contain **greater than 1% asbestos**.

- Yellow Floral Pattern and Tan Floral Pattern Sheet Vinyl first layer of flooring or under carpet or newer sheet vinyl and vinyl floor tile in kitchens, bathrooms, foyers, living\dinning rooms and closets of all units (Approximately 55,000 SF);
- Gray and White Sink Undercoating kitchen sinks in all units surveyed (Approximately 27 each).

#### Limited Asbestos Survey Report King County Housing Authority

### KCHA Burien Park Apartments Summary of Findings

# The materials above may be present in units and building areas that were not accessed as part of this investigation and should be considered asbestos-containing.

### Non-Asbestos Containing Materials

The following materials were sampled and **did not** contain detectable asbestos.

- Wall and Ceiling Texture ceilings/walls of all units and common areas
- Texture Overspray under flooring of all units
- White and Brown Covebase and Mastic
- Gray/Tan Square Pattern Sheet Vinyl
- Brown Pebble Pattern Sheet Vinyl
- White Square Pattern Sheet Vinyl
- Gray Sheet Vinyl
- 12" Gray Vinyl Floor Tiles with Pink and Blue Spots with Brown or Yellow Mastic
- 12" Tan Vinyl Floor Tile with Brown or Yellow Mastic
- Light Weight Concrete Under Carpets
- Heat Shield in Light Fixtures
- 12" White Ceiling Tiles and Mastic
- Laminate Counters and Mastic
- Yellow Carpet Mastic
- Gypsum Wallboard and Joint Compound

See the PLM Asbestos Bulk Sample Inventory and laboratory report included in Tab 2 for additional information.

### RECOMMENDATIONS

### Asbestos-Containing Materials (ACM)

PBS recommends that ACMs to be impacted by renovation activities be removed prior to construction or only be impacted by properly trained and protected personnel in accordance with applicable local, state and federal regulations. A qualified asbestos abatement contractor licensed in the State of Washington should be employed for any removal and proper disposal of ACM in accordance with all applicable local, state and federal regulations.

The possibility exist that concealed suspect ACM may be present in wall and ceiling cavities or other concealed areas of the building. These may include, but are not limited to ACM pipe insulation and hard-mudded fittings, other mechanical insulation, vibration joint cloth or sealants on ductwork, glued ceiling tiles, construction adhesives and wall mastics, flooring sub-layers, and vapor barriers or weatherproofing. Any suspect ACMs that were not included in this survey should be considered asbestos-containing until properly sampled by an AHERA Certified Building Inspector.

### Limited Asbestos Survey Report King County Housing Authority

KCHA Burien Park Apartments Summary of Findings

Report prepared by:

Janet murp

Janet Murphy AHERA Building Inspector Cert. #IMR-22-8300A, Exp. 3/23/2023 Report reviewed by:

Mark a. Siley

Mark Hiley Senior Project Manager

**REPORT D.1** 

# TAB 2 ASBESTOS BULK SAMPLE DATA

PBS Sample #	Material Type	Sample Location	Lab Description	Lab Result	<u>Lab</u>
40573.109 -01	Heat Shield	In-light fixture in Unit B4	Layer 1: White fibrous material	NAD	NVL
40573.109 -02	12" White ceiling tile with mastic	Laundry Room Lounge	Layer 1: Gray fibrous material w/white paint	NAD	NVL
40573.109 -03	Joint compound Gypsum wallboard	Unit B4	Layer 1: White compacted powdery material w/paint Layer 2: White chalky material w/paper	NAD NAD	NVL
40573.109 -04	Joint compound Gypsum wallboard	Unit 205	Layer 1: White compacted powdery material w/paint Layer 2: White chalky material w/paper	NAD NAD	NVL
40573.109 -05	Yellow carpet mastic	Office	Layer 1: White/brown/black woven fibrous carpet material Layer 2: Yellow soft mastic w/woven fibrous backing Layer 3: Gray sandy/brittle material	NAD NAD NAD	NVL
40573.109 -06	White carpet mastic	Community Room	Layer 1: White soft mastic	NAD	NVL
40573.109 -07	Yellow carpet mastic	Unit B4	Layer 1: Yellow soft mastic	NAD	NVL
40573.109 -08	Brown cove base mastic	Unit 128	Layer 1: Brown brittle mastic Layer 2: Trace white compacted powdery material w/paint	NAD NAD	NVL
40573.109 -09	Brown cove base mastic	Unit 215	Layer 1: Brown brittle mastic Layer 2: White compacted powdery material w/paint	NAD NAD	NVL
40573.109 -10	White cove base mastic	Unit 231	Layer 1: White soft mastic Layer 2: White compacted powdery material w/paint	NAD NAD	NVL
40573.109 -11	White cove base mastic	Unit 326	Layer 1: White soft mastic Layer 2: White compacted powdery material w/paint	NAD NAD	NVL
40573.109 -12	Counter laminate Mastic	Unit 321 - Kitchen	Layer 1: Brown flat/hard compressed fibrous material w/gray surface	NAD	NVL
40570 400 40	Ocumber lessionts	Unit 231 - Bathroom	Layer 2: Yellow soft mastic	NAD	NI) //
40573.109 -13	Counter laminate Mastic	Unit 231 - Bathroom	Layer 1: Brown flat/hard compressed fibrous material w/tan surface Layer 2: Yellow soft mastic	NAD NAD	NVL
40573.109 -14	Counter laminate Mastic	Unit 216 - Kitchen	Layer 1: Brown flat/hard compressed fibrous material w/tan surface	NAD	NVL
40573.109 -15	Counter laminate Mastic	Unit 128 - Kitchen	Layer 2: Yellow soft mastic Layer 1: Brown flat/hard compressed fibrous material w/gray surface	NAD NAD NAD	NVL
			Layer 2: Yellow soft mastic	INAD	

PBS Sample #	Material Type	Sample Location	Lab Description	Lab Result	<u>Lab</u>
40573.109 -16	Gray sink undercoat	Unit B6 - Kitchen	Layer 1: Gray soft flaky material	NAD	NVL
40573.109 -17	Gray sink undercoat	Office Kitchenette	Layer 1: Gray soft flaky material	NAD	NVL
40573.109 -18	Gray sink undercoat	Unit 206 - Kitchen	Layer 1: Gray soft flaky material	NAD	NVL
40573.109 -19	Gray sink undercoat	Unit 113 - Kitchen	Layer 1: Gray/white soft flaky material	NAD	NVL
40573.109 -20	Gray sink undercoat	Unit 321 Kitchen	Layer 1: Gray/white soft flaky material	NAD	NVL
40573.109 -21	Lightweight concrete overspray	Unit 329 - Under carpet in Bedroom	Layer 1: White textured powdery material w/paint Layer 2: Gray sandy/brittle material	NAD NAD	NVL
40573.109 -22	Lightweight concrete Yellow mastic Paper	Unit 105 - Under gray square sheet vinyl	Layer 1: Gray brittle material Layer 2: Yellow soft mastic Layer 3: Gray paper	NAD NAD NAD	NVL
40573.109 -23	Lightweight concrete White mastic Paper	Unit 205 - Under carpet in Living Unit	Layer 1: Gray sandy/brittle material Layer 2: White soft mastic Layer 3: Gray paper	NAD NAD NAD	NVL
40573.109 -24	Ceiling texture	Unit 216 - Hall	Layer 1: White textured powdery material w/paint	NAD	NVL
40573.109 -25	Ceiling texture	Unit 321 - Hall	Layer 1: White textured powdery material w/paint Layer 2: White chalky material w/paper	NAD NAD	NVL
40573.109 -26	Ceiling texture	Unit 111 - Kitchen	Layer 1: White textured powdery material w/paint Layer 2: White chalky material w/paper	NAD NAD	NVL
40573.109 -27	Wall texture	Unit 326 - Closet	Layer 1: White textured powdery material w/paint Layer 2: White chalky material w/paper	NAD NAD	NVL
40573.109 -28	Wall texture	Community Room Closet	Layer 1: White textured powdery material w/paint Layer 2: White chalky material w/paper	NAD NAD	NVL
40573.109 -29	Wall texture	Community Room Kitchen	Layer 1: White textured powdery material w/paint & paper	NAD	NVL
40573.109 -30	Wall texture	Room 128 - Wall under sink	Layer 1: White textured powdery material w/paint Layer 2: White chalky material w/paper	NAD NAD	NVL
40573.109 -31	Wall texture	Room 327 - Bedroom	Layer 1: Beige texture powdery material w/paint Layer 2: Beige chalky material w/paper	NAD NAD	NVL

PBS Sample # 40573.109 -32		Sample Location Room 324 - Living Room/Dining Room	Lab Description Layer 1: White textured powdery material w/paint & paper	<u>Lab Result</u>	<u>Lab</u>
40573.109 -33	Gray sheet vinyl Mastic Brown pebble pattern sheet vinyl Yellow mastic	Community Room - Kitchen	Layer 1: Gray vinyl Layer 2: Yellow mastic Layer 3: Gray soft material Layer 4: Beige pebbly patterned vinyl Layer 5: Gray fibrous backing w/mastic	NAD NAD NAD NAD NAD	NVL
40573.109 -34	Carpet, Mastic White sheet vinyl	Laundry Room Lounge - Basement level	Layer 1: Black/white woven fibrous material Layer 2: Yellow mastic w/paint & wood	NAD NAD	NVL
40573.109 -35	Gray/tan square sheet vinyl Yellow floral pattern sheet vinyl	Unit B4	Layer 1: Tan sheet vinyl Layer 2: Gray fibrous backing w/mastic Layer 3: Brown/beige sheet vinyl Layer 4: Gray fibrous backing mastic	NAD NAD NAD 43% Chrysotile	NVL
40573.109 -36	12" Gray vinyl floor tile Brown mastic	Office under carpet	Layer 1: Gray brittle material w/paint Layer 2: Brown soft material	NAD NAD	NVL
40573.109 -37	Gray/tan square sheet vinyl 12" Gray vinyl floor tile Concrete	Office under carpet at Foyer	Layer 1: Gray sheet vinyl Layer 2: Gray fibrous backing w/mastic Layer 3: Gray tile Layer 4: White/yellow mastic Layer 5: Gray brittle material Layer 6: Gray sandy brittle material	NAD NAD NAD NAD NAD	NVL
40573.109 -38	Gray/tan square sheet vinyl Overspray Yellow floral sheet vinyl	Unit B6 - Bathroom	Layer 1: Tan sheet vinyl Layer 2: Gray fibrous backing w/mastic Layer 3: Beige vinyl w/paint Layer 4: Gray fibrous backing w/mastic	NAD NAD NAD 42% Chrysotile	NVL
40573.109 -39	Gray sheet vinyl Brown pebble pattern sheet vinyl	Community Center - Women's Restroom	Layer 1: Gray vinyl Layer 2: Yellow mastic Layer 3: Brown pebble patterned vinyl Layer 4: Gray fibrous backing w/mastic	NAD NAD NAD NAD	NVL
40573.109 -40	Gray/tan square sheet vinyl Mastic Yellow floral pattern sheet vinyl Mastic	Unit 117 - Closet floor	Layer 1: Gray sheet vinyl Layer 2: Gray fibrous backing w/mastic Layer 3: Beige sheet vinyl Layer 4: Gray fibrous backing w/mastic	NAD NAD NAD NAD	NVL
40573.109 -41	12" Tan spotted vinyl floor tile Brown mastic	Unit 122 - Kitchen	Layer 1: White tile Layer 2: Brown soft material	NAD NAD	NVL
40573.109 -42	Gray/tan squares sheet vinyl	Unit 122 - Bathroom	Layer 1: Gray/tan sheet vinyl	NAD	NVL

PBS Sample #	<u>Material Type</u> Mastic Brown pebble pattern sheet Mastic	Sample Location	Lab Description Layer 2: Gray fibrous backing w/mastic Layer 3: Gray brittle material Layer 4: Brown pebble patterned sheet vinyl Layer 5: Beige fibrous backing w/mastic	<u>Lab Result</u> NAD NAD NAD NAD	<u>Lab</u>
40573.109 -43	Tan floral pattern Sheet vinyl Mastic	Unit 128 - Bathroom	Layer 1: Tan sheet vinyl Layer 2: Gray fibrous backing w/mastic	NAD 44% Chrysotile	NVL
40573.109 -44	White square sheet vinyl Yellow floral sheet	Unit 128 - Kitchen	Layer 1: Beige sheet vinyl Layer 2: Gray fibrous backing w/mastic	NAD NAD	NVL
40573.109 -45	12" Tan vinyl floor tile w/pink & blue spots Yellow mastic Yellow floral pattern sheet vinyl Yellow mastic	Unit 108 - Closet	Layer 1: Beige tile Layer 2: Yellow mastic Layer 3: Beige sheet vinyl Layer 4: Gray fibrous backing w/mastic	NAD NAD NAD 42% Chrysotile	NVL
40573.109 -46	Gray/Tan square sheet vinyl Mastic Tan floral pattern sheet vinyl Mastic	Unit 215 - Bathroom	Layer 1: Tan sheet vinyl Layer 2: Gray fibrous backing w/mastic Layer 3: Tan sheet vinyl Layer 4: Gray fibrous backing w/mastic	NAD NAD NAD 43% Chrysotile	NVL
40573.109 -47	12" Tan vinyl floor tile w/spots Mastic Yellow floral sheet vinyl Mastic		Layer 1: Tan/beige tile Layer 2: Yellow mastic Layer 3: Beige sheet vinyl Layer 4: Gray fibrous backing w/mastic	NAD NAD NAD 45% Chrysotile	NVL
40573.109 -48	Gray/tan square vinyl floor tile Mastic 12" Tan vinyl floor tile with spots Mastic	Unit 215 - Bathroom	Layer 1: Tan sheet vinyl Layer 2: Gray fibrous backing w/mastic Layer 3: Brown sheet vinyl Layer 4: Gray fibrous backing w/mastic Layer 5: Beige powdery material w/paint	NAD NAD NAD 44% Chrysotile NAD	NVL
40573.109 -49	Gray/tan square sheet vinyl	Unit 217 - Foyer	Layer 1: Tan sheet vinyl Layer 2: Gray fibrous backing	NAD NAD	NVL
40573.109 -50	12" Tan vinyl floor tile w/spots Mastic Yellow floral sheet vinyl Mastic	Unit 330 - Kitchen	Layer 1: Beige tile Layer 2: Yellow mastic Layer 3: Brown sheet vinyl Layer 4: Gray fibrous backing w/mastic	NAD NAD NAD 42% Chrysotile	NVL
40573.109 -51	Tan floral sheet vinyl Mastic	Unit 32 - Under carpet	Layer 1: Tan sheet vinyl Layer 2: Gray fibrous backing w/mastic	NAD 45% Chrysotile	NVL

	Material Type 12" Tan vinyl floor tile w/spots, Mastic Brown sheet vinyl, Mastic Yellow floral sheet vinyl, Mastic	<u>Sample Location</u> Unit 324 - Closet	Lab Description Layer 1: Tan tile Layer 2: Gray brittle material w/paint Layer 3: Brown sheet vinyl Layer 4: Gray fibrous backing w/mastic	Lab Result NAD NAD NAD 45% Chrysotile	<u>Lab</u> NVL
40573.109 -53	Gray sheet vinyl Brown sheet vinyl	Laundry Room B	Layer 1: Gray vinyl Layer 2: Brown vinyl	NAD NAD	NVL
40573.109 -54	Gray/tan sheet vinyl Mastic Yellow floral sheet vinyl Mastic	Unit 114 - Kitchen	Layer 1: Tan sheet vinyl Layer 2: Gray fibrous backing w/mastic Layer 3: Beige tile Layer 4: Yellow mastic Layer 5: Tan sheet vinyl Layer 6: Gray fibrous backing w/mastic	NAD NAD NAD NAD NAD 42% Chrysotile	NVL
40573.109 -55	Gray/tan sheet vinyl, Mastic White sheet vinyl, Mastic Yellow floral sheet vinyl, Mastic	Unit 105 - Closet	Layer 1: Gray sheet vinyl Layer 2: Gray fibrous backing w/mastic Layer 3: Beige sheet vinyl Layer 4: Gray fibrous backing w/mastic	NAD NAD NAD 44% Chrysotile	NVL
40573.109 -56	Tan floral sheet vinyl Mastic	Unit 321 - Closet	Layer 1: Beige sheet vinyl Layer 2: Gray fibrous backing w/mastic	NAD 45% Chrysotile	NVL
40573.109 -57	Yellow floral sheet vinyl Mastic	Unit 321 - Kitchen	Layer 1: Brown sheet vinyl Layer 2: Gray fibrous backing w/mastic	NAD 42% Chrysotile	NVL
40573.109 -58	Gray/tan sheet vinyl Mastic Tan floral sheet vinyl Mastic	Unit 326 - Kitchen under oven	Layer 1: Tan sheet vinyl Layer 2: Gray fibrous backing w/mastic Layer 3: Tan sheet vinyl Layer 4: Gray fibrous backing w/mastic	NAD NAD NAD 45% Chrysotile	NVL
-1	Wall texture (April 2022)	Unit 115 Closet Wall	Layer 1: White powdery material with paint	NAD	SAT
-2	Wall texture (April 2022)	Property Management Office	Layer 1: Trace white powdery material with paint Layer 2: White chalky material with paint	NAD NAD	SAT
-3	Wall texture (April 2022)	Basement Hall Wall	Layer 1: Trace white powdery material with paint Layer 2: Brown paper	NAD	SAT
-4	Wall texture (April 2022)	Community Room	Layer 1: White Powdery material with paint Layer 2: White chalky material with paper	NAD	SAT
-5	Wall texture (April 2022)	Unit 200 Closet Wall	Layer 1: Trace white powdery material with paint Layer 2: White chalky material with paper	NAD	SAT

**REPORT D.1** 

December 21, 2015

Janet Murphy PBS Environmental (Seattle) 2517 Eastlake Ave E, Suite 100 Seattle, WA 98102



Laboratory | Management | Training

#### RE: Bulk Asbestos Fiber Analysis; NVL Batch # 1523131.00

Client Project: 40573.109 Location: KCHA Burien Park Apartments

Dear Ms. Murphy,

Enclosed please find test results for the 30 sample(s) submitted to our laboratory for analysis on 12/18/2015.

Examination of these samples was conducted for the presence of identifiable asbestos fibers using polarized light microscopy (PLM) with dispersion staining in accordance with both **EPA 600/M4-82-020**, Interim Method for the Determination of Asbestos in Bulk Insulation Samples and **EPA 600/R-93/116** Method for the Determination of Asbestos in Bulk Building Materials.

For samples containing more than one separable layer of materials, the report will include findings for each layer (labeled Layer 1 and Layer 2, etc. for each individual layer). The asbestos concentration in the sample is determined by calibrated visual estimation.

For those samples with asbestos concentrations between 1 and 10 percent based on visual estimation, the EPA recommends a procedure known as point counting (NESHAPS, 40 CFR Part 61). Point counting is a statistically more accurate means of quantification for samples with low concentrations of asbestos.

The detection limit for the calibrated visual estimation is <1%, 400 point counts is 0.25% and 1000 point counts is 0.1%

Samples are archived for two weeks following analysis. Samples that are not retrieved by the client are discarded after two weeks.

Thank you for using our laboratory services. Please do not hesitate to call if there is anything further we can assist you with.

Sincerely,

Nick Ly, Technical Director

1.888.NVL.LABS Enc.: Sample Results 1.888.(685.5227) www.nvllabs.com



Lab Code: 102063-0

page 1 of 15

NVL Laboratories, Inc. 4708 Aurora Ave N, Seattle, WA 98103 p 206.547.0100 | f 206.634.1936



**Bulk Asbestos Fibers Analysis** 

By Polarized Light Microscopy

Client: PBS Environmental (Seattle)		Batch #: 1523131.00
Address: 2517 Eastlake Ave E, Suite 100		Client Project #: 40573.109
Seattle, WA 98102		Date Received: 12/18/2015
		Samples Received: 30
Attention: Ms. Janet Murphy		Samples Analyzed: 30
Project Location: KCHA Burien Park Apartments		Method: EPA/600/R-93/116
		& EPA/600/M4-82-020
Lab ID: 15138266Client Sample #: 40573.109-1Location: KCHA Burien Park Apartments		
Layer 1 of 1 Description: White fibrous material		
Non-Fibrous Materials:	Other Fibrous Materials:%	Asbestos Type: %
Binder/Filler	Glass fibers 56%	None Detected ND
	Glass libers 50%	None Detected ND
Lab ID: 15138267 Client Sample #: 40573.109-2		
Location: KCHA Burien Park Apartments		
Comments: No mastic present.		
Layer 1 of 1Description: Gray fibrous material with white pa	int	
Non-Fibrous Materials:	Other Fibrous Materials:%	Asbestos Type: %
Binder/Filler, Paint, Perlite	Cellulose 45%	None Detected ND
Glass beads	Glass fibers 21%	
Lab ID: 15138268 Client Sample #: 40573.109-3		
Location: KCHA Burien Park Apartments		
Layer 1 of 2 Description: White compacted powdery materia	l with paint	
Non-Fibrous Materials:	Other Fibrous Materials:%	Asbestos Type: %
Calcareous particles, Paint	Cellulose 2%	None Detected ND
Layer 2 of 2 Description: White chalky material with paper		
Non-Fibrous Materials:	Other Fibrous Materials:%	Asbestos Type: %
Binder/Filler, Gypsum/Binder	Cellulose 21%	None Detected ND
	Glass fibers 3%	

### Lab ID: 15138269 Client Sample #: 40573.109-4

Location: KCHA Burien Park Apartments

Sampled by: Client		Continue
Analyzed by: Lori Tseng	Date: 12/18/2015	
Reviewed by: Nick Ly	Date: 12/21/2015	Nick Ly, Technical Director

Note: If samples are not homogeneous, then subsamples of the components were analyzed separately. All bulk samples are analyzed using both EPA 600/R-93/116 and 600/M4-82-020 Methods with the following measurement uncertainties for the reported % Asbestos (1%=0-3%, 5%=1-9%, 10%=5-15%, 20%=10-30%, 50%=40-60%). This report relates only to the items tested. If sample was not collected by NVL personnel, then the accuracy of the results is limited by the methodology and acuity of the sample collector. This report shall not be reproduced except in full, without written approval of NVL Laboratories, Inc. It shall not be used to claim product endorsement by NVLAP or any other agency of the US Government



Bulk Asbestos Fibers Analysis By Polarized Light Microscopy

	: PBS Environmental (Seattle) : 2517 Eastlake Ave E, Suite 100 Seattle, WA 98102		Batch #: 1523131.00 Client Project #: 40573.109 Date Received: 12/18/2015 Samples Received: 30
Attention	: Ms. Janet Murphy		Samples Analyzed: 30
	KCHA Burien Park Apartments		Method: EPA/600/R-93/116 & EPA/600/M4-82-020
Layer 1 of 2	Description: White compacted powdery materia	al with paint	
	Non-Fibrous Materials:	Other Fibrous Materials:%	Asbestos Type: %
	Calcareous particles, Paint	Cellulose 3%	None Detected ND
Layer 2 of 2	Description: White chalky material with paper		
	Non-Fibrous Materials:	Other Fibrous Materials:%	Asbestos Type: %
	Binder/Filler, Gypsum/Binder	Cellulose 21%	None Detected ND
		Glass fibers 4%	
Lab ID: 15138 Location: KCH/	<b>270 Client Sample #: 40573.109-5</b> A Burien Park Apartments		
Layer 1 of 3	Description: White/brown/black woven fibrous of	carpet material	
	Non-Fibrous Materials:	Other Fibrous Materials:%	Asbestos Type: %
	Binder/Filler	Synthetic fibers 57%	None Detected ND
Layer 2 of 3	Description: Yellow soft mastic with woven fibro	ous backing	
	Non-Fibrous Materials:	Other Fibrous Materials:%	Asbestos Type: %
	Mastic/Binder, Binder/Filler	Synthetic fibers 35%	None Detected ND
		Cellulose 2%	
Layer 3 of 3	Description: Gray sandy/brittle material		
	Non-Fibrous Materials:	Other Fibrous Materials:%	Asbestos Type: %
	Binder/Filler, Sand, Mineral grains	Cellulose 2%	None Detected ND
	A Burien Park Apartments		
Layer 1 of 1	Description: White soft mastic		<b>A</b> - <b>b T</b>
	Non-Fibrous Materials:	Other Fibrous Materials:%	Asbestos Type: %
	Mastic/Binder	Synthetic fibers 2%	None Detected ND
Sampled by	y: Client	Ç	motor
-		2/18/2015	
Reviewed by	y: Nick Ly Date: 12	2/21/2015 Nick Ly,	Technical Director
600/R-93/116 and 6 20%=10-30%, 50%= limited by the meth	e not homogeneous, then subsamples of the components we 00/M4-82-020 Methods with the following measurement uncer 40-60%). This report relates only to the items tested. If samp odology and acuity of the sample collector. This report so shall not be used to claim product endorsement by NVLAP or	rtainties for the reported % Asbestos ( le was not collected by NVL personnel hall not be reproduced except in full	1%=0-3%, 5%=1-9%, 10%=5-15%, , then the accuracy of the results is , without written approval of NVL

**NVL Laboratories, Inc.** 4708 Aurora Ave N, Seattle, WA 98103 p 206.547.0100 | f 206.634.1936 | www.nvllabs.com

Bulk Asbestos Fibers Analysis By Polarized Light Microscopy Batch #: 1523131.00 Client: PBS Environmental (Seattle) Client Project #: 40573.109 Address: 2517 Eastlake Ave E, Suite 100 Seattle, WA 98102 Date Received: 12/18/2015 Samples Received: 30 Samples Analyzed: 30 Attention: Ms. Janet Murphy Method: EPA/600/R-93/116 Project Location: KCHA Burien Park Apartments & EPA/600/M4-82-020 Cellulose 1% Client Sample #: 40573.109-7 Lab ID: 15138272 Location: KCHA Burien Park Apartments Layer 1 of 1 Description: Yellow soft mastic Asbestos Type: % Non-Fibrous Materials: Other Fibrous Materials:% None Detected ND Mastic/Binder, Fine grains Cellulose 4% Lab ID: 15138273 Client Sample #: 40573.109-8 Location: KCHA Burien Park Apartments Layer 1 of 2 Description: Brown brittle mastic Non-Fibrous Materials: Other Fibrous Materials:% Asbestos Type: % None Detected ND Mastic/Binder Cellulose 5% Synthetic fibers 2% Layer 2 of 2 Description: Trace white compacted powdery material with paint Asbestos Type: % Non-Fibrous Materials: Other Fibrous Materials:% None Detected ND Cellulose Calcareous particles, Paint 2% Lab ID: 15138274 Client Sample #: 40573.109-9 Location: KCHA Burien Park Apartments Description: Brown brittle mastic Layer 1 of 2 Asbestos Type: % Other Fibrous Materials:% Non-Fibrous Materials: **None Detected ND** Cellulose Mastic/Binder, Fine grains 4% Talc fibers 2% Layer 2 of 2 Description: White compacted powdery material with paint Asbestos Type: % Non-Fibrous Materials: Other Fibrous Materials:% None Detected ND Calcareous particles, Paint Cellulose 2% Sampled by: Client Analyzed by: Lori Tseng Date: 12/18/2015 Reviewed by: Nick Ly Date: 12/21/2015 Nick Ly, Technical Director

**REPORT D.1** 

S

Note: If samples are not homogeneous, then subsamples of the components were analyzed separately. All bulk samples are analyzed using both EPA 600/R-93/116 and 600/M4-82-020 Methods with the following measurement uncertainties for the reported % Asbestos (1%=0-3%, 5%=1-9%, 10%=5-15%, 20%=10-30%, 50%=40-60%). This report relates only to the items tested. If sample was not collected by NVL personnel, then the accuracy of the results is limited by the methodology and acuity of the sample collector. This report shall not be reproduced except in full, without written approval of NVL Laboratories, Inc. It shall not be used to claim product endorsement by NVLAP or any other agency of the US Government

By Polarized Light Microscopy



Client: PBS Environmental (Seattle) Address: 2517 Eastlake Ave E, Suite 100 Seattle, WA 98102

### Attention: Ms. Janet Murphy

Project Location: KCHA Burien Park Apartments

Client Project #: 40573.109 Date Received: 12/18/2015 Samples Received: 30 Samples Analyzed: 30 Method: EPA/600/R-93/116 & EPA/600/M4-82-020

Batch #: 1523131.00

Location: KCH4	<b>Client Sample #: 40573.109-10</b> A Burien Park Apartments		
Layer 1 of 2	Description: White soft mastic		
	Non-Fibrous Materials:	Other Fibrous Materials:%	Asbestos Type: %
	Mastic/Binder	Cellulose 2%	None Detected ND
Layer 2 of 2	Description: White compacted powdery materia		
	Non-Fibrous Materials:	Other Fibrous Materials:%	Asbestos Type: %
	Calcareous particles, Paint	Cellulose 3%	None Detected ND
Lab ID: 151382 Location: KCHA	• •		
Layer 1 of 2	Description: White soft mastic		
	Non-Fibrous Materials:	Other Fibrous Materials:%	Asbestos Type: %
	Mastic/Binder	Cellulose 3%	None Detected ND
Layer 2 of 2	Description: White compacted powdery materia	al with paint	
	Non-Fibrous Materials:	Other Fibrous Materials:%	Asbestos Type: %
	Calcareous particles, Paint	Cellulose 4%	None Detected ND
Lab ID: 151382 Location: KCHA	<b>Client Sample #: 40573.109-12</b> A Burien Park Apartments		
Layer 1 of 2	Description: Brown flat hard compressed fibrout	us material with gray surface	
	Non-Fibrous Materials:	Other Fibrous Materials:%	Asbestos Type: %
	Laminate/binder	Cellulose 31%	None Detected ND
Layer 2 of 2	Description: Yellow soft mastic		
	Non-Fibrous Materials:	Other Fibrous Materials:%	Asbestos Type: %
	Mastic/Binder	Cellulose 6%	None Detected ND

Sampled by: Client		An fair
Analyzed by: Lori Tseng	Date: 12/18/2015	
Reviewed by: Nick Ly	Date: 12/21/2015	Nick Ly, Technical Director

Note: If samples are not homogeneous, then subsamples of the components were analyzed separately. All bulk samples are analyzed using both EPA 600/R-93/116 and 600/M4-82-020 Methods with the following measurement uncertainties for the reported % Asbestos (1%=0-3%, 5%=1-9%, 10%=5-15%, 20%=10-30%, 50%=40-60%). This report relates only to the items tested. If sample was not collected by NVL personnel, then the accuracy of the results is limited by the methodology and acuity of the sample collector. This report shall not be reproduced except in full, without written approval of NVL Laboratories, Inc. It shall not be used to claim product endorsement by NVLAP or any other agency of the US Government

Client: PBS Environmental (Seattle)

Address: 2517 Eastlake Ave E, Suite 100

# **Bulk Asbestos Fibers Analysis**

By Polarized Light Microscopy



Batch #: 1523131.00


Client Project #: 40573.109

Seattle, WA 98102 Date Received: 12/18/2015 Samples Received: 30 Samples Analyzed: 30 Attention: Ms. Janet Murphy Method: EPA/600/R-93/116 Project Location: KCHA Burien Park Apartments & EPA/600/M4-82-020 Client Sample #: 40573.109-13 Lab ID: 15138278 Location: KCHA Burien Park Apartments Laver 1 of 2 Description: Brown flat hard compressed fibrous material with tan surface Asbestos Type: % Non-Fibrous Materials: Other Fibrous Materials:% None Detected ND Laminate/binder Cellulose 31% Layer 2 of 2 **Description:** Yellow soft mastic Asbestos Type: % Non-Fibrous Materials: Other Fibrous Materials:% **None Detected ND** Mastic/Binder Cellulose 3% Synthetic fibers 2% Lab ID: 15138279 Client Sample #: 40573.109-14 Location: KCHA Burien Park Apartments Layer 1 of 2 Description: Brown flat hard compressed fibrous material with tan surface Asbestos Type: % Non-Fibrous Materials: Other Fibrous Materials:% None Detected ND Laminate/binder Cellulose 31% Description: Yellow soft mastic Layer 2 of 2 Asbestos Type: % Non-Fibrous Materials: Other Fibrous Materials:% None Detected ND Mastic/Binder Cellulose 4% Client Sample #: 40573.109-15 Lab ID: 15138280 Location: KCHA Burien Park Apartments Layer 1 of 2 Description: Brown flat hard compressed fibrous material with gray surface Asbestos Type: % Non-Fibrous Materials: Other Fibrous Materials:% None Detected ND Laminate/binder Cellulose 34% Description: Yellow soft mastic with debris Layer 2 of 2 Asbestos Type: % Non-Fibrous Materials: Other Fibrous Materials:% None Detected ND Mastic/Binder, Wood flakes Cellulose 2% Sampled by: Client Analyzed by: Lori Tseng Date: 12/18/2015 Reviewed by: Nick Ly Date: 12/21/2015 Nick Ly, Technical Director

Note: If samples are not homogeneous, then subsamples of the components were analyzed separately. All bulk samples are analyzed using both EPA 600/R-93/116 and 600/M4-82-020 Methods with the following measurement uncertainties for the reported % Asbestos (1%=0-3%, 5%=1-9%, 10%=5-15%, 20%=10-30%, 50%=40-60%). This report relates only to the items tested. If sample was not collected by NVL personnel, then the accuracy of the results is limited by the methodology and acuity of the sample collector. This report shall not be reproduced except in full, without written approval of NVL Laboratories, Inc. It shall not be used to claim product endorsement by NVLAP or any other agency of the US Government

**NVL Laboratories, Inc.** 4708 Aurora Ave N, Seattle, WA 98103

By Polarized Light Microscopy Batch #: 1523131.00 Client: PBS Environmental (Seattle) Client Project #: 40573.109 Address: 2517 Eastlake Ave E, Suite 100 Seattle, WA 98102 Date Received: 12/18/2015 Samples Received: 30 Samples Analyzed: 30 Attention: Ms. Janet Murphy Method: EPA/600/R-93/116 Project Location: KCHA Burien Park Apartments & EPA/600/M4-82-020 4% Wood fibers Client Sample #: 40573.109-16 Lab ID: 15138281 Location: KCHA Burien Park Apartments Layer 1 of 1 Description: Gray soft flaky material Asbestos Type: % Non-Fibrous Materials: Other Fibrous Materials:% None Detected ND Binder/Filler, Calcareous particles, Fine grains Cellulose 3% Lab ID: 15138282 Client Sample #: 40573.109-17 Location: KCHA Burien Park Apartments Layer 1 of 1 Description: Gray soft flaky material Non-Fibrous Materials: Other Fibrous Materials:% Asbestos Type: % None Detected ND Binder/Filler, Calcareous particles, Fine grains Cellulose 4% Lab ID: 15138283 Client Sample #: 40573.109-18 Location: KCHA Burien Park Apartments Layer 1 of 1 Description: Gray soft flaky material Asbestos Type: % Non-Fibrous Materials: Other Fibrous Materials:% Binder/Filler, Calcareous particles Cellulose 5% **None Detected ND** Client Sample #: 40573.109-19 Lab ID: 15138284 Location: KCHA Burien Park Apartments Layer 1 of 1 Description: Gray/white soft flaky material Asbestos Type: % Non-Fibrous Materials: Other Fibrous Materials:% Asphalt/Binder, Binder/Filler Cellulose 3% **Chrysotile 2%** Client Sample #: 40573.109-20 Lab ID: 15138285 Location: KCHA Burien Park Apartments



Note: If samples are not homogeneous, then subsamples of the components were analyzed separately. All bulk samples are analyzed using both EPA 600/R-93/116 and 600/M4-82-020 Methods with the following measurement uncertainties for the reported % Asbestos (1%=0-3%, 5%=1-9%, 10%=5-15%, 20%=10-30%, 50%=40-60%). This report relates only to the items tested. If sample was not collected by NVL personnel, then the accuracy of the results is limited by the methodology and acuity of the sample collector. This report shall not be reproduced except in full, without written approval of NVL Laboratories, Inc. It shall not be used to claim product endorsement by NVLAP or any other agency of the US Government



p 206.547.0100 | f 206.634.1936 | www.nvllabs.com

Bulk Asbestos Fibers Analysis

NVL Laboratories, Inc. 4708 Aurora Ave N, Seattle, WA 98103

p 206.547.0100 | f 206.634.1936 | www.nvllabs.com

RF	<b>PO</b>	RT.	<b>D.</b> 1
	JN		
			₩
L	Α	В	S

**Bulk Asbestos Fibers Analysis** 

By Polarized Light Microscopy

	: PBS Environmental (Seattle) : 2517 Eastlake Ave E, Suite 100		Batch #: 1523131.00 Client Project #: 40573.109
Address.	Seattle, WA 98102		Date Received: 12/18/2015
			Samples Received: 30
Attention:	Ms. Janet Murphy		Samples Analyzed: 30
	KCHA Burien Park Apartments		Method: EPA/600/R-93/116
			& EPA/600/M4-82-020
Layer 1 of 1	Description: Gray/white soft flaky material		
	Non-Fibrous Materials:	Other Fibrous Materials:%	Asbestos Type: %
	Binder/Filler, Calcareous particles	Cellulose 4%	Chrysotile 3%
Lab ID: 151382	286 Client Sample #: 40573.109-21		
Location: KCHA	A Burien Park Apartments		
Layer 1 of 2	Description: White textured powdery material	with paint	
	Non-Fibrous Materials:	Other Fibrous Materials:%	Asbestos Type: %
	Calcareous particles, Paint	Cellulose 3%	None Detected ND
Layer 2 of 2	Description: Gray sandy/brittle material		
	Non-Fibrous Materials:	Other Fibrous Materials:%	Asbestos Type: %
	Binder/Filler, Sand, Mineral grains	Cellulose 2%	None Detected ND
Lab ID: 151382	287 Client Sample #: 40573.109-22		
Location: KCHA	A Burien Park Apartments		
Layer 1 of 3	Description: Gray brittle material		
	Non-Fibrous Materials:	Other Fibrous Materials:%	Asbestos Type: %
	Binder/Filler, Calcareous particles	Cellulose 2%	None Detected ND
Layer 2 of 3	Description: Yellow soft mastic		
	Non-Fibrous Materials:	Other Fibrous Materials:%	Asbestos Type: %
	Mastic/Binder	Cellulose 4%	None Detected ND
Layer 3 of 3	Description: Gray paper		
	Non-Fibrous Materials:	Other Fibrous Materials:%	Asbestos Type: %
	Binder/Filler	Cellulose 55%	None Detected ND
		Synthetic fibers 4%	

### Lab ID: 15138288 Client Sample #: 40573.109-23

Location: KCHA Burien Park Apartments

Sampled by: Client		Do for
Analyzed by: Lori Tseng	Date: 12/18/2015 _	
Reviewed by: Nick Ly	Date: 12/21/2015	Nick Ly, Technical Director

Note: If samples are not homogeneous, then subsamples of the components were analyzed separately. All bulk samples are analyzed using both EPA 600/R-93/116 and 600/M4-82-020 Methods with the following measurement uncertainties for the reported % Asbestos (1%=0-3%, 5%=1-9%, 10%=5-15%, 20%=10-30%, 50%=40-60%). This report relates only to the items tested. If sample was not collected by NVL personnel, then the accuracy of the results is limited by the methodology and acuity of the sample collector. This report shall not be reproduced except in full, without written approval of NVL Laboratories, Inc. It shall not be used to claim product endorsement by NVLAP or any other agency of the US Government

By Polarized Light Microscopy



Client: PBS Environmental (Seattle) Address: 2517 Eastlake Ave E, Suite 100 Seattle, WA 98102 Attention: Ms. Janet Murphy			<b>Batch #: 1523131.00</b> Client Project #: 40573.109 Date Received: 12/18/2015 Samples Received: 30
			Samples Analyzed: 30
	n: KCHA Burien Park Apartments		Method: EPA/600/R-93/116 & EPA/600/M4-82-020
Layer 1 of 3	Description: Gray sandy/brittle material		
	Non-Fibrous Materials:	Other Fibrous Materials:%	Asbestos Type: %
	Binder/Filler, Sand, Mineral grains	Cellulose 2%	None Detected ND
Layer 2 of 3	Description: White soft mastic		
	Non-Fibrous Materials:	Other Fibrous Materials:%	Asbestos Type: %
	Mastic/Binder	Cellulose 2%	None Detected ND
Layer 3 of 3	Description: Gray paper		
	Non-Fibrous Materials:	Other Fibrous Materials:%	Asbestos Type: %
	Binder/Filler	Cellulose 62%	None Detected ND
		Synthetic fibers 5%	
Lab ID: 15138 Location: KCH Layer 1 of 1	3289 Client Sample #: 40573.109-2 A Burien Park Apartments Description: White textured powdery mate		
	Non-Fibrous Materials:	Other Fibrous Materials:%	Asbestos Type: %
	Calcareous particles, Paint	Cellulose 2%	None Detected ND
		Talc fibers 1%	
Lab ID: 15138 Location: KCH	A Burien Park Apartments	25	
Layer 1 of 2	Description: White textured powdery mate	rial with paint	
	Non-Fibrous Materials:	Other Fibrous Materials:%	Asbestos Type: %
	Calcareous particles, Paint	Cellulose 2%	None Detected ND
Layer 2 of 2	Description: White chalky material with pa	per	
	Non-Fibrous Materials:	Other Fibrous Materials:%	Asbestos Type: %
	Binder/Filler, Gypsum/Binder	Cellulose 25%	None Detected ND
Sampled b	y: Client		So for
Analyzed b	y: Lori Tseng Dat	t <b>e:</b> 12/18/2015	and the second s
Reviewed h	by: Nick Ly Dat	te: 12/21/2015 Nick Ly	, Technical Director

Note: If samples are not homogeneous, then subsamples of the components were analyzed separately. All bulk samples are analyzed using both EPA 600/R-93/116 and 600/M4-82-020 Methods with the following measurement uncertainties for the reported % Asbestos (1%=0-3%, 5%=1-9%, 10%=5-15%, 20%=10-30%, 50%=40-60%). This report relates only to the items tested. If sample was not collected by NVL personnel, then the accuracy of the results is limited by the methodology and acuity of the sample collector. This report shall not be reproduced except in full, without written approval of NVL Laboratories, Inc. It shall not be used to claim product endorsement by NVLAP or any other agency of the US Government

Attention: Ms. Janet Murphy

Client: PBS Environmental (Seattle)

Address: 2517 Eastlake Ave E, Suite 100 Seattle, WA 98102

# Bulk Asbestos Fibers Analysis

By Polarized Light Microscopy



Batch #: 1523131.00

Client Project #: 40573.109

Date Received: 12/18/2015 Samples Received: 30 Samples Analyzed: 30

Method: EPA/600/R-93/116 Project Location: KCHA Burien Park Apartments & EPA/600/M4-82-020 Client Sample #: 40573.109-26 Lab ID: 15138291 Location: KCHA Burien Park Apartments Laver 1 of 2 Description: White textured powdery material with paint Asbestos Type: % Non-Fibrous Materials: Other Fibrous Materials:% None Detected ND Calcareous particles, Paint Cellulose 2% Layer 2 of 2 Description: White chalky material with paper Asbestos Type: % Non-Fibrous Materials: Other Fibrous Materials:% **None Detected ND** Binder/Filler, Gypsum/Binder Cellulose 21% Glass fibers 3% Lab ID: 15138292 Client Sample #: 40573.109-27 Location: KCHA Burien Park Apartments Layer 1 of 2 Description: White textured powdery material with paint Asbestos Type: % Non-Fibrous Materials: Other Fibrous Materials:% None Detected ND Calcareous particles, Paint Cellulose 3% Description: White chalky material with paper Layer 2 of 2 Asbestos Type: % Non-Fibrous Materials: Other Fibrous Materials:% None Detected ND Binder/Filler, Gypsum/Binder Cellulose 22% Glass fibers 3% Lab ID: 15138293 Client Sample #: 40573.109-28 Location: KCHA Burien Park Apartments Layer 1 of 2 Description: White textured powdery material with paint

Non-Fibrous Materials: Other Fibrous Materials:% Calcareous particles, Paint Cellulose

Asbestos Type: % None Detected ND

3%

· · · · · · · · · · · · · · · · · · ·			
Sampled by: Client		the face	Ì
Analyzed by: Lori Tseng	Date: 12/18/2015		
Reviewed by: Nick Ly	Date: 12/21/2015	Nick Ly, Technical Director	J

Note: If samples are not homogeneous, then subsamples of the components were analyzed separately. All bulk samples are analyzed using both EPA 600/R-93/116 and 600/M4-82-020 Methods with the following measurement uncertainties for the reported % Asbestos (1%=0-3%, 5%=1-9%, 10%=5-15%, 20%=10-30%, 50%=40-60%). This report relates only to the items tested. If sample was not collected by NVL personnel, then the accuracy of the results is limited by the methodology and acuity of the sample collector. This report shall not be reproduced except in full, without written approval of NVL Laboratories, Inc. It shall not be used to claim product endorsement by NVLAP or any other agency of the US Government

NVL Laboratories, Inc. 4708 Aurora Ave N, Seattle, WA 98103

p 206.547.0100 | f 206.634.1936 | www.nvllabs.com

	By Polarized Light	Microscopy	
Client	: PBS Environmental (Seattle)		Batch #: 1523131.00
Address: 2517 Eastlake Ave E, Suite 100			Client Project #: 40573.109
	Seattle, WA 98102		Date Received: 12/18/2015
			Samples Received: 30
Attention	: Ms. Janet Murphy		Samples Analyzed: 30
Project Location	KCHA Burien Park Apartments		Method: EPA/600/R-93/116
			& EPA/600/M4-82-020
Layer 2 of 2	Description: White chalky material with paper		
	Non-Fibrous Materials:	Other Fibrous Materials:%	Asbestos Type: %
	Binder/Filler, Gypsum/Binder	Cellulose 25%	None Detected ND
Lab ID: 15138	294 Client Sample #: 40573.109-29		
Location: KCHA	A Burien Park Apartments		
Layer 1 of 1	Description: White textured powdery material w	ith paint and paper	
	Non-Fibrous Materials:	Other Fibrous Materials:%	Asbestos Type: %
	Calcareous particles, Paint, Binder/Filler	Cellulose 22%	None Detected ND
Lab ID: 15138 Location: KCH	<b>295 Client Sample #: 40573.109-30</b> A Burien Park Apartments		
Layer 1 of 2	Description: White textured powdery material w	ith naint	
	Non-Fibrous Materials:	Other Fibrous Materials:%	Asbestos Type: %
		Cellulose 3%	None Detected ND
	Calcareous particles, Paint	Cellulose 3%	None Delected ND
Layer 2 of 2	Description: White chalky material with paper		
	Non-Fibrous Materials:	Other Fibrous Materials:%	Asbestos Type: %
	Binder/Filler, Gypsum/Binder, Mica	Cellulose 22%	None Detected ND
		Glass fibers 2%	

**Bulk Asbestos Fibers Analysis** 

**REPORT D.1** 

S

Sampled by: Client		Anton
Analyzed by: Lori Tseng	Date: 12/18/2015	
Reviewed by: Nick Ly	Date: 12/21/2015	Nick Ly, Technical Director

Note: If samples are not homogeneous, then subsamples of the components were analyzed separately. All bulk samples are analyzed using both EPA 600/R-93/116 and 600/M4-82-020 Methods with the following measurement uncertainties for the reported % Asbestos (1%=0-3%, 5%=1-9%, 10%=5-15%, 20%=10-30%, 50%=40-60%). This report relates only to the items tested. If sample was not collected by NVL personnel, then the accuracy of the results is limited by the methodology and acuity of the sample collector. This report shall not be reproduced except in full, without written approval of NVL Laboratories, Inc. It shall not be used to claim product endorsement by NVLAP or any other agency of the US Government

## ASBESTOS LABORATORY SERVICES

**NVL Laboratories, Inc.** 4708 Aurora Ave N, Seattle, WA 98103

p 206.547.0100 | f 206.634.1936 | www.nvllabs.com



Rush Samples \_\_\_\_\_

**REPORT D.1** 

Company	PBS Environmental (Seattle)	NVL Batc	ch Nur	nber 1	52313	31.00	)
Address	2517 Eastlake Ave E, Suite 100	TAT 1 Day		AH No			
	Seattle, WA 98102	Rush TA	Т				
Project Manager	Ms. Janet Murphy	Due Date	12	/21/2015	5 Time	1:	:30 PM
Phone	(206) 233-9639	Email jar	net.mi	urphy@p	bsenv.o	com	
Cell	(206) 409-9904	<b>Fax</b> (86	66) 72	27-0140			

Project Name/Number: 40573.109

Project Location: KCHA Burien Park Apartments

### Subcategory PLM Bulk

Item Code ASB-02

EPA 600/R-93-116 Asbestos by PLM <bulk>

### Total Number of Samples 30

	Lab ID	Sample ID	Description	A/R
1	15138266	40573.109-1		Α
2	15138267	40573.109-2		Α
3	15138268	40573.109-3		Α
4	15138269	40573.109-4		Α
5	15138270	40573.109-5		Α
6	15138271	40573.109-6		Α
7	15138272	40573.109-7		Α
8	15138273	40573.109-8		Α
9	15138274	40573.109-9		Α
10	15138275	40573.109-10		Α
11	15138276	40573.109-11		Α
12	15138277	40573.109-12		Α
13	15138278	40573.109-13		Α
14	15138279	40573.109-14		Α
15	15138280	40573.109-15		Α
16	15138281	40573.109-16		Α
17	15138282	40573.109-17		Α
18	15138283	40573.109-18		Α

	Print Name	Signature	Company	Date	Time
Sampled by	Client				
Relinquished by	Courier				
Office Use Only	Print Name	Signature	Company	Date	Time
Received by	Justin Shearer		NVL	12/18/15	1330
Analyzed by	Lori Tseng		NVL	12/18/15	8:18 AM
Results Called by					
Faxed Emailed					
Special Instructions:					

Date: 12/18/2015 Time: 1:42 PM Entered By: Maxwell Raymond

### ASBESTOS LABORATORY SERVICES

**NVL Laboratories, Inc.** 4708 Aurora Ave N, Seattle, WA 98103

p 206.547.0100 | f 206.634.1936 | www.nvllabs.com



Rush Samples \_\_\_\_\_

Company PBS Environmental (Seattle)		NVL Batch Number 1523131.00		
Address	2517 Eastlake Ave E, Suite 100	TAT 1 Day	AH No	
	Seattle, WA 98102	Rush TAT		
Project Manager	Ms. Janet Murphy	Due Date 12/21/2015 Time	1:30 PM	
Phone	(206) 233-9639	Email janet.murphy@pbsenv.c	om	
Cell	(206) 409-9904	Fax (866) 727-0140		

Project Name/Number: 40573.109

Project Location: KCHA Burien Park Apartments

### Subcategory PLM Bulk

Item Code ASB-02

EPA 600/R-93-116 Asbestos by PLM <bulk>

### Total Number of Samples 30

#### Lab ID Sample ID Description A/R 19 15138284 40573.109-19 А 20 15138285 40573.109-20 А 21 15138286 40573.109-21 А 22 15138287 40573.109-22 А 23 15138288 40573.109-23 А 24 15138289 40573.109-24 А 25 15138290 40573.109-25 А 26 15138291 40573.109-26 А 27 15138292 40573.109-27 А 28 15138293 40573.109-28 А 29 15138294 40573.109-29 А 30 15138295 40573.109-30 А

	Print Name	Signature	Company	Date	Time
Sampled by	Client				
Relinquished by	Courier				
Office Use Only	Print Name	Signature	Company	Date	Time
Received by	Justin Shearer		NVL	12/18/15	1330
Analyzed by	Lori Tseng		NVL	12/18/15	8:18 AM
Results Called by					
Faxed Emailed					
Special Instructions:					

Date: 12/18/2015 Time: 1:42 PM Entered By: Maxwell Raymond

ENALS.		1
D	D	2
	D	J

# **REPORT D.1** 1523131

Projec	t: KCHA Burien Pa	ris A	partments	Project #:_	40573.109	
Analys	sis requested: PL	M		Date:	12/18/15	
Reling	'd by/Signature:	1 m	inphy	Date/Time:	12/18/15	
Receiv	ed by/Signature: J. Shear	(]]	stiffun	Date/Time:	12-18-15	1330
Fax re	sults to:	.2				COURTER
	Brian Stanford	X	Janet Murphy		Willem Mager	
	Ernest Edwards		Harry Goren		Tim Ogden	
X	Mark Hiley		Mike Smith		Ferman Fletcher	
	Gregg Middaugh		Prudy Stoudt-McRae		Other	
			christine R.			
TURN	<b>AROUND TIME:</b>					
	1 Hour	X	24 Hours		5 Days	
	2 Hours		48 Hours		Other	
	4 Hours					

BULK SAMPLE DATA FORM							
Lab #	Sample #	Material	Location	Lab			
	1.	Heat Shield	In light Fixture in B4				
	2.	12" white Ceiling Tile Mastic Joint Compound and	Laundry Room Lounge				
	3.	Joint Compound and Sypsum Wall board Composite					
	Ч.	11 //	205				
	5.	Yellow Carpet Mastic	Office				
	6.	White Carpet Mastic					
	7.	Yellow Covebase Mastic					
	8	Brown Covebase Mastic	128				
	9.	Brown Covebase Mastic	215				
	10.	White Covebase Nestic	231	5			
	11.	White Coubase Mastic	326				
	12.	Counter Luminote and Mostic	321 Kitchen				
	13,	50 - St.	231 Bathroom				
	14.	4	216 Kitchen				
	15.	10	128 Kitchen				

S:\Masters\Asbestos\Lab Chain-of-Custody.doc PBS ENVIRONMENTAL, 2517 EASTLAKE AVE E,#100, SEATTLE, WASHINGTON 981092 (206)-233-9639, FAX: (206)-727-0140



# **REPORT D.1 1523131**

Projec	t: KCHA Burien Pai	IL A	Dartments	Project #:_	40573.109
Analy	sis requested: アレ	Δ	Date:12/18/15		
Reling	'd by/Signature:	7 m	unphy	Date/Time:	12/18/15
Receiv	red by/Signature: <u>5. Sheer</u>	5-14	stirthum	Date/Time:	R-18-15 1330 Guriq
Fax re	sults to:	0			
	Brian Stanford	)ø	Janet Murphy		Willem Mager
	Ernest Edwards		Harry Goren		Tim Ogden
¥	Mark Hiley		Mike Smith		Ferman Fletcher
	Gregg Middaugh	□ ø	Prudy Stoudt-McRae ChristineR		Other
TURN	<b>AROUND TIME:</b>				
	1 Hour	<u>م</u>	24 Hours		5 Days
	2 Hours 4 Hours		48 Hours		Other

		BULK SAMPLE DATA	FORM	
Lab #	Sample #	Material	Location	Lab
	16.	Gray Sink Undercoat	B6 Kitchen	
	17.	- 1 - G	office kitchinette	
	18	<b>c</b> 1	206 Kitchen	
	19.	(1	113 Kitchen	
	20.	11	321 Kitchen	
	21,	Light Weight Concrete BUEFSDray.	329 Under Corpet in Bedroo Gray Square 105 Under Sheet Finy/ in Liv	n
	22.	GUETS Dray. Light Weight Concrete, Vellow Mastic, Paper	105 Under Stray Square	
	23	Yellow Mastic, Paper Light weight concrete, white Mastic, Paper	205 under Carpet Room	
	24.	CeilingTexture	216 Hall	
	25	Cuiling Texture	321 Hall	•
	26.	Ceiling Texture	111 kitchen	
	27.	Wall Texture	326 Closet	
	28.	Wall Texture	Community RM CLOSET	
e	29,		Community Room Kitchen	
	30.	Guall Texture	128 Grall Under Sink	

S:\Masters\Asbestos\Lab Chain-of-Custody.doc PBS ENVIRONMENTAL, 2517 EASTLAKE AVIPS, SLATTLE, WASHINGTON 981092 (206)-233-9639, FAX: (206)-727-0140

51

December 21, 2015

Janet Murphy PBS Environmental (Seattle) 2517 Eastlake Ave E, Suite 100 Seattle, WA 98102



Laboratory | Management | Training

### RE: Bulk Asbestos Fiber Analysis; NVL Batch # 1523133.00

Client Project: 40573.109 Location: KCHA Burien Park Apartments

Dear Ms. Murphy,

Enclosed please find test results for the 28 sample(s) submitted to our laboratory for analysis on 12/18/2015.

Examination of these samples was conducted for the presence of identifiable asbestos fibers using polarized light microscopy (PLM) with dispersion staining in accordance with both **EPA 600/M4-82-020**, Interim Method for the Determination of Asbestos in Bulk Insulation Samples and **EPA 600/R-93/116** Method for the Determination of Asbestos in Bulk Building Materials.

For samples containing more than one separable layer of materials, the report will include findings for each layer (labeled Layer 1 and Layer 2, etc. for each individual layer). The asbestos concentration in the sample is determined by calibrated visual estimation.

For those samples with asbestos concentrations between 1 and 10 percent based on visual estimation, the EPA recommends a procedure known as point counting (NESHAPS, 40 CFR Part 61). Point counting is a statistically more accurate means of quantification for samples with low concentrations of asbestos.

The detection limit for the calibrated visual estimation is <1%, 400 point counts is 0.25% and 1000 point counts is 0.1%

Samples are archived for two weeks following analysis. Samples that are not retrieved by the client are discarded after two weeks.

Thank you for using our laboratory services. Please do not hesitate to call if there is anything further we can assist you with.

Sincerely,

Nick Ly, Technical Director

1.888.NVL.LABS Enc.: Sample Results 1.888.(685.5227) www.nvllabs.com



Lab Code: 102063-0

page 1 of 21

NVL Laboratories, Inc. 4708 Aurora Ave N, Seattle, WA 98103 p 206.547.0100 | f 206.634.1936

By Polarized Light Microscopy



Batch #: 1523133.00

Client Project #: 40573.109

Date Received: 12/18/2015 Samples Received: 28 Samples Analyzed: 28

Method: EPA/600/R-93/116

& EPA/600/M4-82-020

Client: PBS Environmental (Seattle) Address: 2517 Eastlake Ave E, Suite 100 Seattle, WA 98102

### Attention: Ms. Janet Murphy

Project Location: KCHA Burien Park Apartments

Lab ID: 15138	<b>Client Sample #: 40573.109-31</b> A Burien Park Apartments		
Layer 1 of 2	<b>Description:</b> Beige textured powdery material w	<i>i</i> ith paint	
	Non-Fibrous Materials:	Other Fibrous Materials:%	Asbestos Type: %
	Calcareous particles, Paint	Cellulose 2%	None Detected ND
Layer 2 of 2	Description: Beige chalky material with paper		
-	Non-Fibrous Materials:	Other Fibrous Materials:%	Asbestos Type: %
	Gypsum/Binder, Binder/Filler	Cellulose 34%	None Detected ND
Lab ID: 15138	•		
	A Burien Park Apartments		
Layer 1 of 1	Description: White textured powdery material w		
	Non-Fibrous Materials:	Other Fibrous Materials:%	Asbestos Type: %
	Calcareous particles, Paint, Binder/Filler	Cellulose 35%	None Detected ND
Lab ID: 15138 Location: KCHA	306Client Sample #: 40573.109-33A Burien Park Apartments		
Layer 1 of 5	Description: Gray vinyl		
	Non-Fibrous Materials:	Other Fibrous Materials:%	Asbestos Type: %
	Vinyl/Binder	None Detected ND	None Detected ND
Layer 2 of 5	Description: Yellow mastic		
	Non-Fibrous Materials:	Other Fibrous Materials:%	Asbestos Type: %
	Mastic/Binder	Cellulose 1%	None Detected ND
Layer 3 of 5	Description: Gray soft material		
2	Non-Fibrous Materials:	Other Fibrous Materials:%	Asbestos Type: %
	Binder/Filler	Cellulose 2%	None Detected ND

Sampled by: Client		Intern
Analyzed by: Fiona Chui	Date: 12/21/2015	
Reviewed by: Nick Ly	Date: 12/21/2015	Nick Ly, Technical Director

By Polarized Light Microscopy

Client: Address	Batch #: 1523133.00 Client Project #: 40573.109 Date Received: 12/18/2015 Samples Received: 28		
	: <b>Ms. Janet Murphy</b> : KCHA Burien Park Apartments		Samples Analyzed: 28 Method: EPA/600/R-93/116 & EPA/600/M4-82-020
Layer 4 of 5	Description: Beige pebble patterned vinyl		
	Non-Fibrous Materials:	Other Fibrous Materials:%	Asbestos Type: %
	Vinyl/Binder	None Detected ND	None Detected ND
Layer 5 of 5	Description: Gray fibrous backing with mastic		
	Non-Fibrous Materials:	Other Fibrous Materials:%	Asbestos Type: %
	Binder/Filler, Mastic/Binder	Cellulose 32%	None Detected ND
		Glass fibers 21%	
Lab ID: 15138 Location: KCH/ Layer 1 of 2	307Client Sample #: 40573.109-34A Burien Park ApartmentsDescription: Black/white woven fibrous material		
	Non-Fibrous Materials:	Other Fibrous Materials:%	Asbestos Type: %
	Binder/Filler	Synthetic fibers 73%	None Detected ND
Layer 2 of 2	Description: Yellow mastic with paint and wood		
	Non-Fibrous Materials:	Other Fibrous Materials:%	Asbestos Type: %
	Mastic/Binder, Paint, Wood	Cellulose 2%	None Detected ND
		Wood fibers 4%	
	A Burien Park Apartments		
Layer 1 of 4	Description: Tan sheet vinyl		• • • •
	Non-Fibrous Materials:	Other Fibrous Materials:%	Asbestos Type: %
	Vinyl/Binder, Synthetic foam	None Detected ND	None Detected ND
Layer 2 of 4	<b>Description:</b> Gray fibrous backing with mastic		
	Non-Fibrous Materials:	Other Fibrous Materials:%	Asbestos Type: %
	Binder/Filler, Mastic/Binder	Cellulose 32%	None Detected ND

Sampled by: Client		Anter
Analyzed by: Fiona Chui	Date: 12/21/2015	
Reviewed by: Nick Ly	Date: 12/21/2015	Nick Ly, Technical Director

By Polarized Light Microscopy

### \_\_\_\_\_ L A B S Batch #: 1523133.00

Client: PBS Environmental (Seattle) Address: 2517 Eastlake Ave E, Suite 100 Seattle, WA 98102

### Attention: Ms. Janet Murphy

Project Location: KCHA Burien Park Apartments

Client Project #: 40573.109 Date Received: 12/18/2015 Samples Received: 28 Samples Analyzed: 28 Method: EPA/600/R-93/116 & EPA/600/M4-82-020

		Glass fibers 20%	
Layer 3 of 4	Description: Brown/beige sheet vinyl		
	Non-Fibrous Materials:	Other Fibrous Materials:%	Asbestos Type: %
	Vinyl/Binder, Synthetic foam	None Detected ND	None Detected ND
Layer 4 of 4	Description: Gray fibrous backing mastic		
	Non-Fibrous Materials:	Other Fibrous Materials:%	Asbestos Type: %
	Binder/Filler, Mastic/Binder	Cellulose 35%	Chrysotile 43%
Lab ID: 15138	309 Client Sample #: 40573.109-36		
Location: KCH	A Burien Park Apartments		
Layer 1 of 2	Description: Gray brittle material with paint		
	Non-Fibrous Materials:	Other Fibrous Materials:%	Asbestos Type: %
	Binder/Filler, Paint	Cellulose 5%	None Detected ND
Layer 2 of 2	Description: Brown soft material		
	Non-Fibrous Materials:	Other Fibrous Materials:%	Asbestos Type: %
	Binder/Filler	Cellulose 3%	None Detected ND
Lab ID: 15138	•		
Location: KCH	A Burien Park Apartments		
Layer 1 of 6	Description: Gray sheet vinyl		
Layer 1 of 6	<b>Description:</b> Gray sheet vinyl Non-Fibrous Materials:	Other Fibrous Materials:%	Asbestos Type: %
Layer 1 of 6		Other Fibrous Materials:% None Detected ND	Asbestos Type: % None Detected ND
Layer 1 of 6 Layer 2 of 6	Non-Fibrous Materials:		21
	Non-Fibrous Materials: Vinyl/Binder, Synthetic foam		21

Sampled by: Client		Inter
Analyzed by: Fiona Chui	Date: 12/21/2015	
Reviewed by: Nick Ly	Date: 12/21/2015	Nick Ly, Technical Director

p 206.547.0100 | f 206.634.1936 | www.nvllabs.com

# **Bulk Asbestos Fibers Analysis**

By Polarized Light Microscopy



### Batch #: 1523133.00

Client: PBS Environmental (Seattle) Address: 2517 Eastlake Ave E, Suite 100 Seattle, WA 98102

### Attention: Ms. Janet Murphy

Project Location: KCHA Burien Park Apartments

Client Project #: 40573.109 Date Received: 12/18/2015 Samples Received: 28 Samples Analyzed: 28 Method: EPA/600/R-93/116 & EPA/600/M4-82-020

Layer 3 of 6	Description: Gray tile		
	Non-Fibrous Materials:	Other Fibrous Materials:%	Asbestos Type: %
	Vinyl/Binder, Mineral grains	Cellulose 2%	None Detected ND
Layer 4 of 6	Description: White/yellow mastic		
-	Non-Fibrous Materials:	Other Fibrous Materials:%	Asbestos Type: %
	Mastic/Binder	Cellulose 2%	None Detected ND
Layer 5 of 6	Description: Gray brittle material		
	Non-Fibrous Materials:	Other Fibrous Materials:%	Asbestos Type: %
	Binder/Filler	Cellulose 3%	None Detected ND
Layer 6 of 6	Description: Gray sandy brittle material		
	Non-Fibrous Materials:	Other Fibrous Materials:%	Asbestos Type: %
	Binder/Filler, Sand	Cellulose 2%	None Detected ND
Lab ID: 15138		Cellulose 2%	None Detected ND
Lab ID: 15138 Location: KCH		Cellulose 2%	None Detected ND
	Client Sample #: 40573.109-38	Cellulose 2%	None Detected ND
Location: KCH	Client Sample #: 40573.109-38A Burien Park Apartments	Cellulose 2% Other Fibrous Materials:%	None Detected ND Asbestos Type: %
Location: KCH	A Burien Park Apartments Description: Tan sheet vinyl		
Location: KCH	A Burien Park Apartments Description: Tan sheet vinyl Non-Fibrous Materials:	Other Fibrous Materials:%	Asbestos Type: %
Location: KCH Layer 1 of 4	A Burien Park Apartments Description: Tan sheet vinyl Non-Fibrous Materials: Vinyl/Binder, Synthetic foam	Other Fibrous Materials:%	Asbestos Type: %
Location: KCH Layer 1 of 4	Client Sample #: 40573.109-38         A Burien Park Apartments         Description: Tan sheet vinyl         Non-Fibrous Materials:         Vinyl/Binder, Synthetic foam         Description: Gray fibrous backing with mastic	Other Fibrous Materials:% None Detected ND	Asbestos Type: % None Detected ND
Location: KCH Layer 1 of 4	Client Sample #: 40573.109-38A Burien Park ApartmentsDescription: Tan sheet vinyl Non-Fibrous Materials: Vinyl/Binder, Synthetic foamDescription: Gray fibrous backing with mastic Non-Fibrous Materials:	Other Fibrous Materials:% None Detected ND Other Fibrous Materials:%	Asbestos Type: % None Detected ND Asbestos Type: %
Location: KCH Layer 1 of 4	Client Sample #: 40573.109-38A Burien Park ApartmentsDescription: Tan sheet vinyl Non-Fibrous Materials: Vinyl/Binder, Synthetic foamDescription: Gray fibrous backing with mastic Non-Fibrous Materials:	Other Fibrous Materials:% None Detected ND Other Fibrous Materials:% Cellulose 32%	Asbestos Type: % None Detected ND Asbestos Type: %
Location: KCH Layer 1 of 4 Layer 2 of 4	Client Sample #: 40573.109-38         A Burien Park Apartments         Description: Tan sheet vinyl         Non-Fibrous Materials:         Vinyl/Binder, Synthetic foam         Description: Gray fibrous backing with mastic         Non-Fibrous Materials:         Binder/Filler, Mastic/Binder	Other Fibrous Materials:% None Detected ND Other Fibrous Materials:% Cellulose 32%	Asbestos Type: % None Detected ND Asbestos Type: %

Sampled by: Client		Intern
Analyzed by: Fiona Chui	Date: 12/21/2015	
Reviewed by: Nick Ly	Date: 12/21/2015	Nick Ly, Technical Director

NVL Laboratories, Inc. 4708 Aurora Ave N, Seattle, WA 98103

p 206.547.0100 | f 206.634.1936 | www.nvllabs.com

# **Bulk Asbestos Fibers Analysis**

By Polarized Light Microscopy



Client: PBS Environmental (Seattle) Address: 2517 Eastlake Ave E, Suite 100 Seattle, WA 98102

### Attention: Ms. Janet Murphy

Project Location: KCHA Burien Park Apartments

Client Project #: 40573.109 Date Received: 12/18/2015 Samples Received: 28 Samples Analyzed: 28 Method: EPA/600/R-93/116 & EPA/600/M4-82-020

Batch #: 1523133.00

	Niew Etherson Materiales		
	Non-Fibrous Materials:	Other Fibrous Materials:%	Asbestos Type: %
	Binder/Filler, Mastic/Binder	Cellulose 34%	Chrysotile 42%
Lab ID: 15138	Client Sample #: 40573.109-39		
Location: KCHA	Burien Park Apartments		
Layer 1 of 4	Description: Gray vinyl		
	Non-Fibrous Materials:	Other Fibrous Materials:%	Asbestos Type: %
	Vinyl/Binder	None Detected ND	None Detected NE
Layer 2 of 4	Description: Yellow mastic		
	Non-Fibrous Materials:	Other Fibrous Materials:%	Asbestos Type: %
	Mastic/Binder	Cellulose 2%	None Detected NE
Layer 3 of 4	Description: Brown pebble patterned vinyl		
	Non-Fibrous Materials:	Other Fibrous Materials:%	Asbestos Type: %
	Vinyl/Binder	None Detected ND	None Detected ND
Layer 4 of 4	Description: Gray fibrous backing with mastic		
	Non-Fibrous Materials:	Other Fibrous Materials:%	Asbestos Type: %
	Binder/Filler, Mastic/Binder	Cellulose 34%	None Detected ND
		Glass fibers 21%	
Lab ID: 15138: Location: KCHA	313Client Sample #: 40573.109-40A Burien Park Apartments		
Layer 1 of 4	Description: Gray sheet vinyl		
	Non-Fibrous Materials:	Other Fibrous Materials:%	Asbestos Type: %
	Vinyl/Binder, Synthetic foam	None Detected ND	None Detected NE

Sampled by: Client		Anter
Analyzed by: Fiona Chui	Date: 12/21/2015	
Reviewed by: Nick Ly	Date: 12/21/2015	Nick Ly, Technical Director

# Bulk Asbestos Fibers Analysis By Polarized Light Microscopy



	:: PBS Environmental (Seattle) : 2517 Eastlake Ave E, Suite 100 Seattle, WA 98102				Batch #: 1523133.00 Client Project #: 40573.109 Date Received: 12/18/2015
Attention	: Ms. Janet Murphy				Samples Received: 28 Samples Analyzed: 28
	KCHA Burien Park Apartments				Method: EPA/600/R-93/116 & EPA/600/M4-82-020
Layer 2 of 4	Description: Gray fibrous backi	ng with mastic			
	Non-Fibrous	Materials:	Other Fibrous Ma	terials:%	Asbestos Type: %
	Binder/Filler, Ma	stic/Binder	Cellulo	se 32%	None Detected ND
			Glass fibe	rs 19%	
Layer 3 of 4	Description: Beige sheet vinyl				
-	Non-Fibrous	Materials:	Other Fibrous Ma	terials:%	Asbestos Type: %
	Vinyl/Binder, Synt	hetic foam	None Detect	ed ND	None Detected ND
Layer 4 of 4	Description: Gray fibrous backi				
	Non-Fibrous	•	Other Fibrous Ma	terials:%	Asbestos Type: %
	Binder/Filler, Ma			se 32%	None Detected ND
			Glass fibe		
Lab ID: 15138 Location: KCH, Layer 1 of 2	314 Client Sample #: 4 A Burien Park Apartments Description: White tile				
	Non-Fibrous	Materials:	Other Fibrous Ma	terials:%	Asbestos Type: %
	Vinyl/Binder, Min	eral grains	Cellulo	se 2%	None Detected ND
Layer 2 of 2	Description: Brown soft materia	al			
	Non-Fibrous	Materials:	Other Fibrous Ma	terials:%	Asbestos Type: %
	Bi	inder/Filler	Cellulo	se 2%	None Detected ND
	A Burien Park Apartments				
Layer 1 of 5	Description: Gray/tan sheet vin	-			<b>A</b> = <b>b</b> = = <b>t</b> = = <b>T</b> = = = = 0/
	Non-Fibrous		Other Fibrous Ma		Asbestos Type: %
	Vinyl/Binder, Synt	hetic foam	None Detect	ed ND	None Detected ND
Sampled b	<b>y:</b> Client			Ç	and and
Analyzed b	<b>y:</b> Fiona Chui	Date: 1	2/21/2015	-	
Reviewed b	<b>y:</b> Nick Ly	Date: 1	2/21/2015	Nick Ly	, Technical Director

600/R-93/116 and 600/M4-82-020 Methods with the following measurement uncertainties for the reported % Asbestos (1%=0-3%, 5%=1-9%, 10%=5-15%, 20%=10-30%, 50%=40-60%). This report relates only to the items tested. If sample was not collected by NVL personnel, then the accuracy of the results is limited by the methodology and acuity of the sample collector. This report shall not be reproduced except in full, without written approval of NVL Laboratories, Inc. It shall not be used to claim product endorsement by NVLAP or any other agency of the US Government

By Polarized Light Microscopy

Batch #: 1523133.00

Client: PBS Environmental (Seattle) Address: 2517 Eastlake Ave E, Suite 100 Seattle, WA 98102

### Attention: Ms. Janet Murphy

Project Location: KCHA Burien Park Apartments

Client Project #: 40573.109 Date Received: 12/18/2015 Samples Received: 28 Samples Analyzed: 28 Method: EPA/600/R-93/116 & EPA/600/M4-82-020

Layer 2 of 5	Description: Gray fibrous backing with mastic		
	Non-Fibrous Materials:	Other Fibrous Materials:%	Asbestos Type: %
	Binder/Filler, Mastic/Binder	Cellulose 32%	None Detected ND
		Glass fibers 20%	
Layer 3 of 5	Description: Gray brittle material		
	Non-Fibrous Materials:	Other Fibrous Materials:%	Asbestos Type: %
	Binder/Filler	Cellulose 4%	None Detected ND
Layer 4 of 5	Description: Brown pebble patterned sheet vinyl		
	Non-Fibrous Materials:	Other Fibrous Materials:%	Asbestos Type: %
	Vinyl/Binder, Synthetic foam	None Detected ND	None Detected ND
Layer 5 of 5	Description: Beige fibrous backing with mastic		
	Non-Fibrous Materials:	Other Fibrous Materials:%	Asbestos Type: %
	Binder/Filler, Mastic/Binder	Cellulose 33%	None Detected ND
		Glass fibers 21%	
Lab ID: 15138	Client Sample #: 40573.109-43		
Location: KCH	A Burien Park Apartments		
Layer 1 of 2	Description: Tan sheet vinyl		
	Non-Fibrous Materials:	Other Fibrous Materials:%	Asbestos Type: %
	Vinyl/Binder, Synthetic foam	None Detected ND	None Detected ND
Layer 2 of 2	Description: Gray fibrous backing with mastic		
	Non-Fibrous Materials:	Other Fibrous Materials:%	Asbestos Type: %
	Binder/Filler, Mastic/Binder	Cellulose 32%	Chrysotile 44%

### Lab ID: 15138317 Client Sample #: 40573.109-44

Location: KCHA Burien Park Apartments

Sampled by: Client		An free	
Analyzed by: Fiona Chui	Date: 12/21/2015		
Reviewed by: Nick Ly	Date: 12/21/2015	Nick Ly, Technical Director	

By Polarized Light Microscopy



Client: PBS Environmental (Seattle) Address: 2517 Eastlake Ave E, Suite 100 Seattle, WA 98102

### Attention: Ms. Janet Murphy

Project Location: KCHA Burien Park Apartments

Client Project #: 40573.109 Date Received: 12/18/2015 Samples Received: 28 Samples Analyzed: 28 Method: EPA/600/R-93/116 & EPA/600/M4-82-020

Batch #: 1523133.00

Layer 1 of 2	Description: Beige sheet vinyl		
	Non-Fibrous Materials:	Other Fibrous Materials:%	Asbestos Type: %
	Vinyl/Binder, Synthetic foam	None Detected ND	None Detected ND
Layer 2 of 2	Description: Gray fibrous backing with mastic		
	Non-Fibrous Materials:	Other Fibrous Materials:%	Asbestos Type: %
	Binder/Filler, Mastic/Binder	Cellulose 34%	None Detected ND
		Glass fibers 20%	
_ab ID: 15138	•		
Location: KCH	A Burien Park Apartments		
Layer 1 of 4	Description: Beige tile		
	Non-Fibrous Materials:	Other Fibrous Materials:%	Asbestos Type: %
	Vinyl/Binder, Mineral grains	Cellulose 3%	None Detected ND
Layer 2 of 4	Description: Yellow mastic		
	Non-Fibrous Materials:	Other Fibrous Materials:%	Asbestos Type: %
	Mastic/Binder	Cellulose 1%	None Detected ND
Layer 3 of 4	Description: Beige sheet vinyl		
	Non-Fibrous Materials:	Other Fibrous Materials:%	Asbestos Type: %
	Vinyl/Binder, Synthetic foam	None Detected ND	None Detected ND
Layer 4 of 4	Description: Gray fibrous backing with mastic		
	Non-Fibrous Materials:	Other Fibrous Materials:%	Asbestos Type: %

### Lab ID: 15138319 Client Sample #: 40573.109-46

Location: KCHA Burien Park Apartments

Sampled by: Client		Data	
Analyzed by: Fiona Chui	Date: 12/21/2015		
Reviewed by: Nick Ly	Date: 12/21/2015	Nick Ly, Technical Director	

By Polarized Light Microscopy



Client: PBS Environmental (Seattle) Address: 2517 Eastlake Ave E, Suite 100 Seattle, WA 98102

### Attention: Ms. Janet Murphy

Project Location: KCHA Burien Park Apartments

Client Project #: 40573.109 Date Received: 12/18/2015 Samples Received: 28 Samples Analyzed: 28 Method: EPA/600/R-93/116 & EPA/600/M4-82-020

Batch #: 1523133.00

Layer 1 of 4	Description: Tan sheet vinyl		
	Non-Fibrous Materials:	Other Fibrous Materials:%	Asbestos Type: %
	Vinyl/Binder, Synthetic foam	None Detected ND	None Detected ND
Layer 2 of 4	Description: Gray fibrous backing with mastic		
	Non-Fibrous Materials:	Other Fibrous Materials:%	Asbestos Type: %
	Binder/Filler, Mastic/Binder	Cellulose 31%	None Detected ND
		Glass fibers 20%	
Layer 3 of 4	Description: Tan sheet vinyl		
	Non-Fibrous Materials:	Other Fibrous Materials:%	Asbestos Type: %
	Vinyl/Binder, Synthetic foam	None Detected ND	None Detected ND
Layer 4 of 4	Description: Gray fibrous backing with mastic		
	Non-Fibrous Materials:	Other Fibrous Materials:%	Asbestos Type: %
	Binder/Filler, Mastic/Binder	Cellulose 33%	Chrysotile 43%
Lab ID: 15138		Cellulose 33%	Chrysotile 43%
		Cellulose 33%	Chrysotile 43%
	Client Sample #: 40573.109-47	Cellulose 33%	Chrysotile 43%
Location: KCH	A Burien Park Apartments	Cellulose 33% Other Fibrous Materials:%	Chrysotile 43% Asbestos Type: %
Location: KCH	A Burien Park Apartments Description: Tan/beige tile		Asbestos Type: %
Location: KCH	A Burien Park Apartments Description: Tan/beige tile Non-Fibrous Materials:	Other Fibrous Materials:%	Asbestos Type: %
Location: KCH Layer 1 of 4	A Burien Park Apartments Description: Tan/beige tile Non-Fibrous Materials: Vinyl/Binder, Mineral grains	Other Fibrous Materials:%	Asbestos Type: %
Location: KCH Layer 1 of 4	A Burien Park Apartments Description: Tan/beige tile Non-Fibrous Materials: Vinyl/Binder, Mineral grains Description: Yellow mastic	Other Fibrous Materials:% Cellulose 2%	Asbestos Type: % None Detected ND Asbestos Type: %
Location: KCH Layer 1 of 4	A Burien Park Apartments Description: Tan/beige tile Non-Fibrous Materials: Vinyl/Binder, Mineral grains Description: Yellow mastic Non-Fibrous Materials:	Other Fibrous Materials:% Cellulose 2% Other Fibrous Materials:%	Asbestos Type: % None Detected ND Asbestos Type: %
Location: KCH Layer 1 of 4 Layer 2 of 4	320       Client Sample #: 40573.109-47         A Burien Park Apartments       Description: Tan/beige tile         Non-Fibrous Materials:       Vinyl/Binder, Mineral grains         Description: Yellow mastic       Non-Fibrous Materials:         Mastic/Binder       Mastic/Binder	Other Fibrous Materials:% Cellulose 2% Other Fibrous Materials:%	None Detected ND

Sampled by: Client		Anter	
Analyzed by: Fiona Chui	Date: 12/21/2015		
Reviewed by: Nick Ly	Date: 12/21/2015	Nick Ly, Technical Director	

NVL Laboratories, Inc. 4708 Aurora Ave N, Seattle, WA 98103

p 206.547.0100 | f 206.634.1936 | www.nvllabs.com

## **Bulk Asbestos Fibers Analysis**

By Polarized Light Microscopy



Client: PBS Environmental (Seattle) Address: 2517 Eastlake Ave E, Suite 100 Seattle, WA 98102

### Attention: Ms. Janet Murphy

Project Location: KCHA Burien Park Apartments

Batch #: 1523133.00 Client Project #: 40573.109 Date Received: 12/18/2015 Samples Received: 28 Samples Analyzed: 28 Method: EPA/600/R-93/116 & EPA/600/M4-82-020

Layer 4 of 4	Description: Gray fibrous backing with mastic		
	Non-Fibrous Materials:	Other Fibrous Materials:%	Asbestos Type: %
	Binder/Filler, Mastic/Binder	Cellulose 32%	Chrysotile 45%
Lab ID: 15138	321 Client Sample #: 40573.109-48		
Location: KCHA	A Burien Park Apartments		
Layer 1 of 5	Description: Tan sheet vinyl		
	Non-Fibrous Materials:	Other Fibrous Materials:%	Asbestos Type: %
	Vinyl/Binder, Synthetic foam	None Detected ND	None Detected ND
Layer 2 of 5	Description: Gray fibrous backing with mastic		
	Non-Fibrous Materials:	Other Fibrous Materials:%	Asbestos Type: %
	Binder/Filler, Mastic/Binder	Cellulose 34%	None Detected ND
		Glass fibers 22%	
Layer 3 of 5	Description: Brown sheet vinyl		
	Non-Fibrous Materials:	Other Fibrous Materials:%	Asbestos Type: %
	Vinyl/Binder, Synthetic foam	None Detected ND	None Detected ND
Layer 4 of 5	Description: Gray fibrous backing with mastic		
	Non-Fibrous Materials:	Other Fibrous Materials:%	Asbestos Type: %
	Binder/Filler, Mastic/Binder	Cellulose 33%	Chrysotile 44%
Layer 5 of 5	Description: Beige powdery material with paint		
	Non-Fibrous Materials:	Other Fibrous Materials:%	Asbestos Type: %
	Calcareous particles, Paint	Cellulose 2%	None Detected ND

### Lab ID: 15138322 Client Sample #: 40573.109-49

Location: KCHA Burien Park Apartments

Sampled by: Client		An free
Analyzed by: Fiona Chui	Date: 12/21/2015	La composition of the second s
Reviewed by: Nick Ly	Date: 12/21/2015	Nick Ly, Technical Director

NVL Laboratories, Inc. 4708 Aurora Ave N, Seattle, WA 98103 p 206.547.0100 | f 206.634.1936 | www.nvllabs.com

Client: PBS Environmental (Seattle)

Bulk Asbestos Fibers Analysis

By Polarized Light Microscopy

Batch #: 1523133.00

Client Project #: 40573.109 Address: 2517 Eastlake Ave E, Suite 100 Seattle, WA 98102 Date Received: 12/18/2015 Samples Received: 28 Samples Analyzed: 28 Attention: Ms. Janet Murphy Method: EPA/600/R-93/116 Project Location: KCHA Burien Park Apartments & EPA/600/M4-82-020 Description: Tan sheet vinyl Layer 1 of 2 Asbestos Type: % Non-Fibrous Materials: Other Fibrous Materials:% **None Detected ND** Vinyl/Binder, Synthetic foam None Detected ND Laver 2 of 2 Description: Gray fibrous backing Asbestos Type: % Non-Fibrous Materials: Other Fibrous Materials:% **None Detected ND Binder/Filler** Cellulose 34% Glass fibers 19% Lab ID: 15138323 Client Sample #: 40573.109-50 Location: KCHA Burien Park Apartments Layer 1 of 4 Description: Beige tile Asbestos Type: % Non-Fibrous Materials: Other Fibrous Materials:% None Detected ND Vinyl/Binder, Mineral grains Cellulose 2% **Description:** Yellow mastic Layer 2 of 4 Asbestos Type: % Other Fibrous Materials:% Non-Fibrous Materials: None Detected ND Mastic/Binder Cellulose 1% Description: Brown sheet vinyl Laver 3 of 4 Asbestos Type: % Other Fibrous Materials:% Non-Fibrous Materials: **None Detected ND** Vinyl/Binder, Synthetic foam None Detected ND Description: Gray fibrous backing with mastic Layer 4 of 4 Asbestos Type: % Non-Fibrous Materials: Other Fibrous Materials:% **Chrysotile 42%** Binder/Filler. Mastic/Binder Cellulose 31%

#### Lab ID: 15138324

Location: KCHA Burien Park Apartments

Sampled by: Client		Datas	
Analyzed by: Fiona Chui	Date: 12/21/2015		
Reviewed by: Nick Ly	Date: 12/21/2015	Nick Ly, Technical Director	,

Client Sample #: 40573.109-51

**NVL Laboratories, Inc.** 4708 Aurora Ave N, Seattle, WA 98103 p 206.547.0100 | f 206.634.1936 | www.nvllabs.com

Bulk Asbestos Fibers Analysis

By Polarized Light Microscopy



Batch #: 1523133.00 Client Project #: 40573.109 Date Received: 12/18/2015 Samples Received: 28 Samples Analyzed: 28 Method: EPA/600/R-93/116 & EPA/600/M4-82-020

Client: PBS Environmental (Seattle)
Address: 2517 Eastlake Ave E, Suite 100
Seattle, WA 98102

### Attention: Ms. Janet Murphy

Project Location: KCHA Burien Park Apartments

Layer 1 of 2	Description: Tan sheet vinyl	Others Filmenia Martinitate Of	Achaotaa Turaa 9/
	Non-Fibrous Materials:	Other Fibrous Materials:%	Asbestos Type: %
	Vinyl/Binder, Synthetic foam	None Detected ND	None Detected NI
Layer 2 of 2	<b>Description:</b> Gray fibrous backing with mastic		<b>A</b> - <b>b t T</b> 0/
	Non-Fibrous Materials:	Other Fibrous Materials:%	Asbestos Type: %
	Binder/Filler, Mastic/Binder	Cellulose 32%	Chrysotile 45%
ab ID: 15138	•		
	A Burien Park Apartments		
ayer 1 of 4	Description: Tan tile		
	Non-Fibrous Materials:	Other Fibrous Materials:%	Asbestos Type: %
	Vinyl/Binder, Mineral grains	Cellulose 2%	None Detected ND
ayer 2 of 4	Description: Gray brittle material with paint		
	Non-Fibrous Materials:	Other Fibrous Materials:%	Asbestos Type: %
	Binder/Filler, Paint	Cellulose 4%	None Detected NE
ayer 3 of 4.	Description: Brown sheet vinyl		
	Non-Fibrous Materials:	Other Fibrous Materials:%	Asbestos Type: %
	Vinyl/Binder, Synthetic foam	None Detected ND	None Detected ND
ayer 4 of 4	Description: Gray fibrous backing with mastic		
	Non-Fibrous Materials:	Other Fibrous Materials:%	Asbestos Type: %
	Binder/Filler, Mastic/Binder	Cellulose 33%	Chrysotile 45%
ab ID: 15138	326 Client Sample #: 40573.109-53		
ocation: KCH	A Burien Park Apartments		
ayer 1 of 2	Description: Gray vinyl		
	Non-Fibrous Materials:	Other Fibrous Materials:%	Asbestos Type: %
	Vinyl/Binder	None Detected ND	None Detected ND
Sampled by	y: Client	Å	free
Analyzed by	y: Fiona Chui Date: 12	2/21/2015	
Reviewed by	y: Nick Ly Date: 12	2/21/2015 Nick Ly, Te	echnical Director

600/R-93/116 and 600/M4-82-020 Methods with the following measurement uncertainties for the reported % Asbestos (1%=0-3%, 5%=1-9%, 10%=5-15%, 20%=10-30%, 50%=40-60%). This report relates only to the items tested. If sample was not collected by NVL personnel, then the accuracy of the results is limited by the methodology and acuity of the sample collector. This report shall not be reproduced except in full, without written approval of NVL Laboratories, Inc. It shall not be used to claim product endorsement by NVLAP or any other agency of the US Government

**NVL Laboratories, Inc**. 4708 Aurora Ave N, Seattle, WA 98103

p 206.547.0100 | f 206.634.1936 | www.nvllabs.com

# **Bulk Asbestos Fibers Analysis**

By Polarized Light Microscopy



Batch #: 1523133.00

Client: PBS Environmental (Seattle) Address: 2517 Eastlake Ave E, Suite 100 Seattle, WA 98102

### Attention: Ms. Janet Murphy

Project Location: KCHA Burien Park Apartments

Client Project #: 40573.109 Date Received: 12/18/2015 Samples Received: 28 Samples Analyzed: 28 Method: EPA/600/R-93/116 & EPA/600/M4-82-020

Layer 2 of 2	Description: Brown vinyl		
	Non-Fibrous Materials:	Other Fibrous Materials:%	Asbestos Type: %
	Vinyl/Binder	None Detected ND	None Detected ND
Lab ID: 15138	327 Client Sample #: 40573.109-54		
Location: KCHA	A Burien Park Apartments		
Layer 1 of 6	Description: Tan sheet vinyl		
	Non-Fibrous Materials:	Other Fibrous Materials:%	Asbestos Type: %
	Vinyl/Binder, Synthetic foam	None Detected ND	None Detected ND
Layer 2 of 6	Description: Gray fibrous backing with mastic		
	Non-Fibrous Materials:	Other Fibrous Materials:%	Asbestos Type: %
	Binder/Filler, Mastic/Binder	Cellulose 31%	None Detected ND
		Glass fibers 20%	
Layer 3 of 6	Description: Beige tile		
	Non-Fibrous Materials:	Other Fibrous Materials:%	Asbestos Type: %
	Vinyl/Binder, Mineral grains	Cellulose 2%	None Detected ND
Layer 4 of 6	Description: Yellow mastic		
	Non-Fibrous Materials:	Other Fibrous Materials:%	Asbestos Type: %
	Mastic/Binder	Cellulose 1%	None Detected ND
Layer 5 of 6	Description: Tan sheet vinyl		
	Non-Fibrous Materials:	Other Fibrous Materials:%	Asbestos Type: %
	Vinyl/Binder, Synthetic foam	None Detected ND	None Detected ND
Layer 6 of 6	Description: Gray fibrous backing with mastic		
	Non-Fibrous Materials:	Other Fibrous Materials:%	Asbestos Type: %
	Binder/Filler, Mastic/Binder	Cellulose 32%	Chrysotile 42%

Sampled by: Client		Intern
Analyzed by: Fiona Chui	Date: 12/21/2015	
Reviewed by: Nick Ly	Date: 12/21/2015	Nick Ly, Technical Director

By Polarized Light Microscopy



Batch #: 1523133.00

Client Project #: 40573.109

Date Received: 12/18/2015 Samples Received: 28 Samples Analyzed: 28

Method: EPA/600/R-93/116 & EPA/600/M4-82-020

Client: PBS Environmental (Seattle) Address: 2517 Eastlake Ave E, Suite 100 Seattle, WA 98102

### Attention: Ms. Janet Murphy

Project Location: KCHA Burien Park Apartments

Lab ID: 15138	•		
Location: KCHA	A Burien Park Apartments		
Layer 1 of 4	Description: Gray sheet vinyl		
	Non-Fibrous Materials:	Other Fibrous Materials:%	Asbestos Type: %
	Vinyl/Binder, Synthetic foam	None Detected ND	None Detected ND
Layer 2 of 4	Description: Gray fibrous backing with mastic		
	Non-Fibrous Materials:	Other Fibrous Materials:%	Asbestos Type: %
	Binder/Filler, Mastic/Binder	Cellulose 34%	None Detected ND
		Glass fibers 22%	
Layer 3 of 4	Description: Beige sheet vinyl		
	Non-Fibrous Materials:	Other Fibrous Materials:%	Asbestos Type: %
	Vinyl/Binder, Synthetic foam	None Detected ND	None Detected ND
Layer 4 of 4	Description: Gray fibrous backing with mastic		
	Non-Fibrous Materials:	Other Fibrous Materials:%	Asbestos Type: %
	Binder/Filler, Mastic/Binder	Cellulose 35%	Chrysotile 44%
Lab ID: 15138	Client Sample #: 40573.109-56		
Location: KCHA	A Burien Park Apartments		
Layer 1 of 2	Description: Beige sheet vinyl		
	Non-Fibrous Materials:	Other Fibrous Materials:%	Asbestos Type: %
	Vinyl/Binder, Synthetic foam	None Detected ND	None Detected ND
Layer 2 of 2	Description: Gray fibrous backing with mastic		
	Non-Fibrous Materials:	Other Fibrous Materials:%	Asbestos Type: %
	Binder/Filler, Mastic/Binder	Cellulose 34%	Chrysotile 45%
Lab ID: 15138	Client Sample #: 40573.109-57		

### Lab ID: 15138330

Location: KCHA Burien Park Apartments

Sampled by: Client		On trans
Analyzed by: Fiona Chui	Date: 12/21/2015	
Reviewed by: Nick Ly	Date: 12/21/2015	Nick Ly, Technical Director

NVL Laboratories, Inc. 4708 Aurora Ave N, Seattle, WA 98103 p 206.547.0100 | f 206.634.1936 | www.nvllabs.com

Bulk Asbestos Fibers Analysis

By Polarized Light Microscopy



Client: PBS Environmental (Seattle) Address: 2517 Eastlake Ave E, Suite 100 Seattle, WA 98102

### Attention: Ms. Janet Murphy

Project Location: KCHA Burien Park Apartments

Client Project #: 40573.109 Date Received: 12/18/2015 Samples Received: 28 Samples Analyzed: 28 Method: EPA/600/R-93/116 & EPA/600/M4-82-020

Batch #: 1523133.00

Layer 1 of 2	Description: Brown sheet vinyl		
	Non-Fibrous Materials:	Other Fibrous Materials:%	Asbestos Type: %
	Vinyl/Binder, Synthetic foam	None Detected ND	None Detected ND
Layer 2 of 2	Description: Gray fibrous backing with mastic		
	Non-Fibrous Materials:	Other Fibrous Materials:%	Asbestos Type: %
	Binder/Filler, Mastic/Binder	Cellulose 34%	Chrysotile 42%
Lab ID: 15138	Client Sample #: 40573.109-58		
Location: KCH	A Burien Park Apartments		
Layer 1 of 4	Description: Tan sheet vinyl		
	Non-Fibrous Materials:	Other Fibrous Materials:%	Asbestos Type: %
	Vinyl/Binder, Synthetic foam	None Detected ND	None Detected ND
Layer 2 of 4	Description: Gray fibrous backing with mastic		
	Non-Fibrous Materials:	Other Fibrous Materials:%	Asbestos Type: %
	Binder/Filler, Mastic/Binder	Cellulose 32%	None Detected ND
		Glass fibers 20%	
Layer 3 of 4	Description: Tan sheet vinyl		
	Non-Fibrous Materials:	Other Fibrous Materials:%	Asbestos Type: %
	Vinyl/Binder, Synthetic foam	None Detected ND	None Detected ND
Layer 4 of 4	Description: Gray fibrous backing with mastic		
	Non-Fibrous Materials:	Other Fibrous Materials:%	Asbestos Type: %
	Binder/Filler, Mastic/Binder	Cellulose 31%	Chrysotile 45%

Sampled by: Client		Anten	
Analyzed by: Fiona Chui	Date: 12/21/2015		
Reviewed by: Nick Ly	Date: 12/21/2015	Nick Ly, Technical Director	

### ASBESTOS LABORATORY SERVICES

**NVL Laboratories, Inc.** 4708 Aurora Ave N, Seattle, WA 98103

p 206.547.0100 | f 206.634.1936 | www.nvllabs.com

RE	PC	<b>DRT</b>	<b>D.1</b>	
		J		
	L	Α	В	S

Rush Samples \_\_\_\_\_

Company	PBS Environmental (Seattle)	NVL Batch Number 1523133.00	L /
Address	2517 Eastlake Ave E, Suite 100	TAT 1 Day	AH No
	Seattle, WA 98102	Rush TAT	
Project Manager	Ms. Janet Murphy	Due Date 12/21/2015 Time 1:3	BO PM
Phone	(206) 233-9639	Email janet.murphy@pbsenv.com	
Cell	(206) 409-9904	Fax (866) 727-0140	

Project Name/Number: 40573.109

Project Location: KCHA Burien Park Apartments

### Subcategory PLM Bulk

Item Code ASB-02

EPA 600/R-93-116 Asbestos by PLM <bulk>

### Total Number of Samples 28

	Lab ID	Sample ID	Description	A/R
1	15138304	40573.109-31		Α
2	15138305	40573.109-32		Α
3	15138306	40573.109-33		Α
4	15138307	40573.109-34		Α
5	15138308	40573.109-35		Α
6	15138309	40573.109-36		Α
7	15138310	40573.109-37		Α
8	15138311	40573.109-38		Α
9	15138312	40573.109-39		Α
10	15138313	40573.109-40		Α
11	15138314	40573.109-41		Α
12	15138315	40573.109-42		Α
13	15138316	40573.109-43		Α
14	15138317	40573.109-44		Α
15	15138318	40573.109-45		Α
16	15138319	40573.109-46		Α
17	15138320	40573.109-47		Α
18	15138321	40573.109-48		Α

	Print Name	Signature	Company	Date	Time
Sampled by	Client				
Relinquished by	Courier				
Office Use Only	Print Name	Signature	Company	Date	Time
Received by	Maxwell Raymond		NVL	12/18/15	1330
Analyzed by	Fiona Chui		NVL	12/21/15	1:09 PM
Results Called by					
Faxed Emailed					
Special Instructions:					

Date: 12/18/2015 Time: 1:47 PM Entered By: Maxwell Raymond

### ASBESTOS LABORATORY SERVICES

4708 Aurora Ave N, Seattle, WA 98103

p 206.547.0100 | f 206.634.1936 | www.nvllabs.com



Rush Samples \_\_\_\_

Company	PBS Environmental (Seattle)	NVL Batch Number 1523133.00	
Address	2517 Eastlake Ave E, Suite 100	TAT 1 Day AH	No
	Seattle, WA 98102	Rush TAT	
Project Manager	Ms. Janet Murphy	Due Date 12/21/2015 Time 1:30 P	M
Phone	(206) 233-9639	Email janet.murphy@pbsenv.com	
Cell	(206) 409-9904	Fax (866) 727-0140	

Project Name/Number: 40573.109

Project Location: KCHA Burien Park Apartments

### Subcategory PLM Bulk

Item Code ASB-02

EPA 600/R-93-116 Asbestos by PLM <bulk>

### Total Number of Samples 28

#### Lab ID Sample ID Description A/R 19 15138322 40573.109-49 А 20 15138323 40573.109-50 А 21 15138324 40573.109-51 А 22 15138325 40573.109-52 А 23 15138326 40573.109-53 А 24 15138327 40573.109-54 А 25 15138328 40573.109-55 А 26 15138329 А 40573.109-56 27 15138330 40573.109-57 А 28 15138331 40573.109-58 А

	Print Name	Signature	Company	Date	Time
Sampled by	Client				
Relinquished by	Courier				
Office Use Only	Print Name	Signature	Company	Date	Time
Received by	Maxwell Raymond		NVL	12/18/15	1330
Analyzed by	Fiona Chui		NVL	12/21/15	1:09 PM
Results Called by					
Faxed Emailed					
Special Instructions:					

Date: 12/18/2015 Time: 1:47 PM Entered By: Maxwell Raymond



# **REPORT D.1 1523133**

Analy Reline	et: <u>KCHA Burien P</u> vsis requested: <u>PL</u> q'd by/Signature: <u>Jan</u> ved by/Signature: <u>Jan</u>	- m 1 n	partments runph Juffu	Date: Date/Time	40573.109 12/18/15- :: 12/18/15- :: 12-18-15 1330 Carrier
Fax re	esults to: Brian Stanford Ernest Edwards Mark Hiley Gregg Middaugh		Janet Murphy Harry Goren Mike Smith Prudy Stoudt-McRae Cトレジットロード		Willem Mager Tim Ogden Ferman Fletcher Other
TURN	AROUND TIME: 1 Hour 2 Hours 4 Hours	) D	24 Hours 48 Hours		5 Days Other

		BULK SAMPLE DATA	A FORM	
Lab #	Sample #	Material	Location	Lab
	31,	Wall Texture	327 Bedroom	
	32,	Wall Texture	324 Livin Room	
	33.	Gray Sheet Vinyl/Mastic Brownfebble fattern SY/yellow Mos Carpet, Mostic,	tic Kitchen.	
	34.	white Sheet Viny/	Loundry Room Lounge Basement Level	
	35.	Gray/Tan Square Sheet Vinyl Yellow Floral Pattern Sheetli	w/ B4	
	36	12" Gray Vinyl Floor Tile Brown Mastic	Office Under Carpet	
2	37	Gray/Tan Square Sheet Viny/ 12 V Gray Viny/ Floor Tile Concrete	Office Under Carpet	
			at royen	
	38.	Gray ITAN Square Sheet Vinyl OVERS PRAY Yellow Floral Sheet Viny / Scay Sheet Viny /	B6 Bathroom	
		Yellow Floral Sheet Viny /		10 10
	396	Gray Sheet VInyl, rown Pebble Pattern Sheet Viny, ray/Tan Square Sheet VInyl, Mustre	Community Center Womens RR	
	101	clow Floral Katler SV. Mastic	11 CLOSET FIBOR	
		12" Tan Spotled Vinyl FloorTil Brown Mastic ruy/TanSquaresheet Vinyl, Mastic	e 122 Kitchen	
.4	12, 8	rown Pebble Patlern Sh. Mastic	122 Bathroom	
	613	Tan Flord Puttern, Sheet Vinyl, Mustic	128 Bathroom	

S:\Masters\Asbestos\Lab Chain-of-Custody.doc PBS ENVIRONMENTAL, 2517 EASTLAKE AVE P. 95, SEATTLE, WASHINGTON 981092 (206)-233-9639, FAX: (206)-727-0140

5



26

51

# **REPORT D.1 1523133**

Proj	ject: KCHA Burien	Park	Apartments	Project #: 40573.109
Ana	lysis requested:	PLM	A	Date: 12/18/15-
Reli	nq'd by/Signature:	anet T	murphy.	Date/Time: 12/13/15
Reco	eived by/Signature: <u>5. 9</u>	verse //	Adin Shum	Date/Time: 12-18-15 1320 Gusie
Fax	results to:			4
	Brian Stanford	)ø	Janet Murphy	□ Willem Mager
	Ernest Edwards		Harry Goren	□ Tim Ogden
X	Mark Hiley		Mike Smith	□ Ferman Fletcher
	Gregg Middaugh		Prudy Stoudt-McRae	□ Other
			Christine R.	
TUR	<b>N AROUND TIME:</b>			
	1 Hour	凤.	24 Hours	5 Days
	2 Hours		48 Hours	$\Box$ Other
	4 Hours			

	Material white Square Sheet Vinyl, Yellow Floral Sheet Vinyl, Vinder not Sampled. 12" Tan Vinyl Floor Tire With pinkand bluespots, Yellow Mastic, Yellow Floral Pattern Sheet Vinyl, Yellow Mustic Gray/ Tan Square Sheet Vinyl,	Location 128 K.Ychen 111 K.Ychen	
45	Vinyl, Vellow Floral Sheet Vinyl Under not Sampled. 12" Tan Vinyl Froor Tire With pinkard bluespots, Yellow Mastic, Yellow Floral Pattern Sheet Vinyl, Yellow Mustic	III kitchen	
	12" Ton Vinyl Froor Tire With pinkand bluespots, yellow Mastic, yellow Floral Pattern Sheet Vinyl, yellow Mustic	III kitchen	
	Pinkard bluespots, Yellow Mastic, Yellow Floral Pattern Sheet Vinyl, Yellow Mustic		
	Floral Pattern Sheet Vinyl, yellow Mustic		
41	Vinyl, yellow Mostic		
41	bray/ Jan Square Sheet Vinul,		
	Mastic, Tan Floral Patter	108 closet	
47.	12" Tan Viny/ Floor Tile with spot Mastic	5	
	Vellan FIRCALSheet Via 1		
48	Mustic Mustic	215 Bathroom	2
	1-4016	S	
49	Gray / Tan Square Sheet VIny	217 Foyer	
· · · ·	12" Tan Vinyl Floor Tile With Spots Mastic	330 Kitchen	
	Yellow Floral Sheet Vinyl Mastic.		
	47. 48 49 50.	47. In astic Yellow Floral Sheet Viny/ Mastic Yellow Floral Sheet Viny/ Mastic US Mustic 12" Tan Viny/ Floor Tile (with Spots 50. Mastic Yellow Floral Sheet Viny/ Yellow Floral Sheet Viny/	48 Mastic 48 Mastic 12" Tan Vinyl Floor Tile 215 Bathroom 12" Tan Vinyl Floor Tile Gith Spots Mastic 49 Gray & Tan Square Sheet 217 Foyer 50. Mastic Yellow Floor Tile With Spots 330 Kitchen Yellow Floor Sheet Vinyl

S:\Masters\Asbestos\Lab Chain-of-Custody.doc PBS ENVIRONMENTAL, 2517 EASTLAKE AVIDE, SEATTLE, WASHINGTON 981092 (206)-233-9639, FAX: (206)-727-0140



# **REPORT D.1 1523133**

Proj	ject: KCHA Buri	en Paria	Apartments	Project #	1: 40573.109
Ana	lysis requested:	PLM		Date:	12/18/15-
Reli	nq'd by/Signature:(	Janet 7	nunh.	Date/Tin	ne: 12/18/15
Rece	eived by/Signature: <u></u>	Supres	potistu	Date/Tin	ne: 12-18-15 1390 Courie,
Fax	results to:	1			
	Brian Stanford	)ø	Janet Murphy		Willem Mager
	Ernest Edwards		Harry Goren		Tim Ogden
X	Mark Hiley		Mike Smith		Ferman Fletcher
	Gregg Middaugh		Prudy Stoudt-McRae Christine R		Other
TUR	N AROUND TIME:				
	1 Hour	凤	24 Hours		5 Days
	2 Hours		48 Hours		Other
	4 Hours				

Lab #	Sample #	Material	Location	Lab
	51.	Tan Floral Sheet Vinyl Mastic	328 Under Carpet	
	52.		324 Closet	
		Brown Sheet Viny/ mastic		
		Yellow Floral Sheet Viry/ Mastic		
	53,	Gray Sheet Viny/ Brown Sheet Viny/ Gray I Ton Sheet Viny/, Mastiz Yellow Floral Sheet Viny/	Loundry Room B 114 Kitchen,	
_	54	Yellow Floral Sheet Viny/ Mastic	114 Kitchen.	
÷<		Gray Itan Sheet Vingly Mastic		
	55	White Sneet Vinyl, Mastic Allow Floral Pattern Sheet Vinyl	105 Closet	1
		Mastic Ton Floral Sheet Viny/		
	56.	Mastic Yellow Fibral Sheet	321 Closet	_
	57.	binyl, Mastic Gray/Tan Sheet Vinyl, Mastic	321 Kitchen	
	58.	Tan Floral Sheet Ving/ Mastic	326 kitchen Under	<u> </u>

S:\Masters\Asbestos\Lab Chain-of-Custody.doc PBS ENVIRONMENTAL, 2517 EASTLAKE AVPROF, SATTOF, ASTLAKE AVPROF, SATTOF, PBS ENVIRONMENTAL, 2517 EASTLAKE AVPROF

#### SEATTLE ASBESTOS TEST, LLC

Lynnwood Laboralory: 19701 Scriber Lake Road, Suile 103, Lynnwood, WA 98036, Tel: 425.673.9850, Fax: 425.673.9810, NVLAP Lab Code: 200768-0

www.seattleasbestostest.com, admin@seattleasbestostest.com

Project Manager: Mark Hiley, Janet Murphy Client: PBS Engineering and Environmental, Seattle Address: 214 E Galer Street, Suite 300, Seattle, WA 98102 Tel: 206.233.9639 Date Report Issued: 4/28/2022 Date Analyzed: 4/28/2022 Client Job#: 40573.237 Project Location: Burien Park Apartments Laboratory batch#: 202209875 Samples Received: 7

Enclosed please find the test results for the bulk samples submitted to our laboratory for asbestos analysis. Analysis was performed using polarized light microscopy (PLM) in accordance with Test Method US EPA - 40 CFR Appendix E of Part 763, Interim Method of Determination of Asbestos in Bulk Insulation Samples and Test Method US EPA/600/R-93/116.

Percentages for this report are done by visual estimate and relate to the suggested acceptable error ranges by the method. Since variation in data increases as the quantity of asbestos decreases toward the limit of detection, the EPA recommends point counting for samples containing between <1% and 10% asbestos (NESHAP, 40 CFR Part 61). Statistically, point counting is a more accurate method. If you feel a point count might be beneficial, please feel free to call and request one.

The test results refer only to the samples or items submitted and tested. The accuracy with which these samples represent the actual materials is totally dependent on the acuity of the person who took the samples. This report must not be used by the client to claim product certification, approval, or endorsement by Seattle Asbestos Test, LLC, NVLAP, NIST, or any agency of the Federal government. The test report or calibration certificate shall not be reproduced except in full, without written approval of the laboratory. If the sample is inhomogeneous the sub-samples of the components are analyzed separately as layers. This report in its entirety consists of this cover leter, the customer sampling COC or data sheet, and the analytical report which is page numbered.

This report is highly confidential and will not be released without your consent. Samples are archived for 30 days after the analysis, and disposed of as hazardous waste thereafter.

Thank you for using our service and let us know if we can further assist you.

Sincerely

Schang

Steve (Fanyao) Zhang Approved Signatory



# 202209875 SAT LABORATORY CHAIN OF CUSTODY REPORT D.1

Project: Burien f	Park Apartments	Project #: 40 57 3.237
Analysis requested:	PLM	Date: April 27, 2022
Reling'd by/Signature:	Janet nursh	Date/Time: <u>April 21, 2022</u>
Received by/Signature: X c	by hay unt	Date/Time 4/27/2012 11:20
	Email ALL INVOICES to: seattleap@pl	
E-mail results to:	the second of the second of the second of the	ususa.com
<ul> <li>Willem Mager</li> <li>Gregg Middaugh</li> <li>Mark Hiley</li> <li>Tim Ogden</li> <li>Ryan Hunter</li> <li>Prudy Stoudt-McRae</li> </ul>	Janet Murphy Kaitlin Soukup Allison Welch Toan Nguyen Peter Stensland Claire Tsai	<ul> <li>Holly Tuttle</li> <li>Mike Smith</li> <li>Ferman Fletcher</li> <li>Cameron Budnick</li> <li>Kameron DeMonnin</li> </ul>
TURN AROUND TIME:		
🗌 1 Hour	24 Hours	
2 Hours	48 Hours	3-5 Days
4 Hours		

	SAMPLE	DATA FORM	
Sample #	Material	Location	Lab
1.	WallTexture	Unit 115 closet wall	
2,	Wall Texture	Perpecty Manager aut Off	
3.	Wall Texture	Property Management Office Basement Hall Wall	e
И.	Wall Texture	Community Room	
5.	Wall Texture	Unit 200 closet wall	
6.	Woll Texture	Laundry Room	
7.	Wall Texture Wall Texture	3rd Fl. Itall	
-			

214 EAST GALER STREET, SUITE 300 SEATTLE WA 98102 . 205.231 9639 MAIN . 866.727 0140 FAX . POLUSA COM

Thang

### SEATTLE ASBESTOS TEST

Lynnwood Laboratory: 19701 Scriber Lake Road, Suite 103, Lynnwood, WA 98036, Tel: 425.673.9850, Fax: 425.673.9810, NVLAP Lab Code: 200768-0

Disclaimer: This report must not be used by the client to claim product certification, approval, or endorsement by Seattle Asbestos Test, LLC, NVLAP, NIST, or any agency of the Federal government.

### ANALYTICAL LABORATORY REPORT

[PLM] EPA - 40 CFR Appendix E to Subpart E of Part 763, Interim Method of the Determination of Asbestos in Bulk Insulation Samples; EPA 600/R-93/116: Method for the Determination of Asbestos in Bulk Building Materials [PLM]

Attn,:	Mark Hiley,Janet Murphy	
Job#:	40573.237	
Samples Rec'd:	7	

client: PBS Engineering and Environmental, Seattle Batch#: 202209875 Date Analyzed: 4/28/2022

Date Received: 4/27/2022

ples Analyzed: 7

Address: 214 E Galer Street, Suite 300, Seattle, WA 98102

Project Loc.: Burien Park Apartments

Lab ID	Client Sample ID	Layer	Description	%	Asbestos Fibers	Non-fibrous Components	1 %	(Fanyao) Zhang, President Non-asbestos Fibers
1	1	1	White powdery material with paint		None detected	Binder/filler, Paint	4	Cellulose
2	2	1	Trace white powdery material with paint		None detected	Binder/filler, Paint	2	Cellulose
		2	White chalky material with paper		None detected	Binder/filler, Gypsum/binder	25	Cellulose
3	3	1	Trace white powdery material with paint		None detected	Binder/filler, Paint	3	Cellulose
		2	Brown paper		None detected	Filler	75	Cellulose
4	4	1	White powdery material with paint		None detected	Binder/filler, Paint	4	Celluiose
	4	2	White chalky material with paper		None	Binder/filler, Gypsum/binder	23	Cellutose
5	5	1	Trace white powdery material with paint		None detected	Binder/filler, Paint	5	Cellulose
	2	2	White chalky material with paper		None detected	Binder/filler, Gypsum/binder	24	Cellulose
6	6	1	White powdery material with paint		None detected	Binder/filler, Paint	3	Cellulose
7	7	1	Trace white powdery material with paint		None detected	Binder/filler, Paint	2	Cellulose
		2	White chalky material with paper		None detected	Binder/filler, Gypsum/binder	22	Cellulose

**REPORT D.1** 

# TAB 3 INSPECTOR CERTIFICATIONS

### THIS IS TO CERTIFY THAT

# **JANET MURPHY**

# HAS SUCCESSFULLY COMPLETED THE TRAINING COURSE for ASBESTOS INSPECTOR / MANAGEMENT PLANNER REFRESHER

In accordance with TSCA Title II, Part 763, Subpart E, Appendix C of 40 CFR

Course	Date
000.50	Dute.

REPORT

03/23/2022



Course Location:

Online,

Certificate:

IMR-22-8300A

For verification of the authenticity of this certificate contact: PBS Engineering and Environmental Inc. 4412 S Corbett Avenue Portland, OR 97239

503.248.1939

CCB #SRA0615 4-Hr Training

AHERA is the Asbestos Hazard Emergency Response Act enacting Title II of Toxic Substance Control Act (TSCA)

**Expiration Date:** 03/23/2023

ander findley

Andy Fridley, Instructor

# Certificate of Completion

This is to certify that Janet J. Murphy

has satisfactorily completed 4 hours of refresher training as an

# **Asbestos Building Inspector**

to comply with the training requirements of TSCA Title II / 40 CFR 763 (AHERA)

151585 Certificate Number

Ma

REPORT

EPA Provider Cert. Number: 1085



May 27, 2015

Date(s) of Training Exam Score: NA Expiration Date: May 26, 2016

Argus Pacific, Inc. • 1900 W. Nickerson, Suite 315 • Seattle, Washington • 98119 • 206.285.3373 • fax 206.285.3927



# **E - SECTION**

# **DRAWINGS & SPECIFICATIONS**

- E.1 Scope of Work and Technical Specifications
- E.2 Drawings (if not included see attached)



# **SCOPE OF WORK & TECHNICAL SPECIFICATIONS**

### **SCOPE OF WORK**

### **DIVISION 1 – GENERAL REQUIREMENTS**

- 01 10 00 Summary
- 01 26 00 Contract Modification Procedures
- 01 29 00 Payment Procedures
- 01 31 00 Project Management & Coordination
- 01 32 00 Construction Progress Documentation
- 01 33 00 Submittal Procedures
- 01 40 00 Quality Requirements
- 01 50 00 Temporary Facilities & Controls
- 01 60 00 Product Requirements
- 01 73 00 Execution
- 01 73 29 Cutting and Patching
- 01 74 19 Construction Waste Management
- 01 77 00 Closeout
- 01 78 23 Operation and Maintenance Data
- 01 78 39 Project Record Documents
- \*\*\*\*\*\* KCHA Pay Application Form (sample)
- \*\*\*\*\*\* KCHA Substitute Request Form (sample)

### **DIVISION 02 – SITE CONSTRUCTION**

02 41 00 Selective Demolition

### **DIVISION 06 – WOOD & PLASTICS**

06 20 00 Interior Finish Carpentry

### **DIVISION 07 – THERMAL MOISTURE CONTROL**

07 84 00Firestopping07 92 00Joint Sealants

### **DIVISION 09 – FINISHES**

- 09 21 00 Gypsum Wallboard
- 09 91 00 Painting

### **DIVISION 28 – ELECTRONIC SAFETY AND SECURITY**

28 31 00 Fire Alarm System



# LIST OF DRAWINGS

FA0.01	FIRE ALARM SYSTEM LEGEND AND NOTES
FA0.02	FIRE ALARM SYSTEM RISER DIAGRAM AND NOTES
A21.1	BURIEN PARK BASEMENT FLOOR PLAN
E2.1	BURIEN PARK ELECTRICAL LIGHTING AND POWER PLAN
A21.2	BURIEN PARK FIRST FLOOR PLAN – WEST
A21.3	BURIEN PARK FIRST FLOOR PLAN - EAST
A21.4	BURIEN PARK SECOND FLOOR PLAN – WEST
A21.5	BURIEN PARK SECOND FLOOR PLAN – EAST
A21.6	BURIEN PARK THIRD FLOOR PLAN – WEST
A21.7	BURIEN PARK THIRD FLOOR PLAN - EAST

### **TABLE OF CONTENTS – SCOPE OF WORK**

- **1.0 Project Summary**
- 2.0 **Project Administration Requirements** 
  - A. Pre-construction
  - **B.** Construction Administration
  - C. Closeout
- **3.0** General Requirements
  - A. Acknowledgement
  - **B.** Staffing and Experience
  - C. Quality Assurance and Quality Control
  - **D.** Inspection of Work

### E. Site Requirements

- 1. Work Hours
- 2. Restrictions
- 3. Contractor Responsibilities
- F. Project Phasing

### 4.0 Safety, Protection and Restoration

- A. Safety
- **B.** Protection
- C. Restoration
- **D.** Hazardous Material

### 5.0 Divisions (See Specification Sections for complete details)

### **Division 1 General Conditions**

- A. Site Staging and Deliveries
- B. Temporary Facilities

### **Division 2 Site Construction**

02 41 00 Selective Demolition

### **Division 6 Wood & Plastics**

06 20 00 Interior Finish Carpentry

### **Division 7 Thermal and Moisture Protection**

- 07 84 00 Fire stopping 07 92 00 Joint Sealants
- **Division 9 Finishes** 
  - 09 21 00 Gypsum Wallboard
  - 09 91 00 Painting

### **Division 28 Electronic Safety and Security**

28 31 00 Fire Alarm System

### SECTION 001010 SCOPE OF WORK

### 1.0 PROJECT SUMMARY

Burien Park was built in 1983 and consists of one-hundred and two (102) one (1) bedroom apartments in a three plus (3+) story wood framed apartment building. The building has two (2) elevators, one (1) lobby, and a basement which contains the following: maintenance room, crawl space, one (1) electrical room, one (1) elevator machine room, one (1) storage room, one (1) lounge area, one (1) laundry room, one (1) garbage room, one (1) office room, and (1) common corridor, three (3) three-story stairwells, two (2) elevators. The first, second and the third floors all contain two (2) lounge rooms, two (2) laundry rooms, two (2) storage rooms, two (2) elevators and common corridors. The first floor also contains a front entry, one (1) multi-purpose room and two (2) restrooms. In addition, the building houses ten (10) ADA type units, two (2) on the first floor and four (4) on the second and third floors. The majority of the population consists of the elderly and disabled. KCHA had hazardous materials testing completed in 2022 with no detection of Asbestos Containing Material (ACM) or Led Base Paint (LBP).

The Burien Park Fire Monitoring System Upgrade is design-build in nature and shall be allinclusive for a complete turnkey system that meets all standards, KCHA specifications and plans, applicable codes, and permit requirements. KCHA has added elements to the system that may exceed jurisdictional standards. To ensure all KCHA project details are included in the Contractor's design, the Contractor will need to submit shop drawings of the new fire monitoring system to KCHA for approval before being submitted for review by the Fire Marshall. In the bid documents, KCHA has provided a site assessment of existing fire monitoring system with upgrade recommendations, and a system code analysis for new system requirements. It is up to the Contractor to design a system using the recommendations provided.

All new wiring must be concealed behind Gypsum Wall Board (GWB) or in KCHA-approved line covers. There may be variations in the layout from the plan depictions, and it is the Contractor's responsibility to verify actual conditions. The Contractor is to carry a contingency in their bid proposal accounting for variations and will be responsible for all wiring, device installation, routing, connections, testing, and restoration of the interior and exterior elements affected by the work. The Contractor will keep the active alarm system running until the new fire monitoring system is activated. The duration of this project is ninety (90) calendar days from Notice to Proceed.

The Contractor must take all precautions to provide a safe work site for the residents, staff, and workers. The Contractor is to provide two-week look-ahead schedules throughout the project so that KCHA staff can notify residents of unit entries 48 hours in advance. The Contractor is responsible for protecting both tenant/KCHA physical assets and is required to mitigate dust and debris using tarps, zip walls, HEPA vacuums, etc. The Contractor to provide the Owner a turnkey fire monitoring system and include all design, reviews, permits, testing, materials, labor, and equipment in bid.

### 2.0 **PROJECT ADMINISTRATION REQUIREMENTS**

### A. Pre-Construction Administration

BEFORE commencement of work begins on-site the Contractor will provide the Owner the following items:

### 1. Project Master Schedule

- a. Completed in Microsoft Project, Primavera or similar.
- b. Must be cost loaded to reflect Schedule of Values items.
- c. Project phasing shall be integrated into master schedule.
- d. Shall include the following project milestones:

1)	Contract start date (CS)	TBD
2)	Notice to Proceed (NTP)	TBD
3)	Construction Duration (CD) Start Date/Stop Date	TBD - TBD
4)	Substantial Completion (SC)	TBD
5)	Physical Completion (PC) and Warranty Start Date of Entire Project	TBD
6)	Contract Completion (CC) of Entire Project	TBD

\*The dates listed above are estimated milestone dates, provided to the Contractor for incorporation and inclusion in the negotiated final project Critical Path Method (CPM) schedule. These estimated dates may change. Such changes, if any, shall not result in an automatic extension of the Final Completion date. The Contractor shall make reasonable flexibility in the schedule to accommodate any such date changes in order to accomplish the interim milestone dates (NTP, CD Start/Stop, SC, PC and CC).

### 2. Schedule of Values (SOV)

- a. Each item must correlate to the project schedule.
- b. Schedule of Values to contain a five (5%) percent line item for the closeout documents.
- c. Schedule of Values to reflect detailed tasks by labor and material.
- d. Contractor to include a separate line item for each item listed below:
  - 1) Overhead and Profit.
    - 2) General Conditions.
    - 3) Material and Labor for each task or based on subcontracted work. This will allow KCHA to pay for materials purchased at the beginning of the project or during the course of construction (once KCHA has established that the Contractor has ordered, has been invoiced, and has a suitable location to store materials. See Contract documents for requirements.)
    - 4) Mobilization.
    - 5) COVID Monitoring/Cost.

### 3. Submittal Schedule

All submittals to King County Housing Authority (KCHA) prior to start of related work.

- a. The Contractor shall provide and manage a schedule of all submittals required on the project as listed in each specification section.
- b. Submittals will be processed with enough time for the Owner to reasonably provide feedback fourteen (14) calendar days prior to materials being delivered to the site.
- c. Any material submitted that is not listed in the project specifications will need to be submitted with a Substitution Request Form for review.
- **4. Site Specific Safety Plan**: The Site Specific Plan should be submitted for review then kept on site during construction. Verify regular safety meetings are being held per proposed plan.

Contractor's employees and all sub-contractors' employees will be required to wear a mask if they are in a building or a resident's unit. Contractor shall report to KCHA any COVID positive or exposed employees so KCHA can determine if any follow-up is required. All subcontractors are to report any COVID positive or exposed employees to the Contractor.

- **5. Phasing and Coordination Plan** including the following (See section 3 item I, regarding *Phasing*):
  - a. Resident access plan for entry and exiting of apartment units.
  - b. Resident parking plan for proposed parking lot closings and openings.
- 6. Subcontractor List with the names <u>all</u> subcontractors including contact information.

\*NOTE: All items stated above must be submitted and approved BEFORE Contractor commences work.

### **B.** Construction Administration

- 1. Master Schedule: The Contractor shall maintain (update and track) the provided project master schedule using CPM for the project. This work will progress and be reflected with the project SOV. Project phasing shall be reflected in the master schedule. The Contractor is responsible for all scheduling and coordination between all trades and any other subcontractors working for the Contractor.
- 2. Two (2) Week Look-Ahead: The Contractor will provide weekly a two (2) week "look-ahead" schedule updating the relationship of this report with master project schedule. This shall be provided for review and be a topic of discussion during weekly site meetings. This schedule will be specific to the individual tasks as well as to identify work requiring site notifications and coordination.
- **3. Daily Reports:** Contractor to provide copies of daily site reports on a weekly basis. The daily report will describe daily man power, weather conditions, work in progress, delays and issues. Daily report format shall be submitted (during pre-construction phase) to Owner for review.
- **4. Meeting Minutes:** Contractor to manage and provide copies of meeting minutes/notes for all pre-construction, coordination, safety and weekly Owner/Architect/Contractor (OAC) meetings. Meeting minutes format to be submitted (during pre-construction phase) to Owner for review.
- **5.** Notices: It is the Contractor's responsibility to plan, coordinate and inform KCHA of work which shall require notice. Failure to provide adequate notice that results in a delay will be fully on the Contractor.
  - a. Unit Entry: The Contractor must coordinate unit entry with the Owner such that all required Notices-to-Tenants can be posted forty-eight (48) business hours PRIOR to Entry.
  - b. Shut Downs: Contractor will provide proper notification (minimum of seventy-two (72) business hours to the Owner and (minimum of forty-eight (48) business hours to the tenants.
  - c. General Notices: The Contractor shall provide notice to Owner related to project start, potential impacts on tenants' accessibility and moving if items which could interfere with construction progress.
- 6. As-Builts: The Contractor will be responsible to assess and record the existing conditions of any damaged or non-working items, such as existing electrical and mechanical equipment, pipe, utilities, concrete, asphalt etc., prior to removal of work. Contractor is responsible to restore or replace all finishes that become damaged as a result of work being performed. Contractor is not responsible for repairs of existing damage. As-Built drawings shall be current-to-date and will be reviewed on-site prior to each pay application.
- 7. Certified Payrolls: All Contractor employees and all sub-contractor employees will need to know their trade classification and pay rate.
  - a. Owner will be conducting on-site wage interviews verifying job classification and wage rate.
  - b. HUD Non-Routine Maintenance Wage Rates apply to this project and must be posted onsite at all times.
- 8. Punch List: When the Contractor has deemed the project as substantially complete, meaning all base bid work is complete and conforms to requirements of the specifications and quality standards established through the mockups and as stated in the contract documents, the Contractor and a KCHA representative shall thoroughly inspect and list work that is non-conforming that the Contractor must complete prior to final payment. The work may include incomplete or incorrect installations or incidental damage to existing finishes, material, and structures. The list shall be provided to the Owner for their review and approval. All punch list items are expected to be finished and accepted by the physical completion date.

### C. Closeout Administration

- 1. O&M Manuals: One (1) hard copy and one (1) electronic copy of the Operation and Maintenance (O&M) manual for all major materials and equipment shall be supplied by the Contractor to the Owner upon Project completion and prior to request for final payment.
  - a. Electronic copy to be submitted for approval prior to submitting hard copy.
  - b. O&M manual will include all warranties associated with the Work.
  - c. O&M manual will include relevant data associated with warranties and works such as
    - 1) Name of installer with all contact information.
    - 2) Name of manufacturer and location material was purchased with all contact information.
  - d. All O&M manuals are subject to Owner approval
- 2. Final As-Built Drawings: Upon substantial completion of the Project, the marked-up set of site documents shall be converted into as-built drawings and submitted to the Owner for review and approval.
- **3. Permits Finals:** Upon physical completion of the Project, all completed permits and permit drawings to be submitted to Owner and City of Burien with final sign offs.
- 4. Master Keys and Access Cards: Upon physical completion of the Project, Contractor shall return all master keys and access cards, signing off a Key Return Form.
- 5. **Punch List(s):** Upon physical completion of the Project, all lists shall be completed and signed off by the Owner.

### **3.0 GENERAL REQUIREMENTS**

- 1. Acknowledgements By signing the contract, the Contractor acknowledges that they have reviewed and can fully implement all administrative and physical aspects of the work as described in the project scope of work, specifications and drawings. The Contractor also acknowledges that they have completed an extensive site walk of the site and accepts the site conditions.
- 2. The Contractor will be responsible to assess and record the existing conditions of any damaged items, such as interior, sills, drywall, and window coverings, existing pipe, and utilities, prior to removal of work. KCHA's assumption is that all items are in good working order. Contractor is responsible to restore or replace all finishes that become damaged as a result of work being performed. Contractor is not responsible for repairs of existing damage.
- 3. The Contractor will provide all permits, materials, fasteners, shoring, staging, labor, equipment, and expertise necessary to provide a quality "Turnkey" project, complete with all elements of the work, safely, on time, and within budget.
- 4. The Owner does not foresee any change orders for work resulting in site conditions that were clearly visible and present during the Mandatory Pre-bid Site Visit. By submitting a bid the Contractor acknowledges any labor, material and equipment required for a "Turnkey" project not specifically covered in the plans and specifications has been included in their base bid.
- 5. The Contractor's Superintendent or Foreman will be assigned a construction master key and will be held responsible for all costs related to the re-keying should the key be lost or stolen. If the master key is lost or stolen the Contractor will be responsible for re-keying all related locksets to a new keying system by the <u>end of the day</u> the issue is reported.
- 6. The Contactor has and will continue to field verify all visible existing site conditions, adjacent conditions/components and quantities. If there is a discrepancy between Scope of Work, Specifications and/or Drawings, the Scope of Work shall take precedence followed by the Specifications and lastly the Drawings.
- 7. Any questions occurring during bidding or construction shall be resolved by <u>direction in</u> <u>writing</u> from Owner. Any issues not so resolved or any conflicts between the scope of work,

specifications and plans, shall result with the Contractor bidding, furnishing and installing the most stringent condition. No exceptions. Contractor must submit an RFI if a conflict exists between the scope of work, specifications and plans.

- 8. It is incumbent on the Contractor to inform the Owner of any conflicts between manufacturers' requirements and the provided plans and specifications through the RFI process and prior to submitting a bid.
- 9. Contractor must demonstrate a comprehensive understanding that all work described in the project documents is all-inclusive and results in a complete system. Contractor to provide all materials, unless stated otherwise. All tasks must be complete with uniform fit, function, form, style and type.
- 10. Permits: The Owner will obtain the building permit; all other permits (including city of jurisdiction permits or agency of jurisdiction permits) are the Contractor's responsibility. Contractor shall keep permits posted and onsite at all times
- 11. Plans & Specifications: The Contractor shall keep all associated permits and the approved permit plan set on site at all times. The Contractor will keep and maintain, on-site, a separate but complete set of construction drawings and specifications for markups and daily use.
- 12. Any damage caused by construction related activities (i.e. demolition, laydown areas) to existing physical assets to remain will be the Contractor's responsibility to correct at no cost to the Owner.

### A. Staffing and Experience Requirements

- 1. The Contractor is expected to be on-site working each consecutive weekday unless directed otherwise by Owner.
- 2. A qualified and experienced full time site Superintendent or Foreman will be on site at all times.
- 3. The Contractor shall employ a sufficient number of workers and equipment to perform the Work in a diligent and expeditious manner. KCHA expects the Contractor to adequately staff the project to maintain the schedule, including reallocating and increasing staffing as needed to correct any slippage in the schedule.
- 4. Contractor and sub-contractor employees shall perform all work in a professional manner. All tasks must be complete with uniform fit, function, form, style and type.
- 5. All trades are to have a minimum of three (3) years of experience in their given trade.
- 6. Tradesmen must have the proper certification to perform work or to operate specific equipment that requires certifications and/or licenses.
- 7. The Contractor shall immediately remove from the site any of its employees or its subcontractors' employees, as the Owner shall deem incompetent, careless, insubordinate or otherwise disruptive to the progression of the project.

### B. Quality Assurance / Quality Control

- 1. All Work shall be performed using new materials, installed plumb, level, true to the line, free of defects, and completed in a professional workmanlike manner to provide a complete, safe, and operable "Turnkey" installation.
- 2. The Contractor will follow all manufacturers' requirements and recommendations for the installation of all products to maintain the integrity of all manufacturer's warranties.
- 3. Mockups: The Contractor will provide all mockups, within his base scope, required for the project as listed in each specification section. Mockups and color samples will be produced with enough time for the Owner to reasonably provide feedback one (1) week prior to these components being staged and implemented on site. Mockups will set expectations of quality expected for the project.

- 4. Quality Assurance/ Quality Control: The Contactor will provide ongoing QA/QC at each step of work and take corrective measures prior to the next element of work being performed. This will include, but is not limited to, sequencing partial punches and substantial completions throughout the project.
- 5. Contractor responsible for subcontractor's quality of workmanship and materials, completion of scope, and scheduling on site.

### C. Inspection of Work

- 1. Code Compliance: All work will be code compliant and without defect for all materials and applications at time of KCHA punch inspection.
- 2. Owner Progress Inspections: All work is subject to Owner inspection and approval and is the responsibility of the Contractor until it is turned over to Owner.
- 3. Jurisdiction Inspections (as required per permit): The Contractor is required to attend all inspections, and inform KCHA representative within 48 hours prior to such scheduled inspections. Contractor is responsible for any costs associated with re-inspections for work not approved by the Authority Having Jurisdiction.

### **D.** Site Requirements

- 1. All communication and coordination will be with Owner representatives only.
- 2. On-site tenant support services (i.e. laundry, common space, maintenance facilities and storage) must be fully accessible and operational at all times.
- 3. Work shall be coordinated not to interrupt services (i.e. garbage, mail, EMS, etc.).
- 4. Emergency and tenant access must be maintained at all times.
- 5. The Contractor is required to maintain the cleanliness of the work-site; there will be daily inspections by the Owner to verify cleanliness, safety and tenant access. The Contractor will be responsible for cleanup and housekeeping of work limits, staging areas, and Contractor's parking areas by the end of each business day. Contractor to secure all equipment, materials, and tools, ensure that unfinished work areas are protected and secure prior to leaving for the weekend.
- 6. No noise prior to 8:00am but layout and work setup can begin at 7:30am unless permission is granted by the Owner's Representative.
- 7. All interior work in each unit to be completed in the least amount of time as possible. Contractor to perform as much work as possible at on time to cut down on unit entries.
- 8. If Unit access is required, Contractor will not enter units before 8:00AM, once proper notification has been posted by KCHA.
- 9. The Contractor is responsible for providing sanitary services, potable water and field office spaces for their agents. No public bathroom, drinkable water or office space is available onsite, for the Contractor or its agents.
- 10. The Contractor must read and comply with all safety requirements as stated in Section 4 A.

### E. General Restrictions

- 1. No parking in fire lanes. Fire lanes will be uninhibited at all times for first responder and tenant service access, unless otherwise approved by Fire Marshal.
- 2. No smoking on site by any Contractor or any of the Contractor's representatives (i.e. subcontractors, suppliers, consultants, etc.).
- 3. No washing out of any materials on site will be allowed. All contaminated or silt laden water must be contained and responsibly disposed of offsite.
- 4. No loud or offensive music is permitted.

5. No dumping on site. Contractor will not be allowed to use Owner's waste facilities.

## F. Work Hours

- 1. Work to be performed during normal hours of operation from <u>8:00am to 5:00 pm</u>. There will be no work on weekends (unless prior approval has been granted by Owner). Owner does not pay overtime.
- 2. There will be no work on Owner holidays. Contractor to verify with Owner's Representative if there are any Owner holidays occurring during the duration of the project.

## G. Contractor's Responsibilities

- 1. Contractor will be responsible to provide power for all work described. Contractor will not be allowed to use any on-site power unless prior approval has been granted by the Owner.
- 2. Water use available with previous approval from Owner. Contractor must obtain approval of Owner for water usage forty-eight (48) hours prior to use.
- 3. The Contractor is responsible for the complete design and build of the fire alarm system at Brien Park, the system is to meet KCHA/BCE project specs and plans in addition to all jurisdictional codes.
- 4. The Contractor is responsible for City of Burien hauling route, plans, and street use permits.

## H. Project Phasing

- 1. This project will directly impact one-hundred-two (102) residential dwelling units. The intent of the phasing plan is to provide the least disruption to tenant units and make the site access available to as many parking spaces as possible at all times. Contractor parking and lay-down area will be determined on site with property staff.
- 2. The Contractor's phasing plan must meet Owner expectations of providing the least impact on the residents which includes access to the site, their units and parking.
- 3. The contractor's design of the new fire monitor system must be approved by KCHA prior to being submitted to local fire marshal for review. KCHA design team will take up to two (2) weeks for review.
- 4. Owner anticipates multiple sequencing sections in the envelope replacement of these buildings. The Owner's expectation is not to open up "Vast" areas of the project for prolong periods of time or shutting down public areas to accommodate staging, stock piling, mobilization or for convenience of construction. Contractor must realize and accept that this project is being conducted in a fully occupied housing development and all that it encompasses (families, elderly, children out of school, daily traffic from families coming and going at all times during the day). The Owner is not only concerned about scope, schedule and budget, but the impact on its residents. The Contractor must take these considerations in to their phasing and sequencing accordingly. The Contractor must review their risk factors to accommodate these considerations in their bid.

## 4.0 SAFETY, PROTECTION & RESTORATION

## A. Safety

- 1. Contractor shall provide and have on site at all times a site specific safety plan.
- 2. Contractor's employees and all sub-contractors' employees will be required to wear a mask if they are in a building or a resident's unit. Contractor shall report to KCHA any COVID positive or exposed employees so KCHA can determine if any follow-up is required. All sub-contractors are to report any COVID positive or exposed employees to the Contractor.
- 3. Comply with all safety and health codes within Local, State and Federal jurisdictions.
- 4. All work must operate within OSHA and State-equivalent (WISHA) standards and requirements.

- 5. The Contractor shall conduct weekly safety meetings; the minutes from these meeting are to be available to the Owner upon request. A schedule for safety meetings will be provided with the Contractor's submittal of the Safety Plan. Confirmation that the weekly safety meeting did take place and the topic of the safety meeting will be stated in the weekly site meeting minutes.
- 6. All workers on-site will wear high visibility vests or apparel with company logo or name that clearly identifies the workers.
- 7. All workers must be equipped with proper personal protective equipment (PPE) and be wearing it when appropriate or required while they are on-site (i.e. hardhat, safety glasses, ear plugs and fall arrest etc.).
- 8. Contractor to keep walkways free of debris, materials, tools and equipment at all times. Access must be maintained for residents at all times. If access is blocked or limited, the Contractor must ensure that a safe, alternative route can be maintained and accessed by residents.
- 9. The Contractor will be diligent in ensuring that all safety measures are performed at all times for all aspects of work being performed.
- 10. Work Areas shall be cordoned off with safety fencing and/or caution tape while work is in progress.
- 11. Contractor is responsible for safety and security of work areas affected by work and will provide temporary guardrails, temporary cover and/or locks for openings. Contractor's main focus is the safety of his work force and the safety of KCHA's residents and staff.
- 12. s

## **B.** Protection

- 1. Protect existing roofing, concrete walkways, paving, landscaping and all other finished surfaces which are to remain.
- 2. Contractor will provide protection at landscape areas where material laydown, storage, construction trailers or equipment are stored.
- 3. Contractor is responsible to protect and maintain all areas within the project work limits including, but not limited to, landscaping, hardscapes, exterior amenities, existing improvements, and adjacent/abutting finishes to remain (roofing, soffits, gutters etc.). If necessary, Contractor shall coordinate with Owner for removal / relocation of tenant property on front and back patios.

## C. Restoration

- 1. Contractor responsible for restoration of any damage due to construction related activities. Contractor is advised to do a pre-construction walk and do an assessment with KCHA site personal prior to construction to note and document existing conditions.
- 2. Contractor will restore all landscape impacted by construction to existing pre-construction conditions.
- 3. Contractor to restore all lawn areas with Sod.
  - a. Grass areas that are identified for replacement or are damaged from construction activities are to be conditioned with new 3-way topsoil mix to a depth of (4") inches and tilled in to existing soils.
  - b. The Contractor shall roll to consolidate topsoil for areas to be sodded leaving surface smooth, uniform, firm against deep foot printing, and with a fine loose texture.
  - c. Contractor must ensure that sod is adequately watered until it becomes established and will survive through the 1 year warranty period.
  - d. Existing sod that has been removed shall be disposed of legally.
- 4. Planted areas that are damaged are to be conditioned with new wood chip mulch:
  - a. Will be free from deleterious materials and suitable as a top dressing.

- b. Loosen subgrade of planting beds to a minimum of 4 inches. Remove stones larger than 1" and sticks, roots, rubbish and other extraneous matter and legally dispose. Mulch shall contain minimal nutrient content.
- c. Areas shall be conditioned with new top soil, tilled in to a depth of two (2") inches, and then two (2") inches of mulch placed throughout the affected area. Mulch should be a <u>minimal</u> nutrient, non-growth promoting mulch (non-die/stain/colored, wood chip/mulch, mulch that does not promote growth) spread around the affected area and section of planting bed/box/defined area. Contractor should work with KCHA to determine limits of mulch required for the project.

## **D.** Hazardous Materials

- 1. If lead based paint is known to be present, the Contractor is responsible for removal using the HUD Lead-Safe-Work protocol. HUD Lead Safe Work protocol is more restrictive than RRP protocols. Contractors should refresh all workers on the HUD portion of Lead Safe work Practices before the project starts. The contractor will be responsible to retain copies of all workers RRP training certificates on the work site at all times, and be able to produce them when asked.
- 2. Owner will make any hazardous material reports available to the Contractor. Contractor will be responsible to determine at what level of abatement and protection is required when disturbing hazardous materials.
- 3. The Contractor agrees to indemnify, defend and hold the Owner harmless from any claims arising out of or relating to the improper handling of hazardous materials that may be present on site.
- 4. Contractors are responsible for reviewing all Hazmat surveys provided by KCHA and must identify all areas or works that have lead base paint, or asbestos containing materials. Contractor is responsible for sharing hazmat surveys with their sub-contractors prior to any work completed on site.
- 5. The Contractor agrees to indemnify, defend and hold the Owner harmless from any claims arising out of or relating to the presence of asbestos/hazardous material in the Owner's building that the Contractor has sub-contracted the removal and legal disposal of the asbestos/hazardous material.

# 5.0 **DIVISIONS**

## **DIVISION 1 GENERAL CONDITIONS**

## A. Site Staging and Deliveries

- 1. Contractor will coordinate bulk material deliveries with Owner forty-eight (48) hours prior to delivers where potential for parking access will be temporarily blocked no more than fifteen (15) minutes.
- 2. Contractor and subcontractors will only be allowed to off load and load up tools no more than fifteen (15) minutes. Heavy equipment used specifically for construction will not block emergency access. Construction activities will not block parking areas not scheduled for work.
- 3. Contractor to use existing parking on site to stage materials in areas approved by the property manager. Property manager to designate parking spaces that will be fenced off around the perimeter and locked, to store materials for current phases of work. KCHA will work with property manager to designate areas around the building for additional material storage. No trash and debris will be stored, and must be removed from the site on a daily basis. Contractor must perform daily cleanup around staging site to ensure dust and debris does not build up in the parking lot.

## **B.** Temporary Facilities

- 1. Use of onsite restroom facilities will not be permitted. Contractor is responsible for portable toilets; Contractor to consult with Owner for placement.
- 2. Contractor is not permitted to use tenant or building power without KCHA approval. For bidding purposes, Contractor is to provide power for this project.
- 3. Contractor to provide all dumpsters, job shacks, con-x boxes, fencing etc. Locations to be negotiated and approved by Owner.

### **DIVISION 2 SITE CONSTRUCTION**

### A. Demolition

Refer to Specification Section 024100 Selective Demolition.

- 1. The Contractor shall remove and legally dispose of all materials as required by the contract documents to allow for the installation of all new specified materials. Materials included to be removed and disposed of are as follow (but non-inclusive): wiring, alarms, smoke detectors, horns and control panels, per scope of work, drawings and specifications.
- 2. Contractor shall salvage and/or protect all materials as necessary until they are to be reinstalled, (i.e. Ceiling tiles, access panels fixtures etc.). This list is not all inclusive and the Contractor must verify which items are to be salvaged per the contract documents and in coordination with the Owner prior to demolition activities.
- 3. Install temporary barriers as necessary to protect tenants and staff during demolition. Take precautionary measures to close off access to the corridors from the units, but ensure that the measures taken can be easily breached by first responders in case of emergency. It is the
- 4. Recycling efforts will be performed to the fullest extents possible as specified in the contract documents. Contractor to comply with recycling measures and reporting per Specification section 01 74 19 Construction Waste Management and Disposal.
- 5. Return structures and surfaces to existing conditions prior to commencement of demolition work or as directed by Owner
- 6. Contractor to protect all areas where demolition will be performed. Current alarm system to remain active until Contractor is ready to switch over to the new fire system.

#### **B.** Existing Utilities

- 1. The Contractor is responsible to locate all public and private utilities which may impact the work.
- 2. Contractor to verify any existing equipment, devices, fixtures, cabling, wires and conduit is in operational order prior to moving, relocating, replacing or rerouting. KCHA makes the assumption that equipment was working prior to Contractor's arrival on site and should continue to work at the end of the project.
- 3. Contractor to include in bid all necessary modifications, labor and parts necessary to run/reroute all new wiring and conduits. All costs associated with work noted will be Contractor's responsibility.
- 4. Contractor responsible for repairing all wires, cables, communication boxes etc. damaged by construction activities on same day incident occurs.
- 5. Contractor is responsible to air seal and /or fire seal all penetrations, vents and appurtenances.
- 6. Contractor is responsible to carefully remove and protect all utility and communication services on structure to be reinstalled. Services shall be maintained and operational for duration of project unless otherwise scheduled disruption is required to perform work.
- 7. Terminations and caps will be clearly marked on site and recorded in the project record drawings (i.e. red line drawings or as-builts) with clear and accurate dimensions.

#### **DIVISION 6 WOOD & PLASTICS**

#### A. Rough Carpentry

Refer to Specification Section 099100 Painting.

- 1. Contractor is responsible to shim, modify and repair minor irregularities in the assemblies in order to produce a finished product that is consistent in plane prior to cover. The Contractor will be responsible to ensure that all new components provide the necessary structural support for new elements to be installed as well as plane out with existing surfaces.
- 2. Contractor will be responsible for 100% blocking required for all GWB patching.
- 3. For all GWB repairs labor and materials will be included to, patch, texture, and paint to match existing adjacent surfaces. Match texture to blend in with existing texture and paint corner to corner, top to bottom.
- 4. Contractor will be responsible to mask off units prior to installing trim and painting and thoroughly clean area of work inside each residential unit at the end of each work day.

### **DIVISION 7 THERMAL AND MOISTURE PROTECTION**

Refer to Specification Section 078400 Fire Stopping/ 079200 Joint Sealants

### A. Penetration Fire stopping

- 1. Contractor is responsible to restore and / or install fire stop systems for all penetrations joints, and perimeter fire containment designed and tested to maintain fire-resistance rated assemblies, conforming to provisions of latest version of the International Building Code (IBC).
- 2. Contractor shall ensure that all Fire stopping material installed by its employees or subcontractors is secured, fastened, adhered and properly placed at locations per industry standards.
- 3. Contractor to coordinate inspections with building officials, AHJ and/or the Owner for inspecting firestop penetrations prior to cover.

### **B.** Joint Sealants

- 1. Contractor is responsible to air seal all penetrations caused by existing pipe demolition and new water supply installation. This includes proper cleaning and preparation of joint surfaces and installation of backer rod where necessary.
- 2. All joint surfaces to be properly prepared, dry and clean for new sealant application. Sealants applied shall be tooled and with joint seams no wider than <sup>3</sup>/<sub>4</sub>" per project specifications.
- 3. Use only skilled installers who are trained and experienced with specified sealants

#### **DIVISION 9 FINISHES DRYWALL & TEXTURE**

Refer to Specification Section 092100 Gypsum Wall Board.099100 Painting

### A. Drywall

- Contractor will patch any interior or exterior wall or siding damage incurred during demolition or installation, including locations where existing devices were demoed in common areas. All GWB patches to have 100% blocking at all 4 sides. 2x material and <sup>3</sup>/<sub>4</sub>" plywood is acceptable for backing. All work for existing finishes to be performed in accordance with safe work practices.
- 2. Contractor shall install/reinstall any or all fire rated assemblies that were disturbed during the project
- 3. Contractor shall protect all finished surfaces from dust, joint compound, texture or overspray.
- 4. Contractor shall install all GWB patches, PVA, texture, primer and paint.

## **B.** Painting

1. Contractor responsible for all GWB patching for all work related to removal of existing GWB, tape, joint compound and texture to match existing surface plane and texture quality and

density. Any corner bead replacement will be of similar style (i.e. square for square corners) and is the responsibility of the Contractor.

- 2. This work shall be inclusive of all labor, materials and equipment to perform surface preparation, fill, sanding and prime and paint.
- 3. Prime and paint all surfaces necessary to provide a uniform and aesthetic paint application to match existing. New GWB to be primed (PVA) prior to application of two (2) coats of high quality interior latex paint. Existing interior walls that abut new GWB patches will be painted with two (2) coats of high quality latex paint from corner to corner and top to bottom.
- 4. NOTE: primer will not be considered the first coat, two (2) paint finish coats are required. All texture to be primed prior to paint.
- 5. All caulking and sealants shall be cured per manufacturer's instruction prior to paint touch up. Caulk to be high quality paintable latex caulk. Caulk and/or putty all joints, seams and nail holes using approved materials and methods as specified and per manufacturer's instructions. All caulking and putty to be applied in a smooth and uniform fashion without defect, gaps, seams or smears to plane and seamlessly integrate with abutting surfaces.
- 6. Contractor will patch, texture and paint to match any existing interior or exterior wall or siding damage incurred during demolition or installation.
- 7. Contractor shall leave one (1) unopened gallon of matching wall paint for KCHA site staff
- 8. Touch up shall be allowed for interior walls unless there is otherwise noticeable variation of the new versus the existing paint color/texture. Interior walls shall be painted from corner to corner, top to bottom, contractor may not feather in finishes.
- 9. Any new KCHA approved raceways shall be painted to match existing walls.

## **DIVISION 28 FIRE MONITORING SYSTEM**

Refer to Specification Section 092100 Gypsum Wall Board.099100 Painting

A. The fire monitoring system is to be an all-inclusive design/build element of this project. The Contractor is responsible to price the entire scope of work for a complete turn-key fire monitoring system that will meet or exceed KCHA specifications, and all jurisdictional fire and building codes. In addition to all physical work the Contractor is to provide the following (this is not an all-inclusive list): all engineering, shop drawings, mock-ups, permits, fire watch for the duration of the project, as-built drawings, warranties, and all other associated work. Units #112 #114 #212 # 214 # 217 #219 #316 #318 #317 #319 to receive audible and visual in accordance with section 907.5.2.1 and 907.5.2.3.3 of the International Building Code and section 18.5.5.8 of NFPA 72

# **END OF SECTION**

# SECTION 01 1000 SUMMARY

## PART 1 GENERAL

### 1.1 RELATED DOCUMENTS

A. Drawings and general provisions of the Contract, including General and Supplementary Conditions and other Division 01 Specification Sections, apply to this Section.

## 1.2 SUMMARY

- A. This Section includes the following:
  - 1. Work covered by the Contract Documents.
  - 2. Phased construction.
  - 3. Work under other contracts.
  - 4. Owner-furnished products.
  - 5. Owner's occupancy requirements.
  - 6. Applicable Codes.
  - 7. Reference standards.
  - 8. Use of premises and work restrictions.
  - 9. Specification formats and conventions.
  - 10. Execution, correlation and intent Contract Documents.

## 1.3 WORK COVERED BY CONTRACT DOCUMENTS

- A. Project Identification:
  - 1. Project Name: BURIEN PARK FIRE MONITORING SYSTEM UPGRADE
  - 2. Project Location: 500 S.W. 148th Street, Burien, WA 98166

#### B. Owner/Developer: King County Housing Authority

- 1. Owner's Representative: Don Hatfield
- 2. Contact Phone: (206) 574-1213

## C. Architects / Engineer:

- 1. Representative: <u>N/A Design Build</u>
- 2. Contact Phone:
- D. Reference Section A of the Bid Documents for scope of work.

#### 1.4 PHASED CONSTRUCTION

A. Construction shall be phased to accommodate Owner's desired schedule as noted in the bid documents and/or drawings, if applicable. Final Project Schedule shall include

phasing schedule to be prepared by the Contractor, and reviewed and approved by the Owner.

- B. Contractor shall prepare a phasing plan to maintain access to residential units during construction. Plan to be reviewed and approved by Owner prior to Work commencing.
- C. Before commencing Work of each phase of construction, submit an updated copy of Contractor's Final Project Schedule showing the sequence, commencement and completion dates, and move-out and -in dates of residents for all phases of the Work.

## 1.5 WORK UNDER OTHER CONTRACTS

A. General: Cooperate fully with separate contractors so work on those contracts may be carried out smoothly, without interfering with or delaying work under this Contract. Coordinate the Work of this Contract with work performed under separate contracts.

## 1.6 OWNER-FURNISHED PRODUCTS

- A. Owner will furnish products as indicated. This section includes receiving, unloading, handling, storing, protecting, and installing Owner-furnished products.
- B. Owner-Furnished Products:
  - 1. Products and materials as noted on drawings or otherwise indicated for re-use.
  - 2. Products and materials as noted on drawings or otherwise indicated to be supplied by Owner.

## 1.7 OWNER'S OCCUPANCY REQUIREMENTS

- A. Owner Occupancy of Completed Areas of Construction: Owner reserves the right to occupy and to place and install equipment in completed areas of the building before Substantial Completion. Such placement of equipment and partial occupancy shall not constitute acceptance of the total Work. PRIOR to partial Owner Occupancy:
  - 1. Owner will prepare a Certificate of Substantial Completion for each specific portion of the Work to be occupied.
  - 2. Contractor is responsible for obtaining a Certificate of Occupancy from authorities having jurisdiction before Owner occupancy.
  - 3. The mechanical and electrical systems shall be fully operational; all required tests and inspections shall be successfully completed for areas to be occupied. On occupancy, Owner will operate and maintain mechanical and electrical systems serving the occupied portions of building.
  - 4. On occupancy, Owner will assume responsibility for maintenance and custodial service for the occupied portions of building.
  - 5. Coordinate insurance requirements with Owner prior to Owner occupancy of completed areas of the building.
- 1.8 CUTTING & PATCHING Refer to Section 01 7329 Cutting and Patching.

## 1.9 APPLICABLE CODES

A. Perform all Work in accordance with the current code requirements of the city holding jurisdiction over the site where Work is to be completed.

B. Certification of Code Compliance: All materials, methods and equipment shall comply with requirements of applicable codes and the Contract Documents, including requirements of all incorporated standards. The Contractor shall furnish, as a part of the Contract, certification of such compliance if requested by the Architect or the Code Enforcing Agency. Such certification shall be submitted in the form of test results or other data from a recognized independent testing laboratory. Contractor shall coordinate and provide all required submittals to the Code Enforcing Agency in a timely manner so as to not delay progress of the Project.

## 1.10 USE OF PREMISES AND WORK RESTRICTIONS

- A. General: Contractor shall have full use of premises for construction operations subject to phased construction requirements as specified in this Section and as indicated on Drawings by the Contract limits.
  - 1. Security Procedures: Refer to the Scope of Work Division 1, Section 4 Safety, Protection & Restoration and 01 5000 Temporary Facilities and Controls, for required security procedures to be followed while working at this building.
  - 2. Contractor Identification: All Contractors on site shall be easily identifiable and must wear clothing, name badges, hardhats, safety vests, or other visible identification or identifying article (approved by Owner) with employee's, laborer or staff member's company logo or company name.
- B. Use of Site: Limit use of premises to areas within the Contract limits indicated. Do not disturb portions of Project site beyond areas in which the Work is indicated.
  - 1. Limits: Confine construction operations to areas as indicated on drawings.
- C. Use of Parking Lot: Limited.
- D. Work Restrictions, General: Comply with restrictions on construction operations.
  - 1. Comply with limitations on use of public streets and with other requirements of authorities having jurisdiction.
- E. On-Site Work Hours: Work in the existing occupied buildings will start no earlier than 8:00am, and will be completed by 4:30pm. Hours for work performed outside of the building will be at the discretion of Owner's Representative.
  - 1. Early Morning Hours: As approved by Owner's representative.
  - 2. Hours for Utility Shutdowns: Notify Owner and all affected utility companies seventy-two (72) hours in advance of proposed shutdown.
  - 3. Contractor to notify residents of Work a minimum of forty-eight (48) hours prior to start of Work.
    - a. If Work progress or new work affects additional or a new set of residents, the Contractor must give a new notice of work to all affected residences a minimum of forty-eight (48) hours prior to start of Work.
  - 4. Hours for Core Drilling and other loud activities must comply with city of jurisdiction's noise codes.
- F. Nonsmoking Properties. All of King County Housing Authority properties are nonsmoking.

- G. Controlled Substances: Use of tobacco products and other controlled substances on Project site is not permitted.
- H. Employee Screening: Comply with Owner's requirements for drug and background screening of Contractor personnel working on Project site.
  - 1. Maintain list of approved screened personnel with Owner's representative.

## 1.11 SPECIFICATION FORMATS AND CONVENTIONS

- A. Specification Format: The Specifications are organized into Divisions and Sections using the 33-division format and CSI/CSC's "2010 Master Format" numbering system.
  - 1. Division 01: Sections in Division 01 govern the execution of the Work of all Sections in the Specifications.
- B. Specification Content: The Specifications use certain conventions for the style of language and the intended meaning of certain terms, words and phrases when used in particular situations. These conventions are as follows:
  - 1. Abbreviated Language: Language used in the Specifications and other Contract Documents is abbreviated. Words and meanings shall be interpreted as appropriate. Words implied, but not stated, shall be inferred as the sense requires. Singular words shall be interpreted as plural and plural words shall be interpreted as singular, where applicable, as the context of the Contract Documents indicates.
  - 2. Imperative mood and streamlined language are generally used in the Specifications. Requirements expressed in the imperative mood are to be performed by Contractor. Occasionally, the indicative or subjunctive mood may be used in the Section Text for clarity to describe responsibilities that must be fulfilled indirectly by Contractor or by others when so noted.
    - a. The words "shall," "shall be," or "shall comply with," depending on the context, are implied where a colon (:) is used within a sentence or phrase.

## 1.12 EXECUTION, CORRELATION AND INTENT – CONTRACT DOCUMENTS

- A. General: If there is a discrepancy between Scope of Work, Specifications and/or Drawings, the Scope of Work shall take precedence followed by the Specifications and lastly the drawings. Contact Owner immediately for clarification of conflicts, corrections and clarifications.
- PART 2 PRODUCTS (Not Used)
- PART 3 EXECUTION (Not Used)

# END OF SECTION 01 1000

# SECTION 01 2600 CONTRACT MODIFICATION PROCEDURES

### PART 1 GENERAL

## 1.1 RELATED DOCUMENTS

- A. Drawings and general provisions of the Contract, including General and Supplementary Conditions and other Division 01 Specification Sections, apply to this Section.
- 1.2 SUMMARY
  - A. Section includes administrative and procedural requirements for handling and processing Contract Modifications.
  - B. Related Sections:
    - 1. Division 01 Section "Product Requirements" for administrative procedures for handling requests for substitutions made after Contract award.
- 1.3 MINOR CHANGES IN THE WORK
  - A. Reference Article 7 in the General Conditions.

### 1.4 PROPOSAL REQUESTS

- A. The Contractor will have ten (10) calendar days from first notification to supply Owner with the information outlined in this section.
- B. Owner-Initiated Change Order Requests (COR): Contractor will issue a detailed description of:
  - 1. Proposed changes in the Work that may require adjustment to the Contract Sum or the Contract Time. If necessary, the description will include supplemental or revised Drawings and Specifications.
  - 2. Change Order Requests (COR) and Construction Change Directives (CCD) shall be initiated by the Owner, dated and sequentially numbered on Owner provided forms.
  - 3. CORs are not instructions either to stop Work in progress or to execute the proposed change.
  - 4. After receipt of COR, submit a quotation estimating cost adjustments to the Contract Sum and the Contract Time necessary to execute the change.
    - a. Provide a cost breakdown, including overhead and profit as a separate line item, and time extension request as provided for in Article 7 of The General Conditions.
    - b. Provide all necessary product information, specifications, etc. required to justify any Contractor requested changes.
  - 5. The allowed markup shall cover all indirect project costs, including but not limited to, the project Overhead, Profit and General Conditions
    - a. The Contractor shall be allowed a maximum of fourteen (14%) percent Overhead, Profit, and General Conditions, on the cost of craft labor,

equipment, small tools and materials for self-performed Change Order work.

- b. The Contractor shall be allowed a maximum of eight (8%) percent Overhead, Profit and General Conditions on the cost of craft labor, equipment, small tools and materials for Subcontractor Change Order work. The Contractor is not allowed to take profit on the profit of the Subcontractor as stated in form HUD-5370, section 29.
- c. A Subcontractor shall be allowed a maximum of fourteen (14%) percent of the cost of craft labor, equipment, materials and small tools for Overhead, Profit and General Conditions, for self-performed Change Order work.
- d. A Lower-Tier Subcontractor shall be allowed a maximum of fourteen (14%) percent of the cost of craft labor, equipment, materials and small tools for Overhead, Profit and General Conditions, for self-performed Change Order work.
- 6. Include a list of quantities of products required (or eliminated) their unit costs and a total amount of purchases and credits to be made. If requested, furnish survey data to substantiate quantities.
- 7. Indicate applicable taxes, delivery charges, equipment rental and amounts of trade discounts.
- 8. Include costs of labor and supervision directly attributable to the change.
- 9. Include an updated Contractor's Final Project Schedule that indicates the effect of the change, including but not limited to, changes in activity duration, start and finish times, and activity relationship. Use available total float before requesting an extension of the Contract Time.
  - a. Time extension requests must demonstrate the impact on the project Critical Path Schedule. See the General Conditions Article 15 and Section 01 3200 -Construction Progress Documentation.
- 10. Review all pricing provided by subcontractors and suppliers for accuracy and completeness. Verify that their scope of work is consistent with the requested change. Verify math is correct and that markup rates complies with the General Conditions.
- 11. After signing the Change Order Request or CCD, the Contractor shall return it to the Owner.
- 12. Quotation Form: Use forms acceptable to Owner.
- 13. After review of the Contractor's price, cost breakdown and requested time extension, if any, the Owner will submit for estimation and do one of the following:
  - a. Sign and route for approval.
  - b. Reject and resubmit to the Contractor for pricing correction.
  - c. Revise the Change Order Request or CCD and submit to the Contractor for repricing.
- 14. Prior to the Owner's acceptance of Change Order Requests, appropriate personnel shall also review the change requests.
- C. Contractor-Initiated Proposals: If latent or changed conditions require modifications to the Contract, Contractor may initiate a claim by submitting a request for a change to Owner.
  - 1. Include a statement outlining reasons for the change and the effect of the change on the Work. Provide a complete description of the proposed change. Indicate the effect of the proposed change on the Contract Sum and the Contract Time.

- 2. Provide a cost breakdown, including overhead and profit as a separate line item, and time extension request as provided for in Article 7 of the General Conditions.
- 3. Provide all necessary product information, specifications, etc. required to justify any Contractor requested changes.
- 4. Allowances for direct supervision, safety, small tools, overhead and profit are limited by the General Conditions, Article 7.1.1.
- 5. Include a list of quantities of products required (or eliminated), their unit costs and total amount of purchases and credits to be made. If requested, furnish survey data to substantiate quantities.
- 6. Indicate applicable taxes, delivery charges, equipment rental and amounts of trade discounts.
- 7. Include costs of labor and supervision directly attributable to the change.
- 8. Include an updated Contractor's Final Project Schedule that indicates the effect of the change, including but not limited to, changes in activity duration, start and finish times, and activity relationship. Use available total float before requesting an extension of the Contract Time.
  - a. Time extension requests must demonstrate the impact on the project Critical Path Schedule. See the General Conditions, and Section 01 3200-Construction Progress Documentation.
- 9. Comply with requirements in Division 01 Section "Product Requirements" if the proposed change requires substitution of one product or system for product or system specified.
- 10. Proposal Request Form: Use form acceptable to Owner.
- 11. After review of the Contractor's price, cost breakdown and requested time extension, if any, the Owner will submit for estimation and do one of the following:
  - a. Sign and send on for approval.
  - b. Reject and resubmit to the Contractor for pricing correction.
  - c. Revise the Change Order Request or CCD and submit to the Contractor for repricing.
- 12. Prior to the Owner's acceptance of Change Order Requests, appropriate personnel shall also review the change requests.

## 1.5 CONSTRUCTION CHANGE DIRECTIVE (CCD)

- A. The Contractor will have ten (10) calendar days from first notification to supply Owner with the information outlined in this section.
- B. Construction Change Directive: The Owner may issue a Field Authorization in accordance with provisions in Article 7, General Conditions. Construction Change Directive instructs Contractor to proceed with a change in the Work, for subsequent inclusion in a Change Order.
- C. Documentation: Maintain detailed records on a time and material basis of Work required by the CCD, with supporting documentation as required by CORs.
  - 1. After completion of change, submit an itemized account and supporting data necessary to substantiate cost and time adjustments to the Contract, consistent with Article 7 of the General Conditions of the Contract.

### 1.6 CHANGE ORDER PROCEDURES

- A. The Contractor will have ten (10) calendar days from first notification to supply Owner with the information outlined in this section.
- B. When approved and signed by the Owner, the Construction Change Directive will either be included in a Change Order Request (COR) to be charged against the Contract Allowance, or will be included in a formal Change Order, which will modify the Contract amount.
- PART 2 PRODUCTS (Not Used)
- PART 3 EXECUTION (Not Used)

## END OF SECTION 01 2600

# SECTION 01 2900 PAYMENT PROCEDURES

### PART 1 GENERAL

### 1.1 RELATED DOCUMENTS

A. Drawings and general provisions of the Contract, including General and Supplementary Conditions and other Division 01 Specification Sections, apply to this Section.

## 1.2 SUMMARY

A. This Section specifies administrative and procedural requirements necessary to prepare and process Applications for Payment.

### 1.3 DEFINITIONS

A. Schedule of Values: A statement furnished by Contractor allocating portions of the Contract Sum to various portions of the Work and used as the basis for reviewing Contractor's Applications for Payment.

### 1.4 SCHEDULE OF VALUES

- A. Coordination: Coordinate preparation of the Schedule of Values with preparation of Contractor's Master Project Schedule.
  - 1. Correlate line items in the Schedule of Values with other required administrative forms and schedules, including the following:
    - a. Application for Payment forms with Continuation Sheets.
    - b. Submittal Schedule.
  - 2. Submit the Schedule of Values to Owner at earliest possible date but no later than fourteen (14) calendar days after the date of bid opening.
  - 3. Sub-schedules: Where the Work is separated into phases requiring separately phased payments, provide sub-schedules showing values correlated with each phase of payment.
- B. Format and Content: Use the Project Documents as a guide to establish line items for the Schedule of Values. Lines items are based on Scope of Work and sequencing.
  - 1. Identification: Include the following Project identification on the Schedule of Values:
    - a. Project name and location.
    - b. Name of Owner.
    - c. Owner's contract number.
    - d. Contractor's name and address.
    - e. Date of submittal.
  - 2. Arrange the Schedule of Values in tabular form with separate columns to indicate the following for each item listed:

- a. Item #, including separate line for an Allowance (if applicable).
- b. Description of the Work.
- c. Total Dollar Value.
- d. Previous Application Amount.
- e. Dollar Amount Charged on Current Pay Application.
- f. Stored Materials.
- g. Total Complete and Stored.
  - 1) Percentage of the Contract Sum to nearest onehundredth percent, adjusted to total one hundred (100%) percent.
- h. Balance to Finish
- i. Retainage
- 3. Provide a breakdown of the Contract Sum in enough detail to facilitate continued evaluation of Applications for Payment and progress reports. Coordinate with the Project Documents. Provide several line items for principal subcontract amounts, where appropriate.
- 4. Round amounts to nearest one (1) cent; total shall equal the Contract Sum.
- 5. Provide a separate line item in the Schedule of Values for each part of the Work where Applications for Payment may include materials or equipment purchased or fabricated and stored, but not yet installed.
  - a. Differentiate between items stored on-site and items stored offsite. Include evidence of insurance or bonded warehousing per Article 9.3.2 AIA A201-2017 General Conditions.
- 6. Provide separate line items in the Schedule of Values for initial cost of materials, for each subsequent stage of completion, and for total installed value of that part of the Work.
- 7. Each item in the Schedule of Values and Applications for Payment shall be complete. Include total cost and proportionate share of general overhead and profit for each item.
  - a. Temporary facilities and other major cost items that are not direct cost of actual work-in-place may be shown either as separate line items in the Schedule of Values or distributed as general overhead expense, at Contractor's option.
- 8. Schedule Updating: Update and resubmit the Schedule of Values before the next Applications for Payment when Change Orders result in a change in the Contract Sum.

## 1.5 APPLICATIONS FOR PAYMENT

- A. Each Application for Payment shall be consistent with previous applications and payments as certified by Owner and paid for by Owner.
- B. Payment Application Times:
  - 1. The date for each progress payment is indicated in the Contract between Owner and Contractor.
  - 2. The period of construction Work covered by each Application for Payment is the period indicated in the Contract.
- C. Payment Application Forms:

- 1. Use Payment Application forms as provided by Owner for Applications for Payment.
- D. Application Preparation: Complete every entry on form. Notarize and execute by a person authorized to sign legal documents on behalf of Contractor. Owner will return incomplete applications without action.
  - 1. Entries shall match data on the Schedule of Values and Contractor's Final Project Schedule. Use updated schedules if revisions were made.
  - 2. Include amounts of Change Orders and Construction Change Directives issued before last day of construction period covered by application.
  - 3. Provide current Subcontractor List with each Application for Payment.
- E. Transmittal: Submit one (1) signed and notarized original Application for Payment to Owner by a method ensuring receipt within forty-eight (48) hours. The Application for Payment shall include intent to pay prevailing wages and a running spreadsheet that itemizes both the intent and affidavit of wages paid to date for each subcontractor.
  - 1. Transmit Application for Payment with a transmittal form listing attachments and recording appropriate information about the application.
- F. General Contractor Certification Upon Application For Payment: Refer to attached Exhibits in Contract.
- G. Initial Application for Payment: Administrative actions and submittals that must precede the first Application for Payment include the following:
  - 1. List of subcontractors. (Required at pre-construction conference.)
  - 2. Schedule of Values.
  - 3. Contractor's Final Project Schedule to be created in MS Project or equivalent format. (Required at pre-construction conference.)
  - 4. Certificates of insurance and insurance policies. (Required prior to contract award.)
  - 5. Performance and payment bonds. (Required prior to contract award.)
  - 6. Section 3 Work Plan, for projects whose contract value is five hundred thousand dollars (\$500,000) or higher.
  - 7. Intent to Pay Prevailing Wages must be filed with L&I.
  - 8. Contractor to provide Owner with initial Cash Flow Projections. Cash Flow Projection needs to reflect Work as detailed in Final Project Schedule.
- H. **All** Application for Payments will be reviewed for completion and correctness, including reasons outlined in A201-2017 General Conditions.
- I. Application for Payment at Substantial Completion: After Owner issues the Certificate of Substantial Completion, submit an Application for Payment showing one hundred (100%) percent completion for portion of the Work claimed as substantially complete.
  - 1. Include documentation supporting claim that the Work is substantially complete and a statement showing an accounting of changes to the Contract Sum.

- 2. This application shall reflect Certificates of Partial Substantial Completion issued previously for Owner occupancy of designated portions of the Work.
- J. Final Payment Application: Administrative actions and submittals that must precede or coincide with submittal of the final Application for Payment include the following (refer to Article 9.10 in AIA A201-2017 General Conditions:
  - 1. Completion of Project closeout requirements.
  - 2. Completion of Items specified.
  - 3. Ensure that unsettled claims will be settled.
  - 4. Ensure that incomplete Work is not accepted and will be completed without undue delay.
  - 5. Transmittal of required Project construction records to the Owner.
  - 6. Proof that fees and similar obligations were paid.
  - 7. Removal of temporary facilities and services.
  - 8. Removal of surplus materials, rubbish and similar elements.
  - 9. Operations and Maintenance Manuals
  - 10. Record Drawings (i.e. As-built drawings, redline drawings)
  - 11. Final Affidavits of Wages Paid filed with L&I.
- 1.6 SPECIAL PAYMENT REQUIREMENTS (Not Used)
- PART 2 PRODUCTS (Not Used)
- PART 3 EXECUTION (Not Used)

# END OF SECTION 01 2900

# SECTION 01 3100 PROJECT MANAGEMENT AND COORDINATION

## PART 1 GENERAL

### 1.1 RELATED DOCUMENTS

A. Drawings and general provisions of the Contract, including General and Supplementary Conditions and other Division 01 Specification Sections, apply to this Section.

## 1.2 SUMMARY

- A. This Section includes administrative provisions for coordinating construction operations on Project including, but not limited to, the following:
  - 1. General project coordination procedures.
  - 2. Coordination Drawings.
  - 3. Project meetings.
  - 4. Requests for Information (RFIs).
- B. See Division 01 Section "Execution" for procedures for coordinating general installation and field-engineering services, including establishment of benchmarks and control points.

#### 1.3 DEFINITIONS

A. RFI: Request from Contractor seeking interpretation or clarification of the Contract Document.

#### 1.4 COORDINATION

- A. Coordination: Contractor's Responsibility to coordinate construction operations included in different Sections of the Specifications to ensure efficient and orderly installation of each part of the Work. Coordinate construction operations, included in different Sections that depend on each other for proper installation, connection and operation.
  - 1. Schedule construction operations in sequence required to obtain the best results where installation of one part of the Work depends on installation of other components, before or after its own installation.
  - 2. Coordinate installation of different components with other contractors to ensure maximum accessibility for required maintenance, service and repair.
  - 3. Make adequate provisions to accommodate items scheduled for later installation.
- B. Administrative Procedures: Coordinate scheduling and timing of required administrative procedures with other construction activities and activities of other contractors to avoid conflicts and to ensure orderly progress of the Work. Such administrative activities include, but are not limited to, the following:
  - 1. Preparation of Contractor's Final Project Schedule.
  - 2. Preparation of the Schedule of Values.
  - 3. Installation and removal of temporary facilities and controls.
  - 4. Delivery and processing of submittals.
  - 5. Progress meetings.

- 6. Pre-installation conferences.
- 7. Project closeout activities.

### 1.5 PROJECT MEETINGS

- A. General: Contractor is responsible for scheduling and conducting meetings and conferences at Project site, unless otherwise indicated.
  - 1. Attendees: Inform participants, others who are involved and individuals whose presence is required, of date and time of each meeting. Notify Owner of scheduled meeting dates and times.
  - 2. Agenda: Prepare the meeting agenda. Distribute the agenda to all invited attendees.
  - 3. Minutes: Record significant discussions and agreements achieved. Distribute the meeting minutes to everyone concerned; send the electronic version of the meeting minutes to the Project Manager and the Project Engineer, within three (3) business days of the meeting.
- B. Pre-construction Conference: A pre-construction conference shall be scheduled before starting construction. Owner to hold the conference at Project site or another convenient location. Conduct the meeting to review responsibilities and personnel assignments.
  - 1. Attendees: Authorized representatives of Owner, Architect, and their consultants; Contractor and its superintendent; major subcontractors; suppliers; and other concerned parties shall attend the conference.
  - 2. Agenda: Owner to discuss items of significance that could affect progress, including the following:
    - a. Scope of Work.
    - b. Contract Start and End Dates.
    - c. Authority of Owner's Personnel.
    - d. Davis Bacon/Prevailing Wage Certified Payroll Reports/Labor Relations and Section 3.
    - e. Insurance Certificate, Endorsement and Performance and Payment Bonds.
    - f. General Requirements/Special Conditions.
    - g. Final Project Schedule, including Phasing.
    - h. Easements, Permits, Lines & Grades.
    - i. Contractor's Superintendent.
    - j. Subcontractor List.
    - k. Safety Plan (see attachment at end of this section).
    - 1. Tests, Samples and Observations.
    - m. Progress Meetings and Reports.
    - n. Applications and Certificates of Payment, and Retention.
    - o. Progress Payments.
    - p. Change Orders.
    - q. Warranty Requirements.
    - r. Submittals.
    - s. Temporary and Storage Facilities, Staging Areas and Jobsite Security.
    - t. Clean-up and Trash Removal.
    - u. Salvage of Materials and Spare Materials.
    - v. Record Drawings.
    - w. Substantial Completion, Final Payment and Retainage.
    - x. Recycling and Energy Conservation.

- y. Minutes: The Owner will record and distribute Pre-construction meeting minutes via email.
- C. Progress Meetings: The Contractor will conduct progress meetings at weekly intervals. (refer to Article 3.1.4 of General Conditions).
  - 1. Attendees: In addition to representatives of Owner and the Contractor, each subcontractor, supplier and other entity concerned with current progress or involved in planning, coordination, or performance of future activities shall be represented at these meetings. All participants at the conference shall be familiar with Project and authorized to conclude matters relating to the Work.
  - 2. Agenda: Review and correct or approve minutes of previous progress meeting. Review other items of significance that could affect progress. Include topics for discussion as appropriate to status of Project.
    - a. Contractor's Final Project Schedule: Review progress since the last meeting. Determine whether each activity is on time, ahead of schedule, or behind schedule, in relation to Contractor's Final Project Schedule. Determine how construction behind schedule will be expedited; secure commitments from parties involved to do so. Discuss whether schedule revisions are required to ensure that current and subsequent activities will be completed within the Contract Time.
      - 1) Contractor shall provide a short term look-ahead schedule for presentation and review at each progress meeting.
    - b. Review present and future needs of each entity present, including the following:
      - 1) Interface requirements.
      - 2) Sequence of operations.
      - 3) Status of submittals.
      - 4) Deliveries.
      - 5) Off-site fabrication.
      - 6) Access.
      - 7) Site utilization.
      - 8) Temporary facilities and controls.
      - 9) Work hours.
      - 10) Hazards and risks.
      - 11) Progress cleaning.
      - 12) Quality and work standards.
      - 13) Status of correction of deficient items.
      - 14) Field observations.
      - 15) RFIs.
      - 16) Status of proposal requests.
      - 17) Pending changes.
      - 18) Status of Change Orders.
      - 19) Pending claims and disputes.
      - 20) Documentation of information for payment requests.
      - 21) Safety
      - 22) Section 3 compliance and status
  - 3. Minutes: Contractor will record the meeting minutes.
  - 4. Reporting: Contractor will email the minutes to all concerned prior to the meeting and will distribute written copies of the minutes of the meeting to each party present and to parties who should have been present.
    - a. Schedule Updating: Revise Contractor's Two (2)-Week Look Ahead Schedule after each progress meeting. This schedule will be discussed in

each progress meeting. Issue revised schedule concurrently with the report of each meeting.

b. Contractor's weekly reports will consist of five (5) daily reports, each reflecting the preceding five (5) days. These reports will be sent electronically to the Owner on a schedule that will be determined at the Pre-Construction Meeting or at each progress meeting.

## 1.6 REQUESTS FOR INFORMATION (RFIs)

- A. Procedure: Immediately on discovery of the need for interpretation of the Contract Documents, and if not possible to request interpretation at Project meeting, prepare and submit an RFI in the form specified.
  - 1. RFIs generated from subcontractor or supplier of the Contractor must be routed through the General Contractor.
  - 2. Coordinate and submit RFIs in a prompt manner so as to avoid delays in Contractor's work or work of subcontractors.
  - 3. If a suggestion can be determined or derived at by the initiator of the RFI, it is required the suggestion be supplied with the submitted RFI. If no suggestion is given where one is possible, the RFI will be returned as incomplete.
- B. Content of the RFI: Include a detailed, legible description of item needing interpretation and the following:
  - 1. Project name and number.
  - 2. RFI Subject.
  - 3. Date.
  - 4. Name of Contractor.
  - 5. Name of Architect.
  - 6. RFI number, numbered sequentially.
  - 7. Specification Section number and title and related paragraphs, as appropriate.
  - 8. Drawing number and detail references, as appropriate.
  - 9. Field dimensions and conditions, as appropriate.
  - 10. Contractor's suggested solution(s). If Contractor's solution(s) impact the Contract Time or the Contract Sum, Contractor shall state impact in the RFI.
  - 11. Contractor's signature.
  - 12. Attachments: Include drawings, descriptions, measurements, photos, product data, shop drawings and other information necessary to fully describe items needing interpretation.
- C. Hard-Copy RFIs: Form established by Contractor's Project Management system.
  - 1. Identify each page of attachments with the RFI number and sequential page number.
- D. Owner's Action: Owner will review each RFI, determine action required and return it. Allow five (5) working days for Owner's acknowledgement of each RFI.
  - 1. The following RFIs will be returned without action:
    - a. Requests for approval of submittals.
    - b. Requests for approval of substitutions.
    - c. Requests for coordination information already indicated in the Contract Documents.
    - d. Requests for adjustments in the Contract Time or the Contract Sum.
    - e. Requests for interpretation of Owner's actions on submittals.
    - f. Incomplete RFIs or RFIs with numerous errors.

- 2. Owner's action may include a request for additional information, in which case Owner's time for response will start again.
- 3. Owner's action may include architect and/or engineer recommendation or approval of proposed solution.
- 4. Owner's action on RFIs that may result in a change to the Contract Time or the Contract Sum may be eligible for Contractor to submit Change Order Request according to General Conditions.
  - a. If Contractor believes the RFI response warrants change in the Contract Time or the Contract Sum, notify Owner in writing within five (5) days of receipt of the RFI response.
- E. On receipt of Owner's action, update the RFI log and immediately distribute the RFI response to affected parties. Review response and notify Owner within three (3) days if Contractor disagrees with response.
- F. Contractor RFI Log: Prepare, maintain and submit a tabular log of RFIs organized by the RFI number. Submit log weekly. Include the following:
  - 1. Project name.
  - 2. Name and address of Contractor.
  - 3. Name and address of Architect.
  - 4. RFI number including RFIs that were dropped and not submitted.
  - 5. RFI description.
  - 6. Date the RFI was submitted.
  - 7. Date Architect's response was received.
  - 8. Identification of related Minor Change in the Work, Construction Change Directive and Change Order Request, as appropriate.
- PART 2 PRODUCTS (Not Used)
- PART 3 EXECUTION (Not Used)

## GENERAL CONTRACTOR SITE SAFETY PLAN CHECKLIST

Instructions: Please indicate whether or not your Site Safety Plan contains the following provisions.

# **Contractors: Site Safety Plan Evaluation**

Yes	No	N/A		
[]	[]	[]	1.	Will your company have a written, established, supervised and enforced site safety plan for the project? ( <i>The site safety plan must be presented before starting work</i> )
[]	[]	[]	2.	Does the site safety plan include an orientation and weekly safety meetings that show your employees and other subcontractors what they need to know to perform their job assignments safely?
[]	[]	[]	3.	Does the site safety plan describe how and when to report on-the-job injuries?
[]	[]	[]	4.	Does the site safety plan identify on-site available 1st Aid / CPR trained personnel, readily accessible first-aid and and/or access to the nearest clinic or hospital on job site?
[]	[]	[]	5.	Does the site safety plan identify what to do in an emergency, including how to exit the workplace?
[]	[]	[]	6.	Does the site safety plan explain how employees and other subcontractors report unsafe conditions and practices?
[]	[]	[]	7.	Does the site safety plan describe the required personal protective equipment (PPE) and the proper use and care of the PPE?
[]	[]	[]	8.	Is there an on-site Haz-com Program that identifies hazardous materials (Asbestos, Lead) or chemicals including instruction about the safe use and storage?
[]	[]	[]	9.	Does the site safety plan identify the designated representative responsible for job-site Safety?
[]	[]	[]	10.	Does the site safety plan describe who is responsible for performing and recording regular periodic site reviews, and inspections for your employees and subcontractors?
[]	[]	[]	11.	Does the site safety plan describe programs related to housekeeping and jobsite safety?
[]	[]	[]	12.	Does the site safety plan include a job-site specific written fall protection plan covering potential falls hazards and protections?
[]	[]	[]	13.	Does the site safety plan describe electrical and or power generation controls?
[]	[]	[]	14.	Does the site safety plan have provisions for trenching /excavations and/or confined space?

Notes:

# SECTION 01 3200 CONSTRUCTION PROGRESS DOCUMENTATION

### PART 1 GENERAL

## 1.1 RELATED DOCUMENTS

A. Drawings and general provisions of the Contract, including General and Supplementary Conditions and other Division 01 Specification Sections, apply to this Section.

## 1.2 SUMMARY

- A. This Section includes administrative and procedural requirements for documenting the progress of construction during performance of the Work, including the following:
  - 1. Contractor's Final Project Schedule.
  - 2. Submittals Schedule (refer to Article 3.10.2 in General Conditions AIA A201-2017).
  - 3. Daily construction reports.

## 1.3 DEFINITIONS

- A. Activity: A discrete part of a project that can be identified for planning, scheduling, monitoring and controlling the construction project. Activities included in a Final Project Schedule consume time and resources.
  - 1. Critical activities are activities on the critical path. They must start and finish on the planned early start and finish times.
  - 2. Predecessor Activity: An activity that precedes another activity in the network.
  - 3. Successor Activity: An activity that follows another activity in the network.
- B. CPM: Critical Path Method, which is a method of planning and scheduling a construction project where activities are arranged based on activity relationships. Network calculations determine when activities can be performed and the critical path of Project.
- C. Critical Path: The longest connected chain of interdependent activities through the network schedule that establishes the minimum overall Project duration and contains no float.
- D. Float: The measure of leeway in starting and completing an activity.
  - 1. Float time is not for the exclusive use or benefit of either Owner or Contractor, but is a jointly owned, expiring Project resource available to both parties as needed to meet schedule milestones and Contract completion date.
- E. Fragnet: A partial or fragmentary network that breaks down activities into smaller activities for greater detail.
- F. Major Area: A story of construction, a separate building or a similar significant construction element.

## 1.4 SUBMITTALS

- A. Submittals Schedule: Submit one (1) electronic copy of schedule to the Owner. Arrange the following information in a tabular format
  - 1. Scheduled date for first submittal.
  - 2. Specification Section number and title.
  - 3. Submittal category (action or informational).
  - 4. Name of subcontractor (if applicable).
  - 5. Description of the Work covered.
  - 6. Scheduled date for Architect's final release or approval.
- B. Contractor's Final Project Schedule: Submit one (1) electronic copy and one (1) hard copy of initial schedule to the Owner. The hard copy should be large enough to show entire schedule for entire construction period.

## 1.5 COORDINATION

- A. Coordinate preparation and processing of schedules and reports with performance of construction activities and with scheduling and reporting of separate contractors.
- B. Coordinate Contractor's Final Project Schedule with the Schedule of Values, list of subcontracts, Submittals Schedule, progress reports, payment requests, and other required schedules and reports.
  - 1. Secure time commitments for performing critical elements of the Work from parties involved.
  - 2. Coordinate each construction activity in the network with other activities and schedule them in proper sequence.

## PART 2 PRODUCTS

- 2.1 SUBMITTALS SCHEDULE
  - A. Preparation: Submit a schedule of submittals to the Owner, arranged in chronological order by dates required by Final Project Schedule. Include time required for review, resubmittal, ordering, manufacturing, fabrication and delivery when establishing dates.
    - 1. Coordinate Submittals Schedule with list of subcontracts, the Schedule of Values, and Contractor's Final Project Schedule.
    - 2. Submit concurrently with the first complete submittal of Contractor's Final Project Schedule.
- 2.2 CONTRACTOR'S FINAL PROJECT SCHEDULE, GENERAL (refer to Article 3.10.1in the General Conditions AIA A201)
  - A. Contractor to provide a baseline, cost-loaded schedule in MS Project or Primavera to the Owner's Representative one (1) day **prior** to the weekly project meeting. Contractor is to update the schedule weekly.
  - B. Time Frame: Extend schedule from date established for commencement of the Work to date of Substantial Completion as set by the date of Notice to Proceed.

- 1. Contract completion date shall not be changed by submission of a schedule that shows an early completion date, unless specifically authorized by Change Order.
- C. Activities: Treat each story or separate area as a separate numbered activity for each principal element of the Work. Comply with the following:
  - 1. Activity Duration.
  - 2. Procurement Activities: Include procurement process activities for long lead items and major items as separate activities in schedule.
    - a. Procurement cycle activities include, but are not limited to, submittals, approvals, purchasing, fabrication and delivery.
  - 3. Submittal Review Time: Include review and resubmittal times indicated in Division 01 Section "Submittal Procedures" in schedule. Coordinate submittal review times in Contractor's Final Project Schedule with Submittals Schedule.
  - 4. Startup and Testing Time: Include not less than ten (10) days for startup and testing.
  - 5. Substantial Completion: Indicate completion in advance of date established for Substantial Completion, and allow time for Architect's administrative procedures necessary for certification of Substantial Completion.
- D. Constraints: Include constraints and work restrictions indicated in the Contract Documents and as follows in Final Project Schedule, and show how the sequence of the Work is affected.
  - 1. Phasing: Arrange list of activities on schedule by phase.
  - 2. Work by Owner: Include a separate activity for each portion of the Work performed by Owner.
  - 3. Work Restrictions: Show the effect of the following items on the Final Project Schedule:
    - a. Coordination with existing construction.
    - b. Limitations of continued occupancies.
    - c. Uninterruptible services.
    - d. Partial occupancy before Substantial Completion.
    - e. Use of premises restrictions.
    - f. Provisions for future construction.
    - g. Seasonal variations.
    - h. Environmental control.
  - 4. Work Stages: Indicate important stages of construction for each major portion of the Work.
- E. Milestones: Include milestones indicated in the Contract Documents in Final Project Schedule, including, but not limited to, the Notice to Proceed, Substantial Completion and Final Completion.
- F. Contract Modifications: For each proposed contract modification and concurrent with its submission, prepare a time-impact analysis using fragnets to demonstrate the effect of the proposed change on the overall project schedule.

## 2.3 CONTRACTOR'S FINAL PROJECT SCHEDULE (GANTT CHART)

- A. Gantt-Chart Schedule: Submit to the Owner a comprehensive, fully developed, horizontal Gantt-chart-type, Contractor's Final Project Schedule within fourteen (14) calendar days of date after Letter of Award. Base schedule on the Preliminary Construction Schedule and whatever updating and feedback was received since the start of Project. The Gantt-Chart Final Project Schedule can be either in MS Project or equivalent format.
- B. Preparation: Indicate each significant construction activity separately. Identify first workday of each week with a continuous vertical line.
  - 1. For construction activities that require three (3) months or longer to complete, indicate an estimated completion percentage in ten (10%) percent increments within time bar.

### PART 3 EXECUTION

## 3.1 CONTRACTOR'S FINAL PROJECT SCHEDULE

- A. Contractor's Final Project Schedule Updating: At two (2) week intervals, update schedule to reflect actual construction progress and activities. Issue schedule three (3) days before each regularly scheduled progress meeting.
  - 1. Revise schedule immediately after each meeting or other activity where revisions have been recognized or made. Issue updated schedule concurrently with the report of each such meeting.
  - 2. Include a report with updated schedule that indicates every change, including, but not limited to, changes in logic, durations, actual starts and finishes, and activity durations.
  - 3. As the Work progresses, indicate Actual Completion percentage for each activity.
- B. Distribution: Distribute electronic copies of approved schedule to Owner, separate contractors, testing and inspecting agencies, and other parties identified by Contractor with a need-to-know schedule responsibility.
  - 1. Post copies in Project meeting rooms and temporary field offices.
  - 2. When revisions are made, distribute updated schedules to the same parties and post in the same locations. Delete parties from distribution when they have completed their assigned portion of the Work and are no longer involved in performance of construction activities.

## END OF SECTION 01 3200

# SECTION 01 3300 SUBMITTAL PROCEDURES

### PART 1 GENERAL

## 1.1 RELATED DOCUMENTS

A. Drawings and general provisions of the Contract, including General and Supplementary Conditions and other Division 01 Specification Sections, apply to this Section.

### 1.2 SUMMARY

A. This Section includes administrative and procedural requirements for submitting Shop Drawings, Product Data, Samples and other submittals.

### B. Related Sections:

- 1. See Division 01 40 00 Section "Quality Requirements" for submitting test and inspection reports and for mockup requirements.
- 2. See Division 01 77 00 Section "Closeout Procedures" for submitting warranties.
- 3. See Division 01 78 39 Section "Project Record Documents" for submitting Record Drawings, Record Specifications, and Record Product Data.
- 4. See Division 01 78 23 Section "Operation and Maintenance Data" for submitting operation and maintenance manuals.

## 1.3 DEFINITIONS

- A. Action Submittals: Written and graphic information that requires Owner's responsive action.
- B. Informational Submittals: Written information that does not require Owner's responsive action. Submittals may be rejected for not complying with requirements.

## PART 2 PRODUCTS

#### 2.1 SUBMITTAL PROCEDURES

- A. General Submittal Procedure Requirements:
  - 1. Submit electronic submittals to Owner via email as PDF electronic files.
    - a. Owner will return annotated file. Annotate and retain one (1) copy of file as an electronic Project record document file.
- B. Coordination: Coordinate preparation and processing of submittals with performance of construction activities.
  - 1. Coordinate each submittal with fabrication, purchasing, testing, delivery, other submittals and related activities that require sequential activity.
  - 2. Coordinate transmittal of different types of submittals for related parts of the Work so processing will not be delayed because of need to review submittals concurrently for coordination.
    - a. Owner reserves the right to withhold action on a submittal requiring coordination with other submittals until related submittals are received.

- C. Processing Time: Allow enough time for submittal review, including time for resubmittals, as follows:
  - 1. Time for review shall commence on Owner's receipt of submittal. No extension of the Contract Time will be authorized because of failure to transmit submittals enough in advance of the Work to permit processing, including resubmittals.
  - 2. Initial Review: Allow five (5) working days for initial review of each submittal. Allow additional time if coordination with subsequent submittals is required. Owner will advise Contractor when a submittal being processed must be delayed for coordination.
  - 3. Intermediate Review: If intermediate submittal is necessary, process it in same manner as initial submittal.
  - 4. Resubmittal Review: Allow seven (7) working days for review of each resubmittal.
- D. Identification: Place a permanent label or title block on each submittal for identification.
  - 1. Indicate name of firm or entity that prepared each submittal on label or title block.
  - 2. Provide a space approximately **4 by 5 inches** on label or beside title block to record Contractor's review and approval markings and action taken by Owner.
  - 3. Include the following information on label for processing and recording action taken:
    - a. Project name.
    - b. Date.
    - c. Name and address of Architect (if applicable).
    - d. Name and address of Contractor.
    - e. Name and address of subcontractor.
    - f. Name and address of supplier.
    - g. Name of manufacturer.
    - h. Submittal number or other unique identifier, including revision identifier.
      - 1) Submittal number shall use consecutively numbered submittals (001, 002, etc), followed by the Specification Section number, followed by a sequential number indicating version (e.g., 001-13 3300-0).
      - 2) Example: 001 01 1300 0
        - a) 001: Consecutively numbered submittals
        - b) 01 1300: Specification Section
        - c) 0: Version of submittal (0 = original submittal; 1 = first resubmittal; 2 = 2nd resubmittal; etc.)
    - i. Number and title of appropriate Specification Section.
    - j. Drawing number and detail references, as appropriate.
    - k. Location(s) where product is to be installed, as appropriate.
    - 1. Other necessary identification.
- E. Deviations: Highlight, encircle or otherwise specifically identify deviations from the Contract Documents on submittals.
  - 1. Substitution Requests.

- F. Additional Copies: Unless additional copies are required for final submittal, and unless Owner observes noncompliance with provisions in the Contract Documents, initial submittal may serve as final submittal.
  - 1. Additional copies submitted for maintenance manuals will not be marked with action taken and will be returned.
- G. Transmittal: Package each submittal individually and appropriately for transmittal and handling. Transmit each submittal using a transmittal form. Owner will return submittals, without review, received from sources other than Contractor.
  - 1. Include Contractor's certification stating that information submitted complies with requirements of the Contract Documents.
- H. Resubmittals: Make resubmittals in same form and number of copies as initial submittal.
  - 1. Note date and content of previous submittal.
  - 2. Note date and content of revision in label or title block and clearly indicate extent of revision.
  - 3. Resubmit submittals until they are marked "Make Corrections Noted" or "No Exceptions Taken".
- I. Distribution: Furnish copies of final submittals to manufacturers, subcontractors, suppliers, fabricators, installers and others as necessary for performance of construction activities. Show distribution on transmittal forms.
  - 1. Use for Construction: Use only final submittals with mark indicating "Make Corrections Noted" or "No Exceptions Taken".

## 2.2 CONTRACTOR'S USE OF ARCHITECT'S CAD FILES

- A. General: At Contractor's written request, copies of Architect's CAD files will be provided to Contractor for Contractor's use in connection with Project, subject to the following conditions:
  - 1. Release of CADD information will be restricted to the following categories:
    - a. Architectural floor plans.
    - b. Site plan.
    - c. Reflected ceiling plans.
    - d. Exterior elevations.
    - e. Stair sections.
  - 2. The CADD database will contain only the background information; the sheet numbers, sheet titles, room names and numbers, reference symbols, and other similar data will not be included.
  - 3. The CADD database will be generated on PC hardware with Autodesk AutoCAD software. Architect has the capability to develop CADD output to meet capabilities of all major platforms and major media types.
  - 4. When requesting CADD databases, specify the output form required.

## PART 3 PRODUCTS

## 3.1 ACTION SUBMITTALS

A. General: Prepare and submit to Owner, Action Submittals required by individual Specification Sections.

- B. Electronic Submittals: Identify and incorporate information in each electronic submittal file as follows:
  - 1. Assemble complete submittal package into a single indexed file incorporating submittal requirements of a single Specification Section and transmittal form with links enabling navigation to each item.
  - 2. Name file with submittal number or other unique identifier, including revision identifier.
    - a. File name shall use project identifier and Specification Section number followed by a decimal point and then a sequential number (e.g., LNHS-061000.01). Resubmittals shall include an alphabetic suffix after another decimal point (e.g., LNHS-061000.01.A).
  - 3. Provide means for insertion to permanently record Contractor's review and approval markings and action taken by Owner.
  - 4. Transmittal Form for Electronic Submittals: Use electronic form acceptable to Owner, containing the following information:
    - a. Project name.
    - b. Date.
    - c. Name and address of Architect.
    - d. Name of Construction Manager.
    - e. Name of Contractor.
    - f. Name of firm or entity that prepared submittal.
    - g. Names of subcontractor, manufacturer, and supplier.
    - h. Category and type of submittal.
    - i. Submittal purpose and description.
    - j. Specification Section number and title.
    - k. Specification paragraph number or drawing designation and generic name for each of multiple items.
    - 1. Drawing number and detail references, as appropriate.
    - m. Location(s) where product is to be installed, as appropriate.
    - n. Related physical samples submitted directly.
    - o. Indication of full or partial submittal.
    - p. Transmittal number, numbered consecutively.
    - q. Submittal and transmittal distribution record.
    - r. Other necessary identification.
    - s. Remarks.
  - 5. Metadata: Include the following information as keywords in the electronic submittal file metadata:
    - a. Project name.
    - b. Number and title of appropriate Specification Section.
    - c. Manufacturer name.
    - d. Product name.
- C. Product Data: Collect information into a single submittal for each element of construction and type of product or equipment.
  - 1. If information must be specially prepared for submittal because standard printed data are not suitable for use, submit as Shop Drawings, not as Product Data.
  - 2. Mark each copy of each submittal to show which products and options are applicable.
  - 3. Include the following information, as applicable:
    - a. Manufacturer's written recommendations.
    - b. Manufacturer's product specifications.

- c. Manufacturer's installation instructions.
- d. Manufacturer's catalog cuts.
- e. Wiring diagrams showing factory-installed wiring.
- f. Printed performance curves.
- g. Operational range diagrams.
- h. Compliance with specified referenced standards.
- i. Testing by recognized testing agency.
- 4. Number of Copies: Submit to Owner, four (4) copies of Product Data, unless otherwise indicated. Owner will return two (2) copies. Mark up and retain one (1) returned copy as a Project Record Document.
- D. Shop Drawings: Prepare Project-specific information, drawn accurately to scale. Do not base Shop Drawings on reproductions of the Contract Documents or standard printed data, unless submittal of Architect's CAD Drawings is otherwise permitted.
  - 1. Preparation: Fully illustrate requirements in the Contract Documents. Include the following information, as applicable:
    - a. Dimensions.
    - b. Identification of products.
    - c. Fabrication and installation drawings.
    - d. Roughing-in and setting diagrams.
    - e. Wiring diagrams showing field-installed wiring, including power, signal, and control wiring.
    - f. Shop-work manufacturing instructions.
    - g. Templates and patterns.
    - h. Schedules.
    - i. Notation of coordination requirements.
    - j. Notation of dimensions established by field measurement.
    - k. Relationship to adjoining construction clearly indicated.
    - 1. Seal and signature of professional engineer if specified.
    - m. Wiring Diagrams: Differentiate between manufacturer-installed and field-installed wiring.
  - 2. Sheet Size: Except for templates, patterns and similar full-size drawings, submit to Owner, Shop Drawings on sheets at least 8-1/2 by 11 inches but no larger than 36 by 48 inches.
  - 3. Number of Copies: Submit to Owner, a minimum of three (3) opaque (bond) copies of each submittal. Submit additional copies as required for each consultant. Owner will return two (2) copies. At the sole discretion of the Owner electronic copies may be acceptable.
- E. Samples: Submit to Owner, Samples for review of kind, color, pattern, and texture for a check of these characteristics with other elements and for a comparison of these characteristics between submittal and actual component as delivered and installed.
  - 1. Transmit Samples that contain multiple, related components such as accessories together in one submittal package.
  - 2. Identification: Attach label on unexposed side of Samples that includes the following:
    - a. Generic description of Sample.
    - b. Product name and name of manufacturer.
    - c. Sample source.
    - d. Number and title of appropriate Specification Section.

- 3. Disposition: Maintain sets of approved Samples at Project site, available for quality control comparisons throughout the course of construction activity. Sample sets may be used to determine final acceptance of construction associated with each set.
- 4. Samples for Initial Selection: Submit manufacturer's color charts consisting of units or sections of units showing the full range of colors, textures and patterns available.
  - a. Number of Samples: Submit one (1) full set of available choices where color, pattern, texture or similar characteristics are required to be selected from manufacturer's product line. Owner will return submittal with options selected.
- 5. Samples for Verification: Submit full-size units or Samples of size indicated, prepared from same material to be used for the Work, cured and finished in manner specified, and physically identical with material or product proposed for use, and that show full range of color and texture variations expected. Samples include, but are not limited to, the following: partial sections of manufactured or fabricated components; small cuts or containers of materials; complete units of repetitively used materials; swatches showing color, texture and pattern; color range sets; and components used for independent testing and inspection.
  - a. Number of Samples: Submit three (3) sets of Samples. Owner will retain two (2) Sample sets; remainder will be returned.
- F. Product Schedule or List: As required in individual Specification Sections, prepare a written summary indicating types of products required for the Work and their intended location.
  - 1. Number of Copies: Submit a minimum of three (3) copies of product schedule or list, unless otherwise indicated. Submit additional copies for each consultant required to review the submittal. Owner will return two (2) copies.
- G. Submittals Schedule: Comply with requirements specified in the General Conditions of the Contract and Owner-Contractor Contract.
- H. Application for Payment: Comply with requirements specified in the Owner-Contractor Contract.
- I. Schedule of Values: Comply with requirements specified in the Owner-Contractor Contract. If needed, combine subcontract list in paragraph below with product list above. Subcontract list is required by General Conditions to be submitted as soon as practical after award of the Contract.
- J. Subcontract List: Prepare a written summary identifying individuals or firms proposed for each portion of the Work, including those who are to furnish products or equipment fabricated to a special design.
  - 1. Number of Copies: Submit electronically to Owner, one (1) copy of subcontractor list, unless otherwise indicated.

## 3.2 INFORMATIONAL SUBMITTALS

A. General: Prepare and submit Informational Submittals required by other Specification Sections.

- 1. Number of Copies: Submit to Owner, two (2) copies of each submittal, unless otherwise indicated. Owner will not return copies.
- 2. Certificates and Certifications: Provide a notarized statement that includes signature of entity responsible for preparing certification. Certificates and certifications shall be signed by an officer or other individual authorized to sign documents on behalf of that entity.
- 3. Test and Inspection Reports: Comply with requirements specified in Division 01 40 Section "Quality Requirements."
- B. Coordination Drawings: Comply with requirements specified in Division 01 31 00 Section "Project Management and Coordination."
- C. Contractor's Final Project Schedule: Comply with requirements specified in the General Conditions of the Contract, and Owner-Contractor Contract.
- D. Qualification Data: Prepare written information that demonstrates capabilities and experience of firm or person. Include lists of completed projects with project names and addresses, names and addresses of architects and Owners, and other information specified.
- E. Welding Certificates: Prepare written certification that welding procedures and personnel comply with requirements in the Contract Documents. Submit record of Welding Procedure Specification (WPS) and Procedure Qualification Record (PQR) on AWS forms. Include names of firms and personnel certified.
- F. Installer Certificates: Prepare written statements on manufacturer's letterhead certifying that Installer complies with requirements in the Contract Documents and, where required, is authorized by manufacturer for this specific Project.
- G. Manufacturer Certificates: Prepare written statements on manufacturer's letterhead certifying that manufacturer complies with requirements in the Contract Documents. Include evidence of manufacturing experience where required.
- H. Product Certificates: Prepare written statements on manufacturer's letterhead certifying that product complies with requirements in the Contract Documents.
- I. Material Certificates: Prepare written statements on manufacturer's letterhead certifying that material complies with requirements in the Contract Documents.
- J. Material Test Reports: Prepare reports written by a qualified testing agency, on testing agency's standard form, indicating and interpreting test results of material for compliance with requirements in the Contract Documents.
- K. Product Test Reports: Prepare written reports indicating current product produced by manufacturer complies with requirements in the Contract Documents. Base reports on evaluation of tests performed by manufacturer and witnessed by a qualified testing agency, or on comprehensive tests performed by a qualified testing agency.
- L. Research/Evaluation Reports: Prepare written evidence, from a model code organization acceptable to authorities having jurisdiction, that product complies with building code in effect for Project.

- M. Pre-construction Test Reports: Prepare reports written by a qualified testing agency, on testing agency's standard form, indicating and interpreting results of tests performed before installation of product, for compliance with performance requirements in the Contract Documents.
- N. Compatibility Test Reports: Prepare reports written by a qualified testing agency, on testing agency's standard form, indicating and interpreting results of compatibility tests performed before installation of product. Include written recommendations for primers and substrate preparation needed for adhesion.
- O. Field Test Reports: Prepare reports written by a qualified testing agency, on testing agency's standard form, indicating and interpreting results of field tests performed either during installation of product or after product is installed in its final location, for compliance with requirements in the Contract Documents.
- P. Maintenance Data: Prepare written and graphic instructions and procedures for operation and normal maintenance of products and equipment. Comply with requirements specified in Division 01 78 23 Section "Operation and Maintenance Data."
- Q. Design Data: Prepare written and graphic information, including, but not limited to, performance and design criteria, list of applicable codes and regulations, and calculations. Include list of assumptions and other performance and design criteria and a summary of loads. Include load diagrams if applicable. Provide name and version of software, if any, used for calculations. Include page numbers.
- R. Manufacturer's Instructions: Prepare written or published information that documents manufacturer's recommendations, guidelines, and procedures for installing or operating a product or equipment. Include name of product and name, address and telephone number of manufacturer.
- S. Manufacturer's Field Reports: Prepare written information documenting factoryauthorized service representative's tests and inspections. Include the following, as applicable:
  - 1. Statement on condition of substrates and their acceptability for installation of product.
  - 2. Summary of installation procedures being followed, whether they comply with requirements and, if not, what corrective action was taken.
  - 3. Results of operational and other tests and a statement of whether observed performance complies with requirements.
- T. Insurance Certificates and Bonds: Prepare written information indicating current status of insurance or bonding coverage. Include name of entity covered by insurance or bond, limits of coverage, amounts of deductibles, if any, and term of the coverage.
- U. Material Safety Data Sheets (MSDSs): Submit information directly to Owner.
  - 1. Architect will not review submittals that include MSDSs and will return them for resubmittal.

## 3.3 DELEGATED DESIGN

- A. Performance and Design Criteria: Where professional design services or certifications by a design professional are specifically required of Contractor by the Contract Documents, provide products and systems complying with specific performance and design criteria indicated.
  - 1. If criteria indicated are not sufficient to perform services or certification required, submit a written request for additional information to Owner.
- B. Delegated-Design Submittal: In addition to Shop Drawings, Product Data, and other required submittals, electronically submit three (3) copies of a statement, signed and sealed by the responsible design professional, for each product and system specifically assigned to Contractor to be designed or certified by a design professional.
  - 1. Indicate that products and systems comply with performance and design criteria in the Contract Documents. Include list of codes, loads, and other factors used in performing these services.
  - 2. If submittal has a wet stamp, then send three (3) hard copies, with the wet stamp to Owner for approval. Owner will return one (1) copy to Contractor.

## PART 4 EXECUTION

- 4.1 CONTRACTOR'S REVIEW
  - A. Review each submittal and check for coordination with other Work of the Contract and for compliance with the Contract Documents. Note corrections and field dimensions.
- 4.2 OWNER'S ACTION
  - A. Action Submittals: Owner will review each submittal, make marks to indicate corrections or modifications required, and return it. Owner will stamp each submittal with an action stamp and will mark stamp appropriately to indicate action taken.
  - B. Informational Submittals: Owner will review each submittal and will not return it, or will return it if it does not comply with requirements. Owner will forward each submittal to appropriate party.
  - C. Partial submittals are not acceptable, will be considered nonresponsive, and will be returned without review.
  - D. Submittals not required by the Contract Documents may not be reviewed and may be discarded.

## SECTION 01 4000 QUALITY REQUIREMENTS

#### PART 1 GENERAL

## 1.1 RELATED DOCUMENTS

A. Drawings and general provisions of the Contract, including General and Supplementary Conditions and other Division 01 Specification Sections, apply to this Section.

#### 1.2 SUMMARY

- A. This Section includes administrative and procedural requirements for quality assurance and quality control.
- B. Testing and inspecting services are required to verify compliance with requirements specified or indicated. These services do not relieve Contractor of responsibility for compliance with the Contract Document requirements.
  - 1. Specified tests, inspections and related actions do not limit Contractor's other quality assurance and quality-control procedures that facilitate compliance with the Contract Document requirements.
  - 2. Requirements for Contractor to provide quality-assurance and quality-control services required by Architect, Owner, or authorities having jurisdiction are not limited by provisions of this Section.
- C. See Divisions 02 through 33 Sections for specific test and inspection requirements, if applicable. Not all Divisions will be used.

## 1.3 DEFINITIONS

- A. Quality-Assurance Services: Activities, actions and procedures performed before and during execution of the Work to guard against defects and deficiencies and substantiate that proposed construction will comply with requirements.
- B. Quality-Control Services: Tests, inspections, procedures and related actions during and after execution of the Work to evaluate that actual products incorporated into the Work and completed construction comply with requirements. Services do not include contract enforcement activities performed by Owner.
- C. Mockups: Full-size, physical assemblies that are constructed on-site. Mockups are used to verify selections made under sample submittals, to demonstrate aesthetic effects and, where indicated, qualities of materials and execution, and to review construction, coordination, testing or operation; they are not Samples. Approved mockups establish the standard by which the Work will be judged.
- D. Pre-construction Testing: Tests and inspections that are performed specifically for the Project before products and materials are incorporated into the Work to verify performance or compliance with specified criteria.

- E. Product Testing: Tests and inspections that are performed by an NRTL, an NVLAP, or a testing agency qualified to conduct product testing and acceptable to authorities having jurisdiction, to establish product performance and compliance with industry standards.
- F. Source Quality-Control Testing: Tests and inspections that are performed at the source, i.e., plant, mill, factory or shop.
- G. Field Quality-Control Testing: Tests and inspections that are performed on-site for installation of the Work and for completed Work.
- H. Testing Agency: An entity engaged to perform specific tests, inspections or both. Testing laboratory shall mean the same as testing agency.
- I. Installer/Applicator/Erector: Contractor or another entity engaged by Contractor as an employee, Subcontractor, or Lower Tier Subcontractor, to perform a particular construction operation, including installation, erection, application and similar operations.
  - 1. Using a term such as "carpentry" does not imply that certain construction activities must be performed by accredited or unionized individuals of a corresponding generic name, such as "carpenter." It also does not imply that requirements specified apply exclusively to tradespeople of the corresponding generic name.
- J. Experienced: When used with an entity, "experienced" means having successfully completed a minimum of two (2) previous projects similar in size and scope to this Project; being familiar with special requirements indicated; and having complied with requirements of authorities having jurisdiction.

## 1.4 CONFLICTING REQUIREMENTS

- A. General: If compliance with two (2) or more standards is specified and the standards establish different or conflicting requirements for minimum quantities or quality levels, comply with the most stringent requirement. Refer uncertainties and requirements that are different, but apparently equal, to Owner for a decision before proceeding.
- B. Minimum Quantity or Quality Levels: The quantity or quality level shown or specified shall be the minimum provided or performed. The actual installation may comply exactly with the minimum quantity or quality specified, or it may exceed the minimum within reasonable limits. To comply with these requirements, indicated numeric values are minimum or maximum, as appropriate, for the context of requirements. Refer uncertainties to Owner for a decision before proceeding.

## 1.5 TESTING SUBMITTALS

- A. Qualification Data: For testing agencies, as prescribed by Contract, but not provided by Owner shall demonstrate their capabilities and experience. Include proof of qualifications in the form of a recent report on the inspection of the testing agency by a recognized authority.
- B. Reports: Prepare and electronically submit to the Owner certified written reports that include the following:
  - 1. Date of issue.

- 2. Project title and number.
- 3. Name, address and telephone number of testing agency.
- 4. Dates and locations of samples and tests or inspections.
- 5. Names of individuals making tests and inspections.
- 6. Description of the Work and test and inspection method.
- 7. Identification of product and Specification Section.
- 8. Complete test or inspection data.
- 9. Test and inspection results and an interpretation of test results.
- 10. Record of temperature and weather conditions at time of sample taking and testing and inspecting.
- 11. Comments or professional opinion on whether tested or inspected Work complies with the Contract Document requirements.
- 12. Name and signature of laboratory inspector.
- 13. Recommendations on re-testing and re-inspecting.
- C. Permits, Licenses and Certificates: For Owner's records, submit copies of permits, licenses, certifications, inspection reports, releases, jurisdictional settlements, notices, receipts for fee payments, judgments, correspondence, records and similar documents, established for compliance with standards and regulations bearing on performance of the Work.

#### 1.6 QUALITY ASSURANCE

- A. General: Qualifications paragraphs in this Article establish the minimum qualification levels required; individual Specification Sections specify additional requirements.
- B. Installer Qualifications: A firm or individual experienced in installing, erecting, or assembling work similar in material, design and extent to that indicated for this Project, whose work has resulted in construction with a record of successful in-service performance.
- C. Manufacturer Qualifications: A firm experienced in manufacturing products or systems similar to those indicated for this Project and with a record of successful in-service performance, as well as sufficient production capacity to produce required units.
- D. Fabricator Qualifications: A firm experienced in producing products similar to those indicated for this Project and with a record of successful in-service performance, as well as sufficient production capacity to produce required units.
- E. Professional Engineer Qualifications: A professional engineer who is legally qualified to practice in jurisdiction where Project is located and who is experienced in providing engineering services of the kind indicated. Engineering services are defined as those performed for installations of the system, assembly or product that is similar to those indicated for this Project in material, design and extent.
- F. Specialists: Certain sections of the Specifications require that specific construction activities shall be performed by entities who are recognized experts in those operations. Specialists shall satisfy qualification requirements indicated and shall be engaged for the activities indicated.
  - 1. Requirement for specialists shall not supersede building codes and regulations governing the Work.

- G. Testing Agency Qualifications: An NRTL, an NVLAP, or an independent agency with the experience and capability to conduct testing and inspecting indicated, as documented according to ASTM E 548; and with additional qualifications specified in individual Sections; and where required by authorities having jurisdiction, that is acceptable to authorities.
  - 1. NRTL: A nationally recognized testing laboratory according to 29 CFR 1910.7.
  - 2. NVLAP: A testing agency accredited according to NIST's National Voluntary Laboratory Accreditation Program.
- H. Factory-Authorized Service Representative Qualifications: An authorized representative of manufacturer who is trained and approved by manufacturer to inspect installation of manufacturer's products that are similar in material, design and extent to those indicated for this Project.
- I. Mockups: Before installing portions of the Work requiring mockups, build mockups for each form of construction and finish required to comply with the following requirements, using materials indicated for the completed Work:
  - 1. Build mockups in location and of size indicated or, if not indicated, as directed by Owner.
  - 2. Notify Owner seven (7) calendar days in advance of dates and times when mockups will be constructed.
  - 3. Demonstrate the proposed range of aesthetic effects and workmanship.
  - 4. Obtain Owner's approval of mockups before starting work, fabrication or construction.
  - 5. Maintain mockups during construction in an undisturbed condition as a standard for judging the completed Work.
  - 6. Demolish and remove mockups when directed, unless otherwise indicated.
- J. Laboratory Mockups: Comply with requirements of pre-construction testing and those specified in individual Sections in Divisions 02 through 33.

## 1.7 QUALITY CONTROL

- A. Owner Responsibilities: Where quality-control services are indicated as Owner's responsibility, Owner will engage a qualified testing agency to perform these services.
  - 1. Owner will furnish Contractor with names, addresses and telephone numbers of testing agencies engaged and a description of types of testing and inspecting they are engaged to perform.
  - 2. Costs for retesting and re-inspecting construction that replaces or is necessitated by work that failed to comply with the Contract Documents will be charged to Contractor.
- B. Tests and inspections not explicitly assigned to Owner are Contractor's responsibility. Unless otherwise indicated, provide quality-control services specified and those required by authorities having jurisdiction. Perform quality-control services required of Contractor by authorities having jurisdiction, whether specified or not.
  - 1. Where services are indicated as Contractor's responsibility, engage a qualified testing agency to perform these quality-control services.
    - a. Contractor shall not employ same entity engaged by Owner, unless agreed to in writing by Owner.

- 2. Notify testing agencies at least twenty-four 24 hours in advance of time when Work that requires testing or inspecting will be performed.
- 3. Where quality-control services are indicated as Contractor's responsibility, electronically submit a certified written report, in duplicate, of each quality-control service to the Owner.
- 4. Testing and inspecting requested by Contractor and not required by the Contract Documents are Contractor's responsibility.
- 5. Submit additional copies of each written report directly to authorities having jurisdiction, when they so direct.
- C. Manufacturer's Field Services: Where indicated, engage a factory-authorized service representative to inspect field-assembled components and equipment installation, including service connections. Report results in writing as specified in Division 01 33 00 Section "Submittal Procedures."
- D. Re-testing/Re-inspecting: Regardless of whether original tests or inspections were Contractor's responsibility, provide quality-control services, including re-testing and reinspecting, for construction that replaced Work that failed to comply with the Contract Documents.
- E. Testing Agency Responsibilities: Cooperate with Owner and Contractor in performance of duties. Provide qualified personnel to perform required tests and inspections.
  - 1. Notify Owner and Contractor promptly of irregularities or deficiencies observed in the Work during performance of its services.
  - 2. Determine the location from which test samples will be taken and in which onsite tests will be conducted.
  - 3. Conduct and interpret tests and inspections and state in each report whether tested and inspected work complies with or deviates from requirements.
  - 4. Electronically submit to the Owner a certified written report, in duplicate, of each test, inspection and similar quality-control service through Contractor.
  - 5. Do not release, revoke, alter, or increase the Contract Document requirements or approve or accept any portion of the Work.
  - 6. Do not perform any duties of Contractor.
- F. Associated Services: Cooperate with agencies performing required tests, inspections and similar quality-control services, and provide reasonable auxiliary services as requested. Notify agency sufficiently in advance of operations to permit assignment of personnel. Provide the following:
  - 1. Access to the Work.
  - 2. Incidental labor and facilities necessary to facilitate tests and inspections.
  - 3. Adequate quantities of representative samples of materials that require testing and inspecting. Assist agency in obtaining samples.
  - 4. Facilities for storage and field curing of test samples.
  - 5. Delivery of samples to testing agencies.
  - 6. Preliminary design mix proposed for use for material mixes that require control by testing agency.
  - 7. Security and protection for samples and for testing and inspecting equipment at Project site.

- G. Coordination: Coordinate sequence of activities to accommodate required qualityassurance and quality-control services with a minimum of delay and to avoid necessity of removing and replacing construction to accommodate testing and inspecting.
  - 1. Schedule times for tests, inspections, obtaining samples and similar activities.

## 1.8 SPECIAL TESTS AND INSPECTIONS

- A. Special Tests and Inspections: Owner will engage a qualified special inspector to conduct special tests and inspections required by authorities having jurisdiction as the responsibility of Owner, and as follows:
  - 1. Verifying that manufacturer maintains detailed fabrication and quality-control procedures and reviewing the completeness and adequacy of those procedures to perform the Work.
  - 2. Notifying Owner and Contractor promptly of irregularities and deficiencies observed in the Work during performance of its services.
  - 3. Submitting a certified written report of each test, inspection, and similar qualitycontrol service to Owner with copy to Contractor and to authorities having jurisdiction.
  - 4. Electronically submitting to the Owner a final report of special tests and inspections, which includes a list of unresolved deficiencies, at Substantial Completion.
  - 5. Interpreting tests and inspections and stating in each report whether tested and inspected work complies with or deviates from the Contract Documents.
  - 6. Re-testing and re-inspecting corrected work.
- PART 2 PRODUCTS (Not Used)
- PART 3 EXECUTION

## 3.1 REPAIR AND PROTECTION

- A. General: On completion of testing, inspecting, sample taking and similar services, repair damaged construction and restore substrates and finishes.
  - 1. Provide materials and comply with installation requirements specified in other Specification Sections. Restore patched areas and extend restoration into adjoining areas with durable seams that are as invisible as possible.
  - 2. Comply with the Contract Document requirements for Division 01 73 29 Section "Cutting and Patching."
- B. Protect construction exposed by or for quality-control service activities.
- C. Repair and protection are Contractor's responsibility, regardless of the assignment of responsibility for quality-control services.

## SECTION 01 5000 TEMPORARY FACILITIES AND CONTROLS

#### PART 1 GENERAL

## 1.1 RELATED DOCUMENTS

A. Drawings and general provisions of the Contract, including General and Supplementary Conditions and other Division 01 73 00 Specification Sections, apply to this Section.

#### 1.2 SUMMARY

- A. This Section includes requirements for temporary utilities, support facilities, and security and protection facilities.
- B. See Division 01 Section "Execution" for progress cleaning requirements.
- C. See Divisions 02 through 33 Sections for temporary heat, ventilation, and humidity requirements for products in those Sections. Not all Sections will be used

#### 1.3 DEFINITIONS

A. Permanent Enclosure: As determined by Architect, permanent or temporary roofing is complete, insulated and weathertight; exterior walls are insulated and weathertight; and all openings are closed with permanent construction or substantial temporary closures.

#### 1.4 USE CHARGES

- A. General: Cost or use charges for temporary facilities shall be included in the Contract Sum. Allow other entities to use temporary services and facilities without cost, including, but not limited to, Owner's construction forces, Architect, testing agencies and authorities having jurisdiction.
- B. Water Service from Existing System: Water from Owner's existing water system is available for use with approval of Owner's Representative. Provide connections and extensions of services as required for construction operations. Contractor must notify Owner forty-eight (48) hours before use of water service.
- C. Electric Power Service from Existing System: Contractor is responsible for supplying power service and distribution as required for construction operations, unless other arrangements are made with approval of Owner's Representative.

## 1.5 QUALITY ASSURANCE

A. Electric Service: Comply with NECA, NEMA, and UL standards and regulations for temporary electric service. Install service to comply with NFPA 70.

## 1.6 PROJECT CONDITIONS

- A. Temporary Use of Existing Permanent Facilities: Contractor shall assume responsibility for operation, maintenance and protection of each existing permanent service during its use as a construction facility before Owner's acceptance, regardless of previously assigned responsibilities.
- B. Conditions of Use: The following conditions apply to use of temporary services and existing facilities by all parties engaged in the Work:
  - 1. Keep temporary services and existing facilities clean and neat.
  - 2. Relocate temporary services as required by progress of the Work.
  - 3. Provide temporary keys and lock cores throughout duration of Contractor's occupancy of Owner's space. Contractor to provide Owner's Representative with temporary construction keys matching construction cores installed for access.
    - a. When Contractor is given keys to KCHA property, Contractor will claim responsibility for the keys by signing for keys acquired. If Contractor loses keys, Contractor is responsible for rekeying all locks associated with lost key. Contractor is responsible for returning keys back to Owner's Representative when Work is completed.

## PART 2 PRODUCTS

## 2.1 TEMPORARY FACILITIES

- A. Field Offices, General: Prefabricated or mobile units with serviceable finishes, temperature controls and foundations adequate for normal loading.
- B. Storage and Fabrication Sheds: Provide sheds sized, furnished and equipped to accommodate materials and equipment for construction operations.
- C. Contractor is responsible for security of Temporary Facilities.

## 2.2 EQUIPMENT

- A. Fire Extinguishers: Portable, UL rated; with class and extinguishing agent as required by locations and classes of fire exposures.
- B. HVAC Equipment: Unless Owner authorizes use of permanent HVAC system, provide vented, self-contained, liquid-propane-gas or fuel-oil heaters with individual space thermostatic control.
  - 1. Use of gasoline-burning space heaters, open-flame heaters or salamander-type heating units is prohibited.
  - 2. Heating Units: Listed and labeled for type of fuel being consumed, by a testing agency acceptable to authorities having jurisdiction, and marked for intended use.
  - 3. Permanent HVAC System: If Owner authorizes use of permanent HVAC system for temporary use during construction, provide filter with MERV of 13 at each return air grille in system and remove and replace at end of construction.
- C. Self-Contained Toilet Units: Single-occupant units of chemical, aerated re-circulation, or combustion type; vented; fully-enclosed with a glass-fiber-reinforced polyester shell or similar nonabsorbent material.

- D. Drinking-Water Fixtures: Containerized, tap-dispenser, bottled-water, drinking-water units, including paper cup supply.
  - 1. Where power is accessible, provide electric water coolers to maintain dispensed water temperature at 45 to 55 degrees F.
- E. Electrical Outlets: Properly configured, NEMA-polarized outlets to prevent insertion of 110-to-120-V plugs into higher-voltage outlets; equipped with ground-fault circuit interrupters, reset button and pilot light.
- F. Power Distribution System Circuits: Where permitted, and overhead and exposed for surveillance, wiring circuits, not exceeding 125-V AC, 20-A rating, and lighting circuits may be nonmetallic sheathed cable.

## PART 3 EXECUTION

#### 3.1 INSTALLATION, GENERAL

- A. With Owner's approval, locate facilities where they will serve Project adequately and result in minimum interference with performance of the Work. Relocate and modify facilities as required by progress of the Work.
- B. Provide each facility ready for use when needed to avoid delay. Do not remove until facilities are no longer needed or are replaced by authorized use of completed permanent facilities.

## 3.2 TEMPORARY UTILITY INSTALLATION

- A. General: Install temporary service or connect to existing service.
  - 1. Arrange with utility company, Owner, and existing users for time when service can be interrupted, if necessary, to make connections for temporary services. Provide Owner with seventy-two (72) hour notice if disturbance is to occur to site staff or residents.
- B. Water Service: Connect to Owner's existing water service facilities. Clean and maintain water service facilities in a condition acceptable to Owner. At Substantial Completion, restore these facilities to condition existing before initial use.
- C. Sanitary Facilities: Provide temporary toilets, wash facilities and drinking water for use by construction personnel. Comply with requirements of authorities having jurisdiction for type, number, location, operation and maintenance of fixtures and facilities.
  - 1. Toilets: Use of Owner's existing toilet facilities will be permitted with Owner's approval, as long as facilities are cleaned and maintained daily. At Substantial Completion, restore these facilities to condition existing before initial use.
- D. Heating and Cooling: Provide temporary heating and cooling required by construction activities for curing or drying of completed installations or for protecting installed construction from adverse effects of low temperatures or high humidity. Select equipment that will not have a harmful effect on completed installations or elements being installed.

- 1. Maintain a minimum temperature of 50 degrees F in permanently enclosed portions of building for normal construction activities, and 65 degrees F for finishing activities and areas where finished Work has been installed.
- 2. Isolation of Work Areas in Occupied Facilities: Prevent dust, fumes and odors from entering occupied areas.
- E. Ventilation and Humidity Control: Provide temporary ventilation required by construction activities for curing or drying of completed installations or for protecting installed construction from adverse effects of high humidity. Select equipment that will not have a harmful effect on completed installations or elements being installed. Coordinate ventilation requirements to produce ambient condition required and minimize energy consumption.
- F. Electric Power Service: Provide electric power service and distribution system of sufficient size, capacity, and power characteristics required for construction operations.
  - 1. Connect temporary service to Owner's existing power source, as directed by Owner after receiving approval by Owner's Representative.
- G. Lighting: Provide temporary lighting with local switching that provides adequate illumination for construction operations, observations, inspections and traffic conditions.
  - 1. Install and operate temporary lighting that fulfills security and protection requirements without operating entire system.

## 3.3 SUPPORT FACILITIES INSTALLATION

- A. Waste Disposal Facilities: Provide waste-collection containers in sizes adequate to handle waste from construction operations. Comply with requirements of authorities having jurisdiction. Comply with Division 01 73 00 Section "Execution" for progress cleaning requirements. Contractor shall not use Owner's waste receptacles for any disposal.
- B. Parking: Use designated areas of Owner's existing parking areas for construction personnel upon Owner's approval.

## 3.4 SECURITY AND PROTECTION FACILITIES INSTALLATION

- A. Protection of Existing Facilities: Protect existing vegetation, equipment, structures, utilities and other improvements at Project site and on adjacent properties, except those indicated to be removed or altered. Repair damage to existing facilities.
- B. Environmental Protection: Provide protection, operate temporary facilities and conduct construction in ways and by methods that comply with environmental regulations and that minimize possible air, waterway and subsoil contamination or pollution or other undesirable effects.
- C. Security Enclosure and Lockup: Install substantial temporary enclosure around partially completed areas of construction. Provide lockable entrances to prevent unauthorized entrance, vandalism, theft and similar violations of security.
- D. Barricades, Warning Signs, and Lights: Comply with Owner's instructions for erecting structurally adequate barricades, including warning signs and lighting.

- E. Temporary Egress: Maintain temporary egress from existing occupied facilities as indicated and as required by Owner.
- F. Temporary Enclosures: Provide temporary enclosures for protection of construction, in progress and completed, from exposure, foul weather, other construction operations and similar activities. Provide temporary weathertight enclosure for building exterior.
  - 1. Where heating or cooling is needed and permanent enclosure is not complete, insulate temporary enclosures.
- G. Temporary Partitions: Provide floor-to-ceiling dustproof partitions to limit dust and dirt migration and to separate areas occupied by tenants from fumes and noise.
  - 1. Construct dustproof partitions with two (2) layers of 6-mil polyethylene sheet on each side. Overlap and tape full length of joints.
  - 2. Where fire-resistance-rated temporary partitions are indicated or are required by authorities having jurisdiction, construct partitions according to the rated assemblies.
  - 3. Seal joints and perimeter.
  - 4. Protect air-handling equipment.
  - 5. Provide walk-off mats at each entrance through temporary partition.
  - 6. Dust Control/Air handlers
- H. Temporary Fire Protection: Install and maintain temporary fire-protection facilities of types needed to protect against reasonably predictable and controllable fire losses. Comply with NFPA 241.
  - 1. Prohibit smoking on Owner's property.
  - 2. Supervise welding operations, combustion-type temporary heating units and similar sources of fire ignition according to requirements of authorities having jurisdiction.

## 3.5 OPERATION, TERMINATION AND REMOVAL

- A. Supervision: Enforce strict discipline in use of temporary facilities. To minimize waste and abuse, limit availability of temporary facilities to essential and intended uses.
- B. Maintenance: Maintain facilities in good operating condition until removal.
  - 1. Maintain operation of temporary enclosures, heating, cooling, humidity control, ventilation and similar facilities on a twenty-four (24) hour basis where required to achieve indicated results and to avoid possibility of damage.
- C. Temporary Facility Changeover: Do not change over from using temporary security and protection facilities to permanent facilities until Substantial Completion.
- D. Termination and Removal: Remove each temporary facility when need for its service has ended, when it has been replaced by authorized use of a permanent facility or no later than Substantial Completion. Complete or, if necessary, restore permanent construction that may have been delayed because of interference with temporary facility. Repair damaged Work, clean exposed surfaces and replace construction that cannot be satisfactorily repaired.
  - 1. Materials and facilities that constitute temporary facilities are property of Contractor. Owner reserves right to take possession of Project identification signs.

2. At Substantial Completion, clean and renovate permanent facilities used during construction period. Comply with final cleaning requirements specified in Division 01 77 00 Section "Closeout Procedures."

## SECTION 01 6000 PRODUCT REQUIREMENTS

#### PART 1 GENERAL

## 1.1 RELATED DOCUMENTS

A. Drawings and general provisions of the Contract, including General and Supplementary Conditions and other Division 01 Specification Sections, apply to this Section.

#### 1.2 SUMMARY

- A. This Section includes administrative and procedural requirements for selection of products for use in Project; product delivery, storage and handling; manufacturers' standard warranties on products; special warranties; product substitutions; and comparable products.
- B. See Division 01 77 00 Section "Closeout Procedures" for submitting warranties for Contract closeout.
- C. See Divisions 02 through 33 Sections for specific requirements for warranties on products and installations specified to be warranted. Not all Sections will be used.

#### 1.3 DEFINITIONS

- A. Products: Items purchased for incorporating into the Work, whether purchased for Project or taken from previously purchased stock. The term "product" includes the terms "material," "equipment," "system," and terms of similar intent.
  - 1. Named Products: Items identified by manufacturer's product name, including make or model number or other designation shown or listed in manufacturer's published product literature that is current as of date of the Contract Documents.
  - 2. New Products: Items that have not previously been incorporated into another project or facility, except that products consisting of recycled-content materials are allowed, unless explicitly stated otherwise. Products salvaged or recycled from other projects are not considered new products.
  - 3. Comparable Product: Product that is demonstrated and approved through submittal process, or where indicated as a product substitution, to have the indicated qualities related to type, function, dimension, in-service performance, physical properties, appearance and other characteristics that equal or exceed those of specified product.
- B. Substitutions: Changes in products, materials, equipment and methods of construction from those required by the Contract Documents and proposed by Contractor.
- C. Basis-of-Design Product Specification: Where a specific manufacturer's product is named and accompanied by the words "basis of design," including make or model number or other designation, to establish the significant qualities related to type, function, dimension, in-service performance, physical properties, appearance and other characteristics for purposes of evaluating comparable products of other named manufacturers.

## 1.4 SUBMITTALS

- A. Substitution Requests: Electronically submit three (3) copies of each request for consideration to the Owner. Identify product or fabrication or installation method to be replaced. Include Specification Section number and title and Drawing numbers and titles.
  - 1. Documentation: Show compliance with requirements for substitutions and the following, as applicable:
    - a. Statement indicating why specified material or product cannot be provided.
    - b. Coordination information, including a list of changes or modifications needed to other parts of the Work and to construction performed by Owner and separate contractors, which will be necessary to accommodate proposed substitution.
    - c. Detailed comparison of significant qualities of proposed substitution with those of the Work specified. Significant qualities may include attributes such as performance, weight, size, durability, visual effect and specific features and requirements indicated.
    - d. Product Data, including drawings and descriptions of products and fabrication and installation procedures.
    - e. Samples, where applicable or requested.
    - f. List of similar installations for completed projects with project names and addresses and the names and addresses of Architects and Owners.
    - g. Material test reports from a qualified testing agency indicating and interpreting test results for compliance with requirements indicated.
    - h. Research/evaluation reports evidencing compliance with building code in effect for Project, from a model code organization acceptable to authorities having jurisdiction.
    - i. Detailed comparison of Contractor's Final Project Schedule using proposed substitution with products specified for the Work, including effect on the overall Contract Time. If specified product or method of construction cannot be provided within the Contract Time, include letter from manufacturer, on manufacturer's letterhead, stating lack of availability or delays in delivery.
    - j. Cost information, including a proposal of change, if any, in the Contract Sum.
    - k. Contractor's certification that proposed substitution complies with requirements in the Contract Documents and is appropriate for applications indicated.
    - 1. Contractor's waiver of rights to additional payment or time that may subsequently become necessary because of failure of proposed substitution to produce indicated results.
  - Owner's Action: If necessary, the Owner will request additional information or documentation for evaluation within five (5) calendar days of receipt of a request for substitution. Owner will notify Contractor of acceptance or rejection of proposed substitution within ten (10) calendar days of receipt of request, or five (5) calendar days of receipt of additional information or documentation, whichever is later.
    - a. Form of Acceptance: Signed and Approved Substitution Request Form.

B. Basis-of-Design Product Specification Submittal: Comply with requirements in Division 01 Section "Submittal Procedures." Show compliance with requirements.

## 1.5 QUALITY ASSURANCE

A. Compatibility of Options: If Contractor is given option of selecting between two (2) or more products for use on Project, product selected shall be compatible with products previously selected, even if previously selected products were also options.

#### 1.6 PRODUCT DELIVERY, STORAGE, AND HANDLING

- A. Deliver, store and handle products using means and methods that will prevent damage, deterioration and loss, including theft. Comply with manufacturer's written instructions.
- B. Delivery and Handling:
  - 1. Schedule delivery to minimize long-term storage at Project site and to prevent overcrowding of construction spaces.
  - 2. Coordinate delivery with installation time to ensure minimum holding time for items that are flammable, hazardous, easily damaged or sensitive to deterioration, theft and other losses.
  - 3. Deliver products to Project site in an undamaged condition in manufacturer's original sealed container or other packaging system, complete with labels and instructions for handling, storing, unpacking, protecting and installing.
  - 4. Inspect products on delivery to ensure compliance with the Contract Documents and to ensure that products are undamaged and properly protected.
- C. Storage:
  - 1. Store products to allow for inspection and measurement of quantity or counting of units.
  - 2. Store materials in a manner that will not endanger Project structure.
  - 3. Store products that are subject to damage by the elements, under cover in a weathertight enclosure above ground, with ventilation adequate to prevent condensation.
  - 4. Store cementitious products and materials on elevated platforms.
  - 5. Store foam plastic from exposure to sunlight, except to extent necessary for period of installation and concealment.
  - 6. Comply with product manufacturer's written instructions for temperature, humidity, ventilation and weather-protection requirements for storage.
  - 7. Protect stored products from damage and liquids from freezing.

#### 1.7 PRODUCT WARRANTIES

- A. Warranties specified in other Sections shall be in addition to, and run concurrent with, other warranties required by the Contract Documents. Manufacturer's disclaimers and limitations on product warranties do not relieve Contractor of obligations under requirements of the Contract Documents.
  - 1. Manufacturer's Warranty: Pre-printed written warranty published by individual manufacturer for a particular product and specifically endorsed by manufacturer to Owner.

- 2. Special Warranty: Written warranty required by or incorporated into the Contract Documents, either to extend time limit provided by manufacturer's warranty or to provide more rights for Owner.
- B. Special Warranties: Prepare a written document that contains appropriate terms and identification, ready for execution. Electronically submit a draft for approval before final execution to the Owner.
  - 1. Manufacturer's Standard Form: Modified to include Project-specific information and properly executed.
  - 2. Specified Form: When specified forms are included with the Specifications, prepare a written document using appropriate form properly executed.
  - 3. Refer to Divisions 2 through 33 Sections for specific content requirements and particular requirements for submitting special warranties. Not all Sections will be used.
- C. Submittal Time: Comply with requirements in Division 01 Section "Closeout Procedures."
- PART 2 PRODUCTS

## 2.1 PRODUCT SELECTION PROCEDURES

- A. General Product Requirements: Provide products that comply with the Contract Documents, that are undamaged and, unless otherwise indicated, that are new at time of installation.
  - 1. Provide products complete with accessories, trim, finish, fasteners and other items needed for a complete installation and indicated use and effect.
  - 2. Standard Products: If available, and unless custom products or nonstandard options are specified, provide standard products of types that have been produced and used successfully in similar situations on other projects.
  - 3. Owner reserves the right to limit selection to products with warranties not in conflict with requirements of the Contract Documents.
  - 4. Where products are accompanied by the term "as selected," Owner will make selection.
  - 5. Where products are accompanied by the term "match sample," sample to be matched is Owner's.
  - 6. Descriptive, performance and reference standard requirements in the Specifications establish "salient characteristics" of products.
- B. Product Selection Procedures:
  - 1. Products: Where Specifications include a list of names of both products and manufacturers, provide one (1) of the products listed or equal product that complies with requirements.
  - 2. Manufacturers: Where Specifications include a list of manufacturers' names, provide a product by one (1) of the manufacturers listed or equal manufacturer that complies with requirements.
  - 3. Available Products: Where Specifications include a list of names of both products and manufacturers, provide one (1) of the products listed, or a equal product. Comply with provisions in Part 2 "Product Substitutions" Article for consideration of an unnamed "or Equal" product.

- 4. Available Manufacturers: Where Specifications include a list of manufacturers, provide a product by one (1) of the manufacturers listed, or an unnamed manufacturer, that complies with requirements. Comply with provisions in Part 2 "Product Substitutions" Article for consideration of an unnamed manufacturer.
- 5. Product Options: Where Specifications indicate that sizes, profiles and dimensional requirements on Drawings are based on a specific product or system, provide the specified product or system. Comply with provisions in Part 2 "Product Substitutions" Article for consideration of an unnamed product or system.
- 6. Basis-of-Design Product: Where Specifications name a product and include a list of manufacturers, provide the specified product or a comparable product by one (1) of the other named manufacturers. Drawings and Specifications indicate sizes, profiles, dimensions and other characteristics that are based on the product named. Comply with provisions in Part 2 "Product Substitutions" Article for consideration of an unnamed product by the other named manufacturers.
- 7. Visual Matching Specification: Where Specifications require matching an established Sample, select a product that complies with requirements and matches Owner's sample. Owner's decision will be final on whether a proposed product matches.
  - a. If no product available within specified category matches and complies with other specified requirements, comply with provisions in Part 2 "Product Substitutions" Article for proposal of product.
- 8. Visual Selection Specification: Where Specifications include the phrase "as selected from manufacturer's colors, patterns and textures" or a similar phrase, select a product that complies with other specified requirements.
  - a. Standard Range: Where Specifications include the phrase "standard range of colors, patterns, textures" or similar phrase, Owner will select color, pattern, density or texture from manufacturer's product line that does not include premium items.
  - b. Full Range: Where Specifications include the phrase "full range of colors, patterns, textures" or similar phrase, Owner will select color, pattern, density or texture from manufacturer's product line that includes both standard and premium items.

## 2.2 PRODUCT SUBSTITUTIONS

- A. Timing: Owner will consider requests for substitutions if received within sixty (60) days after the Notice to Proceed. Requests received after that time may be considered or rejected at discretion of Owner.
- B. Conditions: Owner will consider Contractor's request for substitution when the following conditions are satisfied. If the following conditions are not satisfied, Owner will return requests without action, except to record noncompliance with these requirements:
  - 1. Requested substitution offers Owner a substantial advantage in cost, time, energy conservation, or other considerations, after deducting additional responsibilities Owner must assume. Owner's additional responsibilities may include compensation to Architect for redesign and evaluation services, increased cost of other construction by Owner and similar considerations.
  - 2. Requested substitution does not require extensive revisions to the Contract Documents.

- 3. Requested substitution is consistent with the Contract Documents and will produce indicated results.
- 4. Substitution request is fully documented and properly submitted.
- 5. Requested substitution will not adversely affect Contractor's Final Project Schedule.
- 6. Requested substitution has received necessary approvals of authorities having jurisdiction.
- 7. Requested substitution is compatible with other portions of the Work.
- 8. Requested substitution has been coordinated with other portions of the Work.
- 9. Requested substitution provides specified warranty.

PART 3 EXECUTION (Not Used)

## SECTION 01 7300 EXECUTION

## PART 1 GENERAL

## 1.1 RELATED DOCUMENTS

A. Drawings and general provisions of the Contract, including General and Supplementary Conditions and other Division 01 Specification Sections, apply to this Section.

## 1.2 SUMMARY

- A. This Section includes general procedural requirements governing execution of the Work including, but not limited to, the following:
  - 1. Construction layout.
  - 2. General installation of products.
  - 3. Progress cleaning.
  - 4. Starting and adjusting.
  - 5. Protection of installed construction.
  - 6. Correction of the Work.
- B. See Division 01 Section "Closeout Procedures" for submitting final property survey with Project Record Documents, recording of Owner-accepted deviations from indicated lines and levels, and final cleaning.

## 1.3 SUBMITTALS

- A. Not Applicable
- PART 2 PRODUCTS (Not Used)
- PART 3 EXECUTION
- 3.1 EXAMINATION
  - A. Existing Conditions: The existence and location of site improvements, utilities and other construction indicated as existing are not guaranteed. Before beginning work, investigate and verify the existence and location of mechanical and electrical systems and other construction affecting the Work. Notify Owner of any discrepancies between plans and actual conditions on site.
    - 1. Before construction, verify the location and points of connection of utility services.
  - B. Acceptance of Conditions: Examine substrates, areas and conditions, with Installer or Applicator and Owner present where indicated, for compliance with requirements for installation tolerances and other conditions affecting performance. Record observations.
    - 1. Verify compatibility with and suitability of substrates, including compatibility with existing finishes or primers.

- 2. Examine roughing-in for mechanical and electrical systems to verify actual locations of connections before equipment and fixture installation.
- 3. Examine walls, floors and roofs for suitable conditions where products and systems are to be installed.
- 4. Proceed with installation only after unsatisfactory conditions have been corrected and approved by Owner. Proceeding with the Work indicates acceptance of surfaces and conditions.

## 3.2 PREPARATION

- A. Field Measurements: Take field measurements as required to fit the Work properly. Recheck measurements before installing each product. Where portions of the Work are indicated to fit to other construction, verify dimensions of other construction by field measurements before fabrication. Coordinate fabrication schedule with construction progress to avoid delaying the Work.
- B. Space Requirements: Verify space requirements and dimensions of items shown diagrammatically on Drawings.
- C. Review of Contract Documents and Field Conditions: Immediately on discovery of the need for clarification of the Contract Documents, submit a request for information to Owner, per Section 01 3100.
  - 1. It is the Contractor's responsibility to coordinate between the various Contract Documents, including the Drawings and Specifications, with neither superseding the other. In the event of conflicts or discrepancies among the Contract Documents, it is the Contractor's responsibility to seek clarification.
  - 2. Where conflicts and/or omissions have not been brought to the attention of the Owner, it is understood that the Contractor has made provisions in the bid for the most costly material or methods.

## 3.3 CONSTRUCTION LAYOUT

- A. Verification: Before proceeding to lay out the Work, verify layout information shown on Drawings, in relation to the property survey and existing benchmarks. If discrepancies are discovered, notify Owner promptly.
- B. General: Engage experienced layout engineers to lay out the Work using accepted surveying practices.
  - 1. Establish dimensions within tolerances indicated. Do not scale Drawings to obtain required dimensions.
  - 2. Inform installers of lines and levels to which they must comply.
  - 3. Check the location, level and plumb, of every major element as the Work progresses.
  - 4. Notify Owner when deviations from required lines and levels exceed allowable tolerances.

## 3.4 FIELD ENGINEERING

A. Reference Points: Locate existing permanent benchmarks, control points and similar reference points before beginning the Work. Preserve and protect permanent benchmarks and control points during construction operations.

## 3.5 INSTALLATION

- A. General: Locate the Work and components of the Work accurately, in correct alignment and elevation, as indicated.
  - 1. Make vertical work plumb and make horizontal work level.
  - 2. Where space is limited, install components to maximize space available for maintenance and ease of removal for replacement.
  - 3. Conceal pipes, ducts and wiring in finished areas unless otherwise indicated.
  - 4. Install materials in lengths that produce the minimum amount of joints.
- B. Comply with manufacturer's written instructions and recommendations for installing products in applications indicated.
- C. Install products at the time and under conditions that will ensure the best possible results. Maintain conditions required for product performance until Substantial Completion.
- D. Conduct construction operations so no part of the Work is subjected to damaging operations or loading in excess of that expected during normal conditions of occupancy.
- E. Tools and Equipment: Do not use tools or equipment that produces harmful noise and dust levels. Refer to Dust Control in the Scope of Work.
- F. Templates: Obtain and distribute to the parties involved templates for work specified to be factory prepared and field installed. Check Shop Drawings of other work to confirm that adequate provisions are made for locating and installing products to comply with indicated requirements.
- G. Attachments: Provide blocking and attachment plates, anchors and fasteners of adequate size and number to securely anchor each component in place, accurately located and aligned with other portions of the Work. Where size and type of attachments are not indicated, verify size and type required for load conditions.
  - 1. Mounting Heights: Where mounting heights are not indicated, mount components at heights directed by Owner.
  - 2. Allow for building movement, including thermal expansion and contraction.
  - 3. Coordinate installation of anchorages. Furnish setting drawings, templates and directions for installing anchorages, including sleeves, concrete inserts, anchor bolts, and items with integral anchors, that are to be embedded in concrete or masonry. Deliver such items to Project site in time for installation.
- H. Joints: Make joints of uniform width. Where joint locations in exposed work are not indicated, submit proposed joint layout, for Owner's approval. Fit exposed connections together to form hairline joints.
  - 1. Use weather cuts, miters, back caulk as needed. Use lengths that minimize joints.
- I. Hazardous Materials: Use products, cleaners, and installation materials that are not considered hazardous.
  - 1. If required, Contractor must submit MSDS for all products to be used onsite to Owner for approval. Owner shall have seven (7) calendar days to review and approve/disapprove of the product.

2. If required, Contractor must submit a weekly schedule detailing when and where approved products will be used on an hour-by-hour basis. This schedule must be submitted by 9:00 AM on Wednesday of the week prior to the scheduled work week.

#### 3.6 PROGRESS CLEANING

- A. General: Clean Project site and work areas daily, including common areas. Coordinate progress cleaning for joint-use areas where more than one installer has worked. Enforce requirements strictly. Dispose of materials lawfully in compliance with Section 01 7419 "Construction Waste Management and Disposal."
  - 1. Comply with requirements in NFPA 241 for removal of combustible waste materials and debris.
  - 2. Do not hold materials more than seven (7) calendar days during normal weather or three (3) calendar days if the temperature is expected to rise above 80 degrees F.
  - 3. Containerize hazardous and unsanitary waste materials separately from other waste. Mark containers appropriately and dispose of legally, according to regulations.
  - 4. Do not use Owner receptacles.
  - 5. Recycle as outlined in Waste Management Plan in Section 01 7419.
- B. Site: Maintain Project site free of waste materials and debris.
- C. Work Areas: Clean areas where work is in progress to the level of cleanliness necessary for proper execution of the Work.
  - 1. Remove liquid spills promptly.
  - 2. Where dust would impair proper execution of the Work, broom-clean or vacuum the entire work area, as appropriate.
- D. Installed Work: Keep installed work clean. Clean installed surfaces according to written instructions of manufacturer or fabricator of product installed, using only cleaning materials specifically recommended. If specific cleaning materials are not recommended, use cleaning materials that are not hazardous to health or property and that will not damage exposed surfaces.
- E. Concealed Spaces: Remove debris from concealed spaces before enclosing the space.
- F. Exposed Surfaces in Finished Areas: Clean exposed surfaces and protect as necessary to ensure freedom from damage and deterioration at time of Substantial Completion.
- G. Waste Disposal: Burying or burning waste materials on-site will not be permitted. Washing waste materials down sewers or into waterways will not be permitted.
- H. During handling and installation, clean and protect construction in progress and adjoining materials already in place. Apply protective covering where required to ensure protection from damage or deterioration at Substantial Completion.
- I. Clean and provide maintenance on completed construction as frequently as necessary through the remainder of the construction period. Adjust and lubricate operable components to ensure operability without damaging effects.

J. Limiting Exposures: Supervise construction operations to assure that no part of the construction, completed or in progress, is subject to harmful, dangerous, damaging or otherwise deleterious exposure during the construction period.

## 3.7 STARTING AND ADJUSTING

- A. Start equipment and operating components to confirm proper operation. Remove malfunctioning units, replace with new units and re-test.
- B. Adjust operating components for proper operation without binding. Adjust equipment for proper operation.
- C. Test each piece of equipment to verify proper operation. Test and adjust controls and safeties. Replace damaged and malfunctioning controls and equipment.
- D. Manufacturer's Field Service: If a factory-authorized service representative is required to inspect field-assembled components and equipment installation, comply with qualification requirements in Division 01 04 00 Section "Quality Requirements."

## 3.8 PROTECTION OF INSTALLED CONSTRUCTION

- A. Provide final protection and maintain conditions that ensure installed Work is without damage or deterioration at time of Substantial Completion.
- B. Comply with manufacturer's written instructions for temperature and relative humidity.
- 3.9 CORRECTION OF THE WORK
  - A. Repair or remove and replace defective construction. Restore damaged substrates and finishes. Comply with requirements in Division 01 73 29 Section "Cutting and Patching."
    - 1. Repairing includes replacing defective parts, refinishing damaged surfaces, touching up with matching materials and properly adjusting operating equipment.
  - B. Restore permanent facilities used during construction as well as landscapes and hardscapes to their original condition.
  - C. Remove and replace damaged surfaces that are exposed to view if surfaces cannot be repaired without visible evidence of repair.
  - D. Repair components that do not operate properly. Remove and replace operating components that cannot be repaired.
  - E. Remove and replace chipped, scratched and broken glass or reflective surfaces.

## SECTION 01 7329 CUTTING AND PATCHING

#### PART 1 GENERAL

## 1.1 RELATED DOCUMENTS

A. Drawings and general provisions of the Contract, including General and Supplementary Conditions and other Division 01 Specification Sections, apply to this Section.

#### 1.2 SUMMARY

- A. This Section includes procedural requirements for cutting and patching.
- B. See Divisions 02 through 33 Sections for specific requirements and limitations applicable to cutting and patching individual parts of the Work. Not all Sections will be used.

#### 1.3 QUALITY ASSURANCE

- A. Structural Elements: Do not cut and patch structural elements in a manner that could change their load-carrying capacity or load-deflection ratio.
- B. Operational Elements: Do not cut and patch operating elements and related components in a manner that results in reducing their capacity to perform as intended or that results in increased maintenance or decreased operational life or safety.
- C. Miscellaneous Elements: Do not cut and patch miscellaneous elements or related components in a manner that could change their load-carrying capacity, that results in reducing their capacity to perform as intended, or that results in increased maintenance or decreased operational life or safety.
- D. Visual Requirements:
  - 1. Unless indicated otherwise, patching, extending or matching shall be performed as necessary to make the Work complete, with all components matching and consistent.
  - 2. Do not cut and patch construction in a manner that results in visual evidence of cutting and patching. Do not cut and patch construction exposed on the exterior or in occupied spaces in a manner that would, in Owner's opinion, reduce the building's aesthetic qualities. Remove and replace construction that has been cut and patched in a visually unsatisfactory manner.
  - 3. Patching materials shall meet the requirements of the jurisdictional code authorities.
  - 4. All patching procedures shall be reviewed with the Owner prior to proceeding.

## 1.4 WARRANTY

A. Existing Warranties: Remove, replace, patch and repair materials and surfaces cut or damaged during cutting and patching operations, by methods and with materials so as not to void existing warranties.

#### PART 2 PRODUCTS

## 2.1 MATERIALS

- A. General: Comply with requirements specified in other Sections.
- B. In-Place Materials: Use materials identical to in-place materials. For exposed surfaces, use materials that visually match in-place adjacent surfaces to the fullest extent possible.
  - If identical materials are unavailable or cannot be used, use materials that, when installed, will match the visual and functional performance of in-place materials.

#### PART 3 EXECUTION

#### 3.1 EXAMINATION

1.

- A. Examine surfaces to be cut and patched and conditions under which cutting and patching are to be performed.
  - 1. Compatibility: Before patching, verify compatibility with and suitability of substrates, including compatibility with in-place finishes or primers.
  - 2. Proceed with installation only after unsafe or unsatisfactory conditions have been corrected.

## 3.2 PREPARATION

- A. Temporary Support: Provide temporary support of Work to be cut.
- B. Protection: Protect in-place construction during cutting and patching to prevent damage. Provide protection from adverse weather conditions for portions of Project that might be exposed during cutting and patching operations.
- C. Adjoining Areas: Avoid interference with use of adjoining areas or interruption of free passage to adjoining areas.
- D. Cut, move or remove items as necessary for access to alterations and renovations work; replace and restore at completion.
- E. Contact the Owner when unsuitable materials not marked for removal such as rotted wood, rusted metals and deteriorated concrete and masonry are discovered.
- F. Remove debris and abandoned items from area and from concealed spaces.
- G. Prepare surfaces and remove surface finishes to provide for proper installation of new work and new finishes.

#### 3.3 PERFORMANCE

A. General: Employ skilled workers to perform cutting and patching. Proceed with cutting and patching at the earliest feasible time and complete without delay.

- B. Cutting: Cut in-place construction by sawing, drilling, breaking, chipping, grinding and similar operations, including excavation, using methods least likely to damage elements retained or adjoining construction. Provide appropriate dust control while cutting through surfaces. If possible, review proposed procedures with original Installer; comply with original Installer's written recommendations.
  - 1. In general, use hand or small power tools designed for sawing and grinding, not hammering and chopping. Cut holes and slots as small as possible, neatly to size required and with minimum disturbance of adjacent surfaces. Temporarily cover openings when not in use.
  - 2. Finished Surfaces: Cut or drill from the exposed or finished side into concealed surfaces.
  - 3. Concrete and Masonry: Cut using a cutting machine, such as an abrasive saw or a diamond-core drill.
  - 4. Excavating and Backfilling: Comply with requirements in applicable Division 31 and 33 Sections (Sections may not be used) where required by cutting and patching operations.
  - 5. Proceed with patching after construction operations requiring cutting are complete.
- C. Patching: Patch construction by filling, repairing, refinishing, closing up and similar operations following performance of other Work. Patch with durable seams that are as invisible as possible. Provide materials and comply with installation requirements specified in other Sections.
  - 1. Inspection: Where feasible, test and inspect patched areas after completion to demonstrate integrity of installation.
  - 2. Exposed Finishes: Restore exposed finishes of patched areas and extend finish restoration into retained adjoining construction in a manner that will eliminate evidence of patching and refinishing.
  - 3. Floors and Walls: Where walls or partitions that are removed extend one finished area into another, patch and repair floor and wall surfaces in the new space. Provide an even surface of uniform finish, color, texture and appearance. Remove in-place floor and wall coverings and replace with new materials, if necessary, to achieve uniform color and appearance.
  - 4. Ceilings: Patch, repair or rehang in-place ceilings as necessary to provide an even-plane surface of uniform appearance.
  - 5. Exterior Building Enclosure: Patch components in a manner that restores enclosure to a weathertight condition.
- D. Trim existing doors as necessary to clear new floor finishes; refinish trimmed areas.
- E. Where existing items are indicated as cut or reconfigured, cap and finish all exposed edges to match the existing construction to remain. Provide new or relocated supports spaced to be consistent with the installation.
- F. Cleaning: Clean areas and spaces where cutting and patching are performed. Completely remove paint, mortar, oils, putty and similar materials.

## SECTION 01 7419 CONSTRUCTION WASTE MANAGEMENT AND DISPOSAL

## PART 1 GENERAL

## 1.1 RELATED DOCUMENTS

A. Drawings and general provisions of the Contract, including General and Supplementary Conditions, Project Documents, and other Division 01 Specification Sections, apply to this Section.

#### 1.2 SUMMARY

- A. This Section includes administrative and procedural requirements for the following:
  - 1. Salvaging of non-hazardous demolition and construction waste.
  - 2. Recycling of non-hazardous demolition and construction waste.
  - 3. Disposing of non-hazardous demolition and construction waste.

#### 1.3 DEFINITIONS

- A. Construction Waste: All non-hazardous building and site materials or other nonhazardous solid waste resulting from construction, remodeling, renovation, repair or landclearing operations. Construction waste includes packaging and material that is recycled, reused, salvaged or disposed as garbage.
- B. Demolition Waste: All non-hazardous building and site materials or other non-hazardous solid waste resulting from demolition or selective demolition operations.
- C. Disposal: Removal off-site of demolition and construction waste and subsequent sale, recycling, reuse or deposit in landfill or incinerator acceptable to authorities having jurisdiction.
- D. Recycle: Recovery of demolition or construction waste for subsequent processing for the purpose of using the material in the manufacture of a new product.
  - 1. Source-Separated Recycling: The process of separating recyclable materials in separate containers as they are generated on the job-site. The separated materials are hauled directly to a recycling facility or transfer station.
  - 2. Co-mingled Recycling: The process of collecting mixed recyclable materials in one container on-site. The container is taken to a material recovery facility where materials are separated for recycling.
- E. Re-Use: Making use of a material without altering its form. Materials can be reused onsite or reused on other project off-site. Examples include, but are not limited to the following:
  - 1. Grinding of concrete for use as sub-base material.
  - 2. Chipping of land-clearing debris for use as mulch.

- F. Salvage: Recovery of demolition or construction waste and subsequent sale or re-use in another facility.
- G. Salvage and Re-use: Recovery of demolition or construction waste and subsequent incorporation into the Work.

## 1.4 PERFORMANCE GOALS

- A. General: Material from demolition projects shall be recycled or reused whenever practicable (RCW 39.04.135). Contractor to develop a waste management plan that results in end-of-Project rates for salvage/recycling of fifty (50%) percent by weight of total waste generated by the Work by one or a combination of the following:
  - 1. Salvage.
  - 2. Reuse.
  - 3. Source-separated Recycling.
  - 4. Co-mingled Recycling.
- B. Salvage/Recycle Goals: Owner's goal is to salvage and recycle as much non-hazardous demolition and construction waste as possible including the following materials:
  - 1. Cardboard.
  - 2. Clean dimensional wood.
  - 3. Metals: Material banding, stud trim, ductwork, piping, rebar, roofing, other trim, steel, iron, galvanized sheet steel, stainless steel, aluminum, copper, zinc, lead, brass, and bronze.
  - 4. Gypsum board.

## 1.5 SUBMITTALS

- A. Waste Management Plan: Submit three (3) copies of plan within seven (7) calendar days of date established for the Notice of Proceed.
- B. Waste Reduction Progress Reports: Electronically submit, concurrent with Final Application for Payment, the report to the Owner. Include separate reports for demolition and construction waste. Include the following information:
  - 1. Material category.
  - 2. Generation point of waste.
  - 3. Destination of waste.
  - 4. Total quantity of waste in tons.
  - 5. Quantity of waste salvaged, both estimated and actual in tons.
  - 6. Quantity of waste recycled, both estimated and actual in tons.
  - 7. Total quantity of waste recovered (salvaged plus recycled) in tons.
  - 8. Total quantity of waste recovered (salvaged plus recycled) as a percentage of total waste.
- C. Waste Reduction Calculations: Before request for Substantial Completion, electronically submit a copy of calculated end-of-Project rates for salvage, recycling, and disposal as a percentage of total waste generated by the Work to the Owner.
- D. Records of Donations: Indicate receipt and acceptance of salvageable waste donated to individuals and organizations. Indicate whether organization is tax exempt.

- E. Records of Sales: Indicate receipt and acceptance of salvageable waste sold to individuals and organizations. Indicate whether organization is tax exempt.
- F. Recycling and Processing Facility Records: Indicate receipt and acceptance of recyclable waste by recycling and processing facilities licensed to accept them. Include manifests, weight tickets, receipts and invoices. If waste is taken to a facility that landfills and recycles, include facility record of recycling rate for the period of construction.
- G. Landfill and Incinerator Disposal Records: Indicate receipt and acceptance of waste by landfills and incinerator facilities licensed to accept them. Include manifests, weight tickets, receipts and invoices.

## 1.6 QUALITY ASSURANCE

- A. Regulatory Requirements: Conduct construction waste management activities in accordance with State of Washington RCW 70.95.240, Seattle Municipal Code Chapter 21.36 and all other applicable laws and ordinances.
- B. Review of the following publications and programs (request copies by calling King County Solid Waste Division at 206-477-4466)
  - 1. Construction Recycling Directory for Seattle/ King County.
  - 2. Contractors Guide: Save money and resources through job-site recycling and waste prevention.
  - 3. King County Solid Waste Division Report of Co-mingled Recycling Facilities (available at www.metrokc.gov/dnrp/swd/construction-recycling/comingled.asp)

## 1.7 WASTE MANAGEMENT PLAN

- A. General: Develop a plan consisting of waste identification, waste reduction work plan and cost/revenue analysis. Include separate sections in plan for demolition and construction waste. Indicate quantities by weight or volume, but use same units of measure throughout waste management plan.
- B. Waste Identification: Indicate anticipated types and quantities of demolition and construction waste generated by the Work. Include estimated quantities and assumptions for estimates.
- C. Waste Reduction Work Plan: List each type of waste and whether it will be salvaged, recycled or disposed of in landfill or incinerator. Include points of waste generation, total quantity of each type of waste, quantity for each means of recovery and handling and transportation procedures.
  - 1. Salvaged Materials for Reuse: For materials that will be salvaged and reused in this Project, describe methods for preparing salvaged materials before incorporation into the Work.
  - 2. Salvaged Materials for Sale: For materials that will be sold to individuals and organizations, include list of their names, addresses and telephone numbers.
  - 3. Salvaged Materials for Donation: For materials that will be donated to individuals and organizations, include list of their names, addresses and telephone numbers.

- 4. Recycled Materials: Include list of local receivers and processors and type of recycled materials each will accept. Include names, addresses and telephone numbers.
- 5. Disposed Materials: Indicate how and where materials will be disposed of. Include name, address and telephone number of each landfill and incinerator facility.
- 6. Handling and Transportation Procedures: Include method that will be used for separating recyclable waste including sizes of containers, container labeling and designated location on Project site where materials separation will be located.
- D. Cost/Revenue Analysis: Indicate total cost of waste disposal as if there was no waste management plan and net additional cost or net savings resulting from implementing waste management plan. Include the following:
  - 1. Total quantity of waste.
  - 2. Estimated cost of disposal (cost per unit). Include hauling and tipping fees and cost of collection containers for each type of waste.
  - 3. Total cost of disposal (with no waste management).
  - 4. Savings in hauling and tipping fees that are avoided.
  - 5. Handling and transportation costs. Include cost of collection containers for each type of waste.
  - 6. Net additional cost or net savings from waste management plan.
- PART 2 PRODUCTS (Not Used)
- PART 3 EXECUTION
- 3.1 PLAN IMPLEMENTATION
  - A. General: Implement waste management plan as approved by Owner. Provide handling, containers, storage, signage, transportation and other items as required to implement waste management plan during the entire duration of the Contract.
  - B. Waste Management Coordinator: Contractor shall be responsible for implementing, monitoring, and reporting status of waste management work plan.
  - C. Training: Train workers, subcontractors and suppliers on proper waste management procedures, as appropriate for the Work occurring at Project site.
    - 1. Distribute waste management plan to everyone concerned within one (1) day of submittal return. A hard copy should remain on site. Send the plan electronically to the Owner.
    - 2. Distribute waste management plan to entities when they first begin work on-site. Review plan procedures and locations established for salvage, recycling and disposal.
    - 3. The General Contractor will ensure that the waste plan is communicated to the crews and subcontractors on site. They will be informed of:
      - a. How materials should be separated, and why.
      - b. Where materials should go.
      - c. How often the materials will be collected and delivered to the appropriate facilities.
      - d. The importance of recycling, and KCHA's recycling goals for the project.

- D. Site Access and Temporary Controls: Conduct waste management operations to ensure minimum interference with roads, streets, walks, walkways and other adjacent occupied and used facilities.
  - 1. Designate and label specific areas on Project site necessary for separating materials that are to be salvaged, recycled, reused, donated and sold.
  - 2. Comply with Division 01 50 00 Section "Temporary Facilities and Controls" for controlling dust and dirt, environmental protection and noise control.
  - 3. Clearly label the recycling bins and waste containers on site.
  - 4. Post lists of recyclable and non-recyclable materials in many locations, in different languages.
  - 5. The General Contractor will provide feedback to the crew and subcontractors on the results of their efforts
  - E. To the greatest extent possible, include in material purchasing agreements a waste reduction provision requesting that materials and equipment be delivered in packaging made of recyclable material, that they reduce the amount of packaging, that packaging be taken back for reuse or recycling, and to take back all unused product. Ensure that subcontractors require the same provisions in their purchase agreements.

## 3.2 SALVAGING DEMOLITION WASTE

- A. Salvaged Items for Reuse in the Work:
  - 1. Clean salvaged items.
  - 2. Pack or crate items after cleaning. Identify contents of containers.
  - 3. Store items in a secure area until installation.
  - 4. Protect items from damage during transport and storage.
  - 5. Install salvaged items to comply with installation requirements for new materials and equipment. Provide connections, supports and miscellaneous materials necessary to make items functional for use indicated.
- B. Salvaged Items for Sale and Donation: Not permitted on Project site.
- C. Salvaged Items for Owner's Use:
  - 1. Clean salvaged items.
  - 2. Pack or crate items after cleaning. Identify contents of containers.
  - 3. Store items in a secure area until delivery to Owner.
  - 4. Transport items to Owner's designated off-site storage area.
  - 5. Protect items from damage during transport and storage.

## 3.3 RECYCLING DEMOLITION AND CONSTRUCTION WASTE, GENERAL

- A. General: Recycle paper and beverage containers used by on-site workers.
- B. Recycling Receivers and Processors: The list below is provided for information only; available recycling receivers and processors include, but are not limited to, the following:
  - 1. Washington State Department of Ecology, Recycling, Northwest Region 425-649-7000.
  - 2. Industrial Materials Exchange (IMEX), Hazardous Waste Management Program, King County, Washington.

- 3. The "Recycling Plus Program Manual" published by the Washington State Clean Washington Center can be used to develop a job site reduction program. The manual includes a job-site recycling worksheet and form, tips on waste reduction, and other technical assistance. The manual also includes sample language for waste reduction requirements for subcontractors' agreements, as well as sample provision for a full-service recycling agreement.
- 4. LEED Reference Guide, Construction Waste Management section.
- 5. Recovery 1 is a resource recovery, recycling and research facility dedicated to developing sustainable waste management systems. www.recovery1.com or by phone at 800-949-5852.
- 6. Total Reclaim offers a wide variety of innovative environmental services for management of electronics and other hard to handle materials, including fluorescent lamps, refrigerant gases and appliances. www.totalreclaim.com or by phone 206-343-7443.
- 7. "Contractors' Guide for Preventing Waste and Recycling" <u>https://kingcounty.gov/~/media/depts/dnrp/solid-waste/construction-</u> <u>recycling/documents/ConGuide.ashx?la=en</u>
- 8. "Seattle/King County Construction Recycling Directory." <u>https://kingcounty.gov/depts/dnrp/solid-waste/programs/green-building/county-green-building.aspx</u>
- C. Recycling Incentives: Revenues, savings, rebates, tax credits and other incentives received for recycling waste materials shall accrue to Owner.
- D. Procedures: Separate recyclable waste from other waste materials, trash and debris. Separate recyclable waste by type at Project site to the maximum extent practical.
  - 1. Provide appropriately marked containers or bins for controlling recyclable waste until they are removed from Project site. Include list of acceptable and unacceptable materials at each container and bin.
    - a. Inspect containers and bins for contamination and remove contaminated materials if found.
  - 2. Stockpile processed materials on-site without intermixing with other materials. Place, grade and shape stockpiles to drain surface water. Cover to prevent windblown dust.
  - 3. Stockpile materials away from construction area. Do not store within drip line of remaining trees.
  - 4. Store components off the ground and protect from the weather.
  - 5. Remove recyclable waste off Owner's property and transport to recycling receiver or processor.

## 3.4 RECYCLING DEMOLITION WASTE

- A. Wood Materials: Sort and stack members according to size, type and length. Separate lumber, engineered wood products, panel products and treated wood materials.
- B. Metals: Separate metals by type.
  1. Structural Steel: Stack members according to size, type of member and length.
  2. Remove and dispose of bolts, nuts, washers and other rough hardware.
- C. Gypsum Board: Stack large clean pieces on wood pallets and store in a dry location. Remove edge trim and sort with other metals. Remove and dispose of fasteners.

- D. Equipment: Drain tanks, piping, and fixtures. Seal openings with caps or plugs. Protect equipment from exposure to weather.
- E. Plumbing Fixtures: Separate by type and size.
- F. Piping: Reduce piping to straight lengths and store by type and size. Separate supports, hangers, valves, sprinklers and other components by type and size.
- G. Lighting Fixtures: Separate lamps by type and protect from breakage.
- H. Electrical Devices: Separate switches, receptacles, switchgear, transformers, meters, panelboards, circuit breakers and other devices by type.
- I. Conduit: Reduce conduit to straight lengths and store by type and size.

## 3.5 RECYCLING CONSTRUCTION WASTE

- A. Packaging:
  - 1. Cardboard and Boxes: Break down packaging into flat sheets. Bundle and store in a dry location.
  - 2. Polystyrene Packaging: Separate and bag materials.
  - 3. Pallets: As much as possible, require deliveries using pallets to remove pallets from Project site. For pallets that remain on-site, break down pallets into component wood pieces and comply with requirements for recycling wood.
  - 4. Crates: Break down crates into component wood pieces and comply with requirements for recycling wood.
- B. Wood Materials:
  - 1. Clean Cut-Offs of Lumber: Grind or chip into small pieces.
  - 2. Clean Sawdust: Bag sawdust that does not contain painted or treated wood.
- C. Gypsum Board: Stack large clean pieces on wood pallets and store in a dry location.
  - 1. Clean Gypsum Board: Grind scraps of clean gypsum board using small mobile chipper or hammer mill. Screen out paper after grinding.

## 3.6 DISPOSAL OF WASTE

- A. General: Except for items or materials to be salvaged, recycled or otherwise reused, remove waste materials from Project site and legally dispose of them in a landfill or incinerator acceptable to authorities having jurisdiction.
  - 1. Except as otherwise specified, do not allow waste materials that are to be disposed of accumulate on-site.
  - 2. Remove and transport debris in a manner that will prevent spillage on adjacent surfaces and areas.
- B. Burning: Do not burn waste materials.
- C. Disposal: Transport waste materials off Owner's property and legally dispose of them.



# Waste Disposal and Recycling Data Form

The resource conservation program at KCHA tracks the disposal and recycling data for all KCHA activities. These includes all of the waste and recycling generated by residents, food composting, yard waste composting, unit-improvement waste, illegal dumping waste, and all waste created during the construction and demolition process. Our goals for all of these areas are:

- 1. Track the diversion of our waste and improve when possible
- 2. Meet KCHA recycling goals.

Please provide estimates, to the best of your ability, about the projected waste being generated on this project as well as how much of that waste is being recycled vs disposed. If estimates aren't possible, then we will need this information at project close-out.

#### **Project Name: BURIEN PARK FIRE MONITORING SYSTEM UPGRADE**

#### **Project Address:** 500 s.w. 148TH sTREET, BURIEN, WA 98166

Work	Order	No.:	1348
			1570

Order No.: <u>1348</u>	Job	Job No.: <u>390.11</u>				
DESCRIPTION	WEIGHT	QUANTITY (Circle One)				
Total Waste Generated**		Lbs.	СҮ	Tons		
Waste Disposed		Lbs.	CY	Tons		
Waste Recycled		Lbs.	СҮ	Tons		
**Waste Disposed plus Waste Recycled should equal Total Waste Generated						
What % of the total waste do you	estimate you will recycle?					

The following tables identify materials expected on this project, the quantities generated, whether they will be disposed or recycled, and what facility they will be disposed or recycled at.

<b>DEMOLITION PHASE</b>				
MATERIAL	QUANTITY Lbs./CY/Tons	DISPOSAL / RECYCLE? (CIRCLE ONE)		DISPOSAL OR RECYCLING FACILITY
		Disposal	Recycle	

Example: Roofing, 3 tons, Recycle, DTG Recycle

<b>CONSTRUCTION PHASE</b>				
MATERIAL	QUANTITY Lbs./CY/Tons	DISPOSAL / RECYCLE? (CIRCLE ONE)		DISPOSAL OR RECYCLING FACILITY
		Disposal	Recycle	

Example: Misc. Con. Mat., 30 cy, Recycle, Waste Management

## SECTION 01 7700 CLOSEOUT PROCEDURES

## PART 1 GENERAL

## 1.1 RELATED DOCUMENTS

A. Drawings and general provisions of the Contract, including General and Supplementary Conditions and other Division 01 Specification Sections, apply to this Section.

## 1.2 SUMMARY

- A. This Section includes administrative and procedural requirements for contract closeout, including, but not limited to, the following:
  - 1. Inspection procedures.
  - 2. Warranties.
  - 3. Final cleaning.
- B. See the Owner-Contractor Contract for requirements for Applications for Payment for Substantial and Final Completion.
- C. See Division 01 7839 Section "Project Record Documents" for submitting Record Drawings, Record Specifications and Record Product Data.
- D. See Division 01 7823 Section "Operation and Maintenance Data" for operation and maintenance manual requirements.
- E. See Divisions 02 through 33 Sections for specific closeout and special cleaning requirements for the Work in those Sections. Not all Sections will be used.

#### 1.3 SUBSTANTIAL COMPLETION (Refer to Article 9.8 AIA A201-2017)

- A. Preliminary Procedures: Before requesting inspection for determining date of Substantial Completion, complete the following. List items below that are incomplete in request.
  - 1. Prepare a list of items to be completed and corrected (punch list), the value of items on the list, and reasons why the Work is not complete.
  - 2. Advise Owner of pending insurance changeover requirements.
  - 3. Submit specific warranties, workmanship bonds, maintenance service agreements, final certifications and similar documents (to be included in O&M Manuals).
  - 4. Obtain and submit to Owner, the releases permitting Owner unrestricted use of the Work and access to services and utilities. Include occupancy permits, operating certificates, and similar releases.
  - 5. Prepare and submit Project Record Documents, operation and maintenance manuals, damage or settlement surveys, property surveys and similar final record information to the Owner.
  - 6. Deliver tools, spare parts, extra materials and similar items to location designated by Owner. Label with manufacturer's name and model number where applicable.
  - 7. Make final changeover of permanent locks and deliver keys to Owner. Advise Owner's personnel of changeover in security provisions.

- 8. Complete startup testing of systems.
- 9. Submit test/adjust/balance records to the Owner.
- 10. Terminate and remove temporary facilities from Project site, along with mockups, construction tools and similar elements.
- 11. Advise Owner of changeover in heat and other utilities.
- 12. Submit changeover information related to Owner's occupancy, use, operation and maintenance.
- 13. Complete final cleaning requirements, including touchup painting.
- 14. Touch up and otherwise repair and restore marred exposed finishes to eliminate visual defects.
- 15. Provide training on all newly installed systems by qualified personnel. Training will be presented to those that use the equipment, i.e. tenants site staff, facility users.
- B. Inspection: Submit a written request for inspection for Substantial Completion to the Owner. On receipt of request, Owner will either proceed with inspection or notify Contractor of unfulfilled requirements. Owner will prepare the Certificate of Substantial Completion after inspection or will notify Contractor of items, either on Contractor's list or additional items identified by Owner, that must be completed or corrected before certificate will be issued.
  - 1. Re-inspection: Request re-inspection when the Work identified in previous inspections as incomplete is completed or corrected.
  - 2. Results of completed inspection will form the basis of requirements for Final Completion.
- 1.4 CONTRACT COMPLETION (Refer to Article 9.10 in AIA A201-2017)
  - A. Preliminary Procedures: Before requesting final inspection for determining date of Contract Completion, complete the following:
    - 1. Submit a final Application for Payment according to the Owner-Contractor Contract provisions to the Owner.
    - 2. Submit to the Owner, a certified copy of Owner's Substantial Completion inspection list of items to be completed or corrected (punch list), endorsed and dated by Owner. The certified copy of the list shall state that each item has been completed or otherwise resolved for acceptance.
    - 3. Submit evidence of final, continuing insurance coverage complying with insurance requirements to the Owner.
    - 4. Instruct Owner's personnel in operation, adjustment and maintenance of products, equipment and systems.
  - B. Inspection: Submit a written request for final inspection for acceptance to the Owner. On receipt of request, Owner will either proceed with inspection or notify Contractor of unfulfilled requirements. Owner will notify Contractor of construction that must be completed or corrected before certificate will be issued.
    - 1. Re-inspection: Request re-inspection when the Work identified in previous inspections as incomplete is completed or corrected.

## 1.5 LIST OF INCOMPLETE ITEMS (PUNCH LIST)

A. Preparation: After Contractor has performed own Quality Control of the Work, Contractor will notify and schedule punch list inspection with Owner and other team members. Owner will document items needing correction on Owner provided form listing area inspected and deficient item needing correction. Owner will provide Contractor with copy of punch list after inspection is completed. Owner has right to stop inspection due to quantity of repetitious items identified by Owner, or if Contractor has not performed own Quality Control of the Work

- 1. Organize list of spaces in sequential order.
- 2. Organize items applying to each space by major element, including categories for ceiling, individual walls, floors, equipment and building systems.
- 1.6 WARRANTIES (Refer to Article 3.5 in AIA A201-2017)
  - A. Submittal Time: Submit written warranties on request of Owner for designated portions of the Work where commencement of warranties other than date of Substantial Completion is indicated.
  - B. Organize warranty documents into an orderly sequence based on the table of contents of the Project Manual.
    - 1. Bind warranties and bonds in heavy-duty, 3-ring, vinyl-covered, loose-leaf binders, thickness as necessary to accommodate contents, and sized to receive 8-1/2-by-11-inch paper.
    - 2. Provide heavy paper dividers with plastic-covered tabs for each separate warranty. Mark tab to identify the product or installation. Provide a typed description of the product or installation, including the name of the product and the name, address and telephone number of Installer.
    - 3. Identify each binder on the front and spine with the typed or printed title "WARRANTIES," Project name and name of Contractor.
  - C. Provide additional copies of each warranty to include in operation and maintenance manuals.
- PART 2 PRODUCTS
- 2.1 MATERIALS
  - A. Cleaning Agents: Use cleaning materials and agents recommended by manufacturer or fabricator of the surface to be cleaned. Do not use cleaning agents that are potentially hazardous to health or property or that might damage finished surfaces.
- PART 3 EXECUTION
- 3.1 FINAL CLEANING
  - A. General: Provide final cleaning. Conduct cleaning and waste-removal operations to comply with local laws and ordinances and Federal and local environmental and anti-pollution regulations.
  - B. Cleaning: Employ experienced workers or professional cleaners for final cleaning. Clean each surface or unit to condition expected in an average commercial building cleaning and maintenance program. Comply with manufacturer's written instructions.

- 1. Complete the following cleaning operations before requesting inspection for certification of Substantial Completion for entire Project or for a portion of Project:
  - a. Clean Project site, yard and grounds, in areas disturbed by construction activities, including landscape development areas, of rubbish, waste material, litter and other foreign substances.
  - b. Sweep paved areas broom clean. Remove petrochemical spills, stains and other foreign deposits.
  - c. Remove tools, construction equipment, machinery and surplus material from Project site.
  - d. Clean exposed exterior and interior hard-surfaced finishes to a dirt-free condition, free of stains, films and similar foreign substances. Avoid disturbing natural weathering of exterior surfaces. Restore reflective surfaces to their original condition.
  - e. Sweep concrete floors broom clean in unoccupied spaces.
  - f. Vacuum carpet and similar soft surfaces, removing debris and excess nap; shampoo if visible soil or stains remain.
  - g. Clean transparent materials, including mirrors and glass in doors and windows. Remove glazing compounds and other noticeable, vision-obscuring materials. Replace chipped or broken glass and other damaged transparent materials. Polish mirrors and glass, taking care not to scratch surfaces.
  - h. Remove labels that are not permanent.
  - i. Touch up and otherwise repair and restore marred, exposed finishes and surfaces. Replace finishes and surfaces that cannot be satisfactorily repaired or restored or that already show evidence of repair or restoration.
    - 1) Do not paint over "UL" and similar labels, including mechanical and electrical nameplates.
  - j. Wipe surfaces of mechanical and electrical equipment and similar equipment. Remove excess lubrication, paint and mortar droppings and other foreign substances.
  - k. Replace parts subject to unusual operating conditions.
  - 1. Clean plumbing fixtures to a sanitary condition, free of stains, including stains resulting from water exposure.
  - m. Replace disposable air filters and clean permanent air filters. Clean exposed surfaces of diffusers, registers and grills.
  - n. Clean light fixtures, lamps, globes and reflectors to function with full efficiency. Replace burned-out bulbs and those noticeably dimmed by hours of use, and defective or noisy starters in fluorescent and mercury vapor fixtures to comply with requirements for new fixtures.
  - o. Leave Project clean and ready for occupancy.
- C. Comply with safety standards for cleaning. Do not burn waste materials. Do not bury debris or excess materials on Owner's property. Do not discharge volatile, harmful or dangerous materials into drainage systems. Remove waste materials from Project site and dispose of lawfully.

## END OF SECTION 01 7700

## SECTION 01 7823 OPERATION AND MAINTENANCE DATA

## PART 1 GENERAL

## 1.1 RELATED DOCUMENTS

A. Drawings and general provisions of the Contract, including General and Supplementary Conditions and other Division 01 Specification Sections, apply to this Section.

## 1.2 SUMMARY

- A. This Section includes administrative and procedural requirements for preparing operation and maintenance manuals, including the following:
  - 1. Operation manuals for systems, subsystems, and equipment Maintenance manuals for the care and maintenance of products, materials, finishes, systems, and equipment.
- B. See Divisions 02 through 33 Sections for specific operation and maintenance manual requirements for the Work in those Sections. Every Division may not be used.

## 1.3 SUBMITTALS

- A. Manual: Submit one (1) electronic copy of each manual in final form at least fifteen (15) calendar days before final inspection. Owner will return copy with comments within fifteen (15) calendar days after final inspection.
  - Correct or modify each manual to comply with Owner's comments. Submit two
     (2) hard copies and one (1) electronic copy on Compact Disk of each corrected manual within fifteen (15) calendar days of receipt of Owner's comments.

## PART 2 - PRODUCTS

## 2.1 MANUALS- GENERAL

- A. Organization: Unless otherwise indicated, organize each manual into a separate section for each system and subsystem, and a separate section for each piece of equipment not part of a system. Each manual shall contain a title page, table of contents and manual contents.
- B. Title Page: Enclose title page in transparent plastic sleeve. Include the following information:
  - 1. Subject matter included in manual.
  - 2. Name and address of Project.
  - 3. Name and address of Owner.
  - 4. Date of submittal.
  - 5. Name, address and telephone number of Contractor.
  - 6. Name and address of Architect.
  - 7. Cross-reference to related systems in other operation and maintenance manuals.

- C. Table of Contents: List each product included in manual, identified by product name, indexed to the content of the volume, and cross-referenced to Specification Section number in Project Manual.
- D. Manual Contents: Organize into sets of manageable size. Arrange contents alphabetically by system, subsystem and equipment. If possible, assemble instructions for subsystems, equipment and components of one (1) system into a single binder.
  - 1. Binders: Heavy-duty, 3-ring, vinyl-covered, loose-leaf binders, in thickness necessary to accommodate contents, sized to hold 8-1/2-by-11-inch paper; with clear plastic sleeve on spine to hold label describing contents and with pockets inside covers to hold folded oversize sheets.
    - a. Identify each binder on front and spine, with printed title "OPERATION AND MAINTENANCE MANUAL," Project title or name, and subject matter of contents. Indicate volume number for multiple-volume sets.
  - 2. Dividers: Heavy-paper dividers with plastic-covered tabs for each section. Mark each tab to indicate contents. Include typed list of products and major components of equipment included in the section on each divider, cross-referenced to Specification Section number and title of Project Manual.
  - 3. Protective Plastic Sleeves: Transparent plastic sleeves designed to enclose diagnostic software diskettes for computerized electronic equipment.
  - 4. Drawings: Attach reinforced, punched binder tabs on drawings and bind with text.
    - a. If oversize drawings are necessary, fold drawings to same size as text pages and use as foldouts.
    - b. If drawings are too large to be used as foldouts, fold and place drawings in labeled envelopes and bind envelopes in rear of manual. At appropriate locations in manual, insert typewritten pages indicating drawing titles, descriptions of contents and drawing locations.

## 2.2 OPERATION MANUALS

- A. Content: In addition to requirements in this Section, include operation data required in individual Specification Sections and equipment descriptions, operating standards, operating procedures, operating logs, wiring and control diagrams, and license requirements.
- B. Descriptions: Include the following:
  - 1. Product name and model number.
  - 2. Manufacturer's name.
  - 3. Equipment identification with serial number of each component.
  - 4. Equipment function.
  - 5. Operating characteristics.
  - 6. Limiting conditions.
  - 7. Performance curves.
  - 8. Engineering data and tests.
  - 9. Complete nomenclature and number of replacement parts.
- C. Operating Procedures: Include start-up, break-in and control procedures; stopping and normal shutdown instructions; routine, normal, seasonal and weekend operating instructions; and required sequences for electric or electronic systems.

- D. Systems and Equipment Controls: Describe the sequence of operation and diagram controls as installed.
- E. Piped Systems: Diagram piping as installed and identify color-coding where required for identification.

## 2.3 PRODUCT MAINTENANCE MANUAL

- A. Content: Organize manual into a separate section for each product, material and finish. Include source information, product information, maintenance procedures, repair materials and sources, and warranties and bonds, as described below.
- B. Source Information: List each product included in manual; identify by product name and arrange to match manual's table of contents. For each product, list name, address and telephone number of Installer or supplier and maintenance service agent, and cross-reference Specification Section number and title in Project Manual.
- C. Product Information: Include the following, as applicable:
  - 1. Product name and model number.
  - 2. Manufacturer's name.
  - 3. Color, pattern and texture.
  - 4. Material and chemical composition.
  - 5. Re-ordering information for specially manufactured products.
- D. Maintenance Procedures: Include manufacturer's written recommendations and inspection procedures, types of cleaning agents, methods of cleaning, schedule for cleaning and maintenance, and repair instructions.
- E. Repair Materials and Sources: Include lists of materials and local sources of materials and related services.
- F. Warranties and Bonds: Include copies of warranties and bonds and lists of circumstances and conditions that would affect validity of warranties or bonds.

## 2.4 SYSTEMS AND EQUIPMENT MAINTENANCE MANUAL

- A. Content: For each system, subsystem and piece of equipment not part of a system, include source information, manufacturers' maintenance documentation, maintenance procedures, maintenance and service schedules, spare parts list and source information, maintenance service contracts, and warranty and bond information, as described below.
- B. Source Information: List each system, subsystem, and piece of equipment included in manual; identify by product name and arrange to match manual's table of contents. For each product, list name, address and telephone number of Installer or supplier and maintenance service agent, and cross-reference Specification Section number and title in Project Manual.
- C. Manufacturers' Maintenance Documentation: Manufacturers' maintenance documentation including maintenance instructions, drawings and diagrams for maintenance, nomenclature of parts and components, and recommended spare parts for each component part or piece of equipment.

- D. Maintenance Procedures: Include test and inspection instructions, troubleshooting guide, disassembly instructions, and adjusting instructions that detail essential maintenance procedures.
- E. Maintenance and Service Schedules: Include service and lubrication requirements, list of required lubricants for equipment, and separate schedules for preventive and routine maintenance and service with standard time allotment.
- F. Spare Parts List and Source Information: Include lists of replacement and repair parts, with parts identified and cross-referenced to manufacturers' maintenance documentation and local sources of maintenance materials and related services.
- G. Maintenance Service Contracts: Include copies of maintenance agreements with name and telephone number of service agent.
- H. Warranties and Bonds: Include copies of warranties and bonds and lists of circumstances and conditions that would affect validity of warranties or bonds.

## PART 3 EXECUTION

## 3.1 MANUAL PREPARATION

- A. Product Maintenance Manual: Assemble a complete set of maintenance data indicating care and maintenance of each product, material and finish incorporated into the Work.
- B. Operation and Maintenance Manuals: Assemble a complete set of operation and maintenance data indicating operation and maintenance of each system, subsystem and piece of equipment not part of a system.
- C. Manufacturers' Data: Where manuals contain manufacturers' standard printed data, include only sheets pertinent to product or component installed. Mark each sheet to identify each product or component incorporated into the Work. If data includes more than one (1) item in a tabular format, identify each item using appropriate references from the Contract Documents. Identify data applicable to the Work and delete references to information not applicable.
- D. Drawings: Prepare drawings supplementing manufacturers' printed data to illustrate the relationship of component parts of equipment and systems and to illustrate control sequence and flow diagrams. Coordinate these drawings with information contained in Record Drawings to ensure correct illustration of completed installation.
  - 1. Do not use original Project Record Documents as part of operation and maintenance manuals.
- E. Comply with Division 01 7700 Section "Closeout Procedures" for schedule for submitting operation and maintenance documentation.

## END OF SECTION 01 7823

## SECTION 01 7839 PROJECT RECORD DOCUMENTS

#### PART 1 GENERAL

## 1.1 RELATED DOCUMENTS

A. Drawings and general provisions of the Contract, including General and Supplementary Conditions and other Division 01 Specification Sections, apply to this Section.

#### 1.2 SUMMARY

- A. This Section includes administrative and procedural requirements for Project Record Documents, including the following:
  - 1. Record Drawings.
  - 2. Record Specifications.
  - 3. Record Product Data.
- B. See Division 01 7823 Section "Operation and Maintenance Data" for operation and maintenance manual requirements.
- C. See Divisions 02 through 33 Sections for specific requirements for Project Record Documents of the Work in those Sections. Every Division may not be used.

#### 1.3 CLOSEOUT SUBMITTALS

- A. Record Drawings: Submit to Owner PDF and CAD files of scanned record prints and three (3) sets of prints.
- B. Record Specifications: Submit annotated PDF electronic files of Project's Specifications, including addenda and contract modifications to the Owner.
- C. Record Product Data: Submit to the Owner, annotated PDF electronic files and directories of each submittal.
  - 1. Where record Product Data are required as part of operation and maintenance manuals, submit duplicate marked-up Product Data as a component of manual.
- D. Miscellaneous Record Submittals: See other Specification Sections for miscellaneous recordkeeping requirements and submittals in connection with various construction activities.
- E. Submit annotated PDF electronic files and directories of each submittal.

#### PART 2 PRODUCTS

#### 2.1 RECORD DRAWINGS

A. Record Prints: Maintain one (1) set of black-line white prints of the Contract Drawings and Shop Drawings.

- 1. Preparation: Mark Record Prints to show the actual installation where installation varies from that shown originally. Require individual or entity who obtained record data, whether individual or entity is Installer, subcontractor or similar entity, to prepare the marked-up Record Prints.
  - a. Give particular attention to information on concealed elements that would be difficult to identify or measure and record later.
  - b. Record data as soon as possible after obtaining it. Record and check the markup before enclosing concealed installations.
- 2. Mark the Contract Drawings or Shop Drawings, whichever is most capable of showing actual physical conditions, completely and accurately. If Shop Drawings are marked, show cross-reference on the Contract Drawings.
- 3. Mark record sets with erasable, red-colored pencil. Use other colors to distinguish between changes for different categories of the Work at same location.
- 4. Note Field Authorization numbers, alternate numbers, Change Order numbers, and similar identification, where applicable.
- B. Format: Identify and date each Record Drawing; include the designation "PROJECT RECORD DRAWING" in a prominent location.
  - 1. Record Prints: Organize Record Prints and newly prepared Record Drawings into manageable sets. Bind each set with durable paper cover sheets. Include identification on cover sheets.
  - 2. Identification: As follows:
    - a. Project name.
    - b. Date.
    - c. Designation "PROJECT RECORD DRAWINGS."
    - d. Name of Architect.
    - e. Name of Contractor.

## 2.2 RECORD SPECIFICATIONS

- A. Preparation: Mark Specifications to indicate the actual product installation where installation varies from that indicated in Specifications, addenda and contract modifications.
  - 1. Give particular attention to information on concealed products and installations that cannot be readily identified and recorded later.
  - 2. Mark copy with the proprietary name and model number of products, materials, and equipment furnished, including substitutions and product options selected.
  - 3. Record the name of manufacturer, supplier, Installer and other information necessary to provide a record of selections made.
  - 4. Note related Change Orders, Record Product Data and Record Drawings where applicable.

## 2.3 RECORD PRODUCT DATA

- A. Preparation: Mark Product Data to indicate the actual product installation where installation varies substantially from that indicated in Product Data submittal.
  - 1. Give particular attention to information on concealed products and installations that cannot be readily identified and recorded later.
  - 2. Include significant changes in the product delivered to Project site and changes in manufacturer's written instructions for installation.

3. Note related Change Orders, Record Specifications and Record Drawings where applicable.

## 2.4 MISCELLANEOUS RECORD SUBMITTALS

- A. Assemble miscellaneous records required by other Specification Sections for miscellaneous record keeping and submittal in connection with actual performance of the Work. Bind or file miscellaneous records and identify each, ready for continued use and reference.
- PART 3 EXECUTION
- 3.1 RECORDING AND MAINTENANCE
  - A. Recording: Maintain one (1) copy of each submittal during the construction period for Project Record Document purposes. Post changes and modifications to Project Record Documents as they occur; do not wait until the end of Project.
  - B. Maintenance of Record Documents and Samples: Store Record Documents and Samples in the field office apart from the Contract Documents used for construction. Do not use Project Record Documents for construction purposes. Maintain Record Documents in good order and in a clean, dry, legible condition, protected from deterioration and loss. Provide access to Project Record Documents for Owner's reference during normal working hours.

## END OF SECTION 01 7839

A ITEM NO. Allowance & C Close out Bond & Insurat Mobilization Demo Siding at Frame & GWB Deck Coatings Deck Railings Coafing incl La Roof Framing/I Siding and Flas Siding Labor Window Mater	- Continuat	AME; Contra C	tet No. CCxxxxx	х65 Е		APPLICATION DATE: PERIOD FROM: PERIOD TO:		04.19.21 04.01.21 04.19.21	
AITEM NO.DESCRIPAllowance & CClose outBond & InsurarMobilizationDemo Siding atFrame & GWBDeck CoatingsDeck RailingsRoofing incl LaRoof Framing/ISiding and FlasSiding LaborWindow Mater	В	С	D			PERIOD TO:			
AITEM NO.DESCRIPAllowance & CClose outBond & InsurarMobilizationDemo Siding atFrame & GWBDeck CoatingsDeck RailingsBoof Framing/ISiding and FlastSiding LaborWindow Mater	В	С	D			PERIOD TO:			
ITEM NO. Allowance & C Close out Bond & Insurar Mobilization Demo Siding an Frame & GWB Deck Coatings Deck Railings Roofing incl La Roof Framing/I Siding and Flas Siding Labor Window Mater				F				0	
ITEM NO. Allowance & C Close out Bond & Insurar Mobilization Demo Siding an Frame & GWB Deck Coatings Deck Railings Deck Railings Roofing incl La Roof Framing/I Siding and Flas Siding Labor Window Mater				D E F		G		H I	
NO.       Allowance & C         Close out       Bond & Insurar         Mobilization       Demo Siding and         Frame & GWB       Deck Coatings         Deck Railings       Roofing incl La         Roof Framing/I       Siding and Flas         Siding Labor       Window Mater	PTION OF WORK	COULDEN TE	WORK COM	IPLETED	MATERIALS	TOTAL			
NO. Allowance & C Close out Bond & Insuran Mobilization Demo Siding an Frame & GWB Deck Coatings Deck Railings Roofing incl La Roof Framing/I Siding and Flas Siding Labor Window Mater	PHON OF WORK	SCHEDULED	FROM PREVIOUS		PRESENTLY	COMPLETED &	%	BALANCE TO	RETAINAGE
Close out Bond & Insuran Mobilization Demo Siding an Frame & GWB Deck Coatings Deck Railings Roofing incl La Roof Framing/I Siding and Flas Siding Labor Window Mater		VALUE	APPLICATION(S)	THIS PERIOD	STORED	STORED TO DATE	(G÷C)	FINISH	(AGGREGATE
Close out Bond & Insuran Mobilization Demo Siding an Frame & GWB Deck Coatings Deck Railings Roofing incl La Roof Framing/I Siding and Flas Siding Labor Window Mater			(G)		(NOT IN D OR E)	(D + E + F)		(C - G)	TO DATE)
Bond & Insuran Mobilization Demo Siding an Frame & GWB Deck Coatings Deck Railings Roofing incl La Roof Framing/I Siding and Flas Siding Labor Window Mater	Contingencies	29,000.00	18,851.74	10,148.26	0.00	29,000.00	100.00%	0.00	1,450.00
Mobilization Demo Siding at Frame & GWB Deck Coatings Deck Railings Roofing incl La Roof Framing/I Siding and Flas Siding Labor Window Mater		13,523.33	6,761.00	6,762.33	0.00	13,523.33	100.00%	0.00	676.17
Demo Siding an Frame & GWB Deck Coatings Deck Railings Roofing incl La Roof Framing/I Siding and Flas Siding Labor Window Mater	nce	24,050.00	24,050.00	0.00	0.00	24,050.00	100.00%	0.00	1,202.50
Frame & GWB Deck Coatings Deck Railings Roofing incl La Roof Framing/I Siding and Flas Siding Labor Window Mater		17,500.00	17,500.00	0.00	0.00	17,500.00	100.00%	0.00	875.00
Deck Coatings Deck Railings Roofing incl La Roof Framing/I Siding and Flas Siding Labor Window Mater	nd Windows	30,000.00	30,000.00	0.00	0.00	30,000.00	100.00%	0.00	1,500.00
Deck Railings Roofing incl La Roof Framing/I Siding and Flas Siding Labor Window Mater	3 F/P, Door, Storage	19,000.00	19,000.00	0.00	0.00	19,000.00	100.00%	0.00	950.00
Roofing incl La Roof Framing/I Siding and Flas Siding Labor Window Mater		15,500.00	15,500.00	0.00	0.00	15,500.00	100.00%	0.00	775.00
Roof Framing/I Siding and Flas Siding Labor Window Mater		23,500.00	21,150.00	2,350.00	0.00	23,500.00	100.00%	0.00	1,175.00
Siding and Flas Siding Labor Window Mater	adders and Hatches	57,300.00	28,650.00	28,650.00	0.00	57,300.00	100.00%	0.00	2,865.00
Siding Labor Window Mater	Backing/Blocking	11,600.00	10,600.00	1,000.00	0.00	11,600.00	100.00%	0.00	580.00
Window Mater	shing Materials	43,000.00	43,000.00	0.00	0.00	43,000.00	100.00%	0.00	2,150.00
		47,000.00	45,000.00	2,000.00	0.00	47,000.00	100.00%	0.00	2,350.00
<b>XX7' 1 T 1</b>	rials	16,000.00	16,000.00	0.00	0.00	16,000.00	100.00%	0.00	800.00
Window Labor	ſ	15,000.00	15,000.00	0.00	0.00	15,000.00	100.00%	0.00	750.00
Patio Door Mat	terials	9,600.00	9,600.00	0.00	0.00	9,600.00	100.00%	0.00	480.00
Patio Door Lab	oor	9,800.00	9,800.00	0.00	0.00	9,800.00	100.00%	0.00	490.00
Exterior Doors	& Hardware Materials	13,500.00	13,500.00	0.00	0.00	13,500.00	100.00%	0.00	675.00
Exterior Door I	Labor	10,625.00	10,625.00	0.00	0.00	10,625.00	100.00%	0.00	531.25
Door Hardware	e Materials	2,200.00	2,200.00	0.00	0.00	2,200.00	100.00%	0.00	110.00
Gutters		4,200.00	0.00	4,200.00	0.00	4,200.00	100.00%	0.00	210.00
Flameblock La	lbor	15,000.00	15,000.00	0.00	0.00	15,000.00	100.00%	0.00	750.00
Flameblock Ma	aterials	14,000.00	14,000.00	0.00	0.00	14,000.00	100.00%	0.00	700.00
Blinds		8,500.00	8,500.00	0.00	0.00	8,500.00	100.00%	0.00	425.00
Electrical & Lig		12,800.00	12,800.00	0.00	0.00	12,800.00	100.00%	0.00	640.00
Exterior Paintin	ng	18,000.00	17,000.00	1,000.00	0.00	18,000.00	100.00%	0.00	900.00
Indirect Costs/0	Overhead/Profit	103,569.63	90,210.00	13,359.63	0.00	103,569.63	100.00%	0.00	5,178.48
CO 1 - Conting	gency	(8,218.97)	0.00	(8,218.97)	0.00	(8,218.97)	100.00%		(410.95)
TOTALS		575,548.99	514,297.74	61,251.25	0.00	575,548.99	100.00%	0.00	28,777.45
5% RETAINAGE		28,777.45	25,714.89	3,062.56	0.00	28,777.45			
TOTALS LESS RE		546,771.54	488,582.85	58,188.69	0.00	546,771.54		0.00	28,777.45
TOTAL BALANCE									28,777.45
	· · · ·								
	RDERS THIS PERIOD:		CHANGE ORDERS AF			1			
TOTAL CHANGE	RDERS THIS PERIOD: DNS (THIS PERIOD):		NET C/O DEDUCTION		RIOD (LIST C/O #s) (8,218.97)	1			

# Form G702

## Application and Certificate for Payment

TO OWNER:	King County Housing Authorit	y PROJECT	SITE NAME		APPLICATION NO:	06 FINAL	Distribution to:
	Attn: Capital Construction Dept.	NAME / SCOPE			PERIOD TO:	04.19.21	OWNER: X
	700 Andover Park W. Suite C	OF WORK:	PRO	DJECT NAME	CONTRACT NO:	CCxxxx65	ARCHITECT:
<b>FDOM</b>	Tukwila, WA 98188	1/1.6	ADC		CONTRACT DATE:	11/16/2020	CONTRACTOR:
FROM	CONTRACTOR NAME CONTRACTOR ADDRESS	VIA	ARC 119 S. MAIN ST	SUUTE 200	NTP DATE:	11/16/2020 215.1B	FIELD:
CONTRACTOR:	CITY, STATE, ZIP	ARCHITECT:	SEATTLE, WA		PROJECT NO: WORK ORDER NO:		· [
				,0101 2017		-	
CONTRACTO	R'S APPLICATION FOR P	AYMENT		The undersigned Contracto belief the Work covered by			
Application is made	for payment, as shown below, in conne	ection with the Contr	act.	Contract Documents, that a			
	Form G703, is attached.			Certificates for Payment we		•	
1. ORIGINAL CONTR	RACT SUM		\$583,767.96	shown herein is now due.			
2. NET CHANGE BY	CHANGE ORDERS		(\$8,218.97)	CONTRACTOR:			
3. CONTRACT SUM	<b>TO DATE</b> (Line 1 +/- 2)		\$575,548.99	By:		Date:	
	ED & STORED TO DATE (Column G on G	G703)	\$575,548.99				
5. RETAINAGE:				State of:			
	Completed Work			County of:			
(Column D + H	,	\$28,777.45	-	Subscribed and sworn to be			
	Stored Material	<b>#0.00</b>		me this	day of		
(Column F on	+ • • • • • • • •		- 000 777 45	Notary Public:			
Total Retainage (Lin	nes 5a + 5b or Total in Column I of G70	3)	\$28,777.45	My Commission expires:			
6. TOTAL EARNED L	ESS RETAINAGE		\$546,771.54	OWNER'S REPRE	SENTATIVE CEP	RTIFICATE FOR F	PAYMENT
(Line 4 Less L	· · · · · · · · · · · · · · · · · · ·			In accordance with the Cor			
7. LESS PREVIOUS (	CERTIFICATES FOR PAYMENT		\$488,582.85	this application, the Own			
· · · · · · · · · · · · · · · · · · ·	prior Certificate)			Representative's knowledge			
	NT DUE		\$58,188.69	of the Work is in accordance the AMOUNT CERTIFIED		cuments, and the Contrac	et is entitled to payment of
	ISH, INCLUDING RETAINAGE						<b>\$5</b> 0,100,60
(Line 3 Less L	line 6)	\$28,777.45	_	AMOUNT CERTIFIED			\$58,188.69
				(Attach explanation if amo Application and on the Con			
CHANGE ORDER S	SUMMARY	ADDITIONS	DEDUCTIONS	OWNER'S REPRESENTATIV	E:		
Total changes appro	oved in previous months by Owner	\$0.00	\$0.00	By:		Date:	
Total approved this r	month. (CO numbers listed below)	\$0.00	(\$8,218.97)	This Certificate is not negot	table The AMOUNT C	FRTIFIFD is novable on	v to the Contractor named
#s:	1 TOTALS	\$0.00	(\$8,218.97)	herein. Issuance, payment a			
NET CHANGES by (	Change Order		(\$8,218.97)	or Contractor under this Con		1.5	



# GENERAL CONTRACTOR CERTIFICATION UPON APPLICATION FOR PAYMENT

OWNER: King County Housing Authority		PAY REQUEST NUMBER:	06	
GENERAL CONTRACTOR: CONTRACTOR NAME		DATE: PERIOD FROM:	04.01.21	
PROJE	CT NAME:	SITE NAME	THROUGH:	04.19.21
SCOPE	OF WORK:	PROJECT NAME	CONTRACT NUMBER:	CCxxxx65
1.	ORIGINAL CONTR	ACT AMOUNT:	\$	583,767.96
2.	APPROVED CHAN	GE ORDER(S):	\$	(8,218.97)
3.	CURRENT CONTR	ACT AMOUNT:	\$	575,548.99
4.	AMOUNT OF PRE	VIOUS CERTIFICATES FOR PAYMENT:	\$	488,582.85
5.	AMOUNT OF CUP	RRENT CERTIFICATE FOR PAYMENT R	EQUEST: \$	58,188.69

By submitting the accompanying Application for Payment, the Contractor certifies, agrees and warrants to the Owner as follows:

- 1. The Contractor has made full payment to all laborers, subcontractors and suppliers of material and equipment whose charges were included in any prior Application for Payment, subject only to (a) retainage at the contract rate, and (b) the matters set forth below or on an attachment hereto.
- 2. The Contractor knows of no one making a claim for payment other than those included in the current Application for Payment, who will be paid when the current Application for Payment is paid by Owner, except as noted below or on an attachment hereto.
- 3. In consideration of payments made by Owner, the Contractor hereby waives and releases any and all claims and demands against Owner and the Project for all periods up to and including the period covered by this Application for Payment, subject only to (a) receipt of payment of the current Application, (b) applicable retainage, and (c) the matters set forth below or on an attachment hereto.

EXCEPTION(S) - DESCRIPTION:

**GENERAL CONTRACTOR NAME:** 

AMOUNT:

# CONTRACTOR NAME

BY AUTHORIZED SIGNER:	PRINT NAME	TITLE	DATE
State of Washington County of King			
I certify that I know or have satisfac and said person acknowledged tha uses and purposes mentioned in the	t (he/she) signed this instrument and acknow		appeared before me, d voluntary act for the
Signed before me on this	Day of		SEAL

# Notary Public in and for the State of Washington

Residing at:

My Commission Expires:



# SUBSTITUTION REQUEST

Project:		Sub. Request #:           From:           Date:           A/E Project #:           Contract For:		
<b>C</b>	Descu			
	Page:	Article / Paragraph:		
Proposed Substitution:				
Manufacturer:				
Address			Phøne:	
Trade Name:				
Installer:				
Address:			Phone:	
History: 🗌 New Product	2 - 5 years old	5 - 10 years old More than	10 years old	
Differences between proposed substitut	tion and specified produ	et:		
Point-by-point comparative data at	tached - REQUIRED BY	Y A/E		
Reason for not providing specified iten				
Similar Installation:				
Project:		Architect:		
Address:				
Proposed substitution affects other parts	s of Work: 🗌 No	Yes; explain:		
Savings to Owner for accepting substitu Proposed substitution changes Contract * If Contract time is to be extended, a	Time: No	Yes (If Yes):	(\$	). days.
Supporting Data Attached:	wings Product Da	ata Samples Tests	Reports	

KCHA-CCD 4197 02-26-14



## SUBSTITUTION REQUEST

The Undersigned certifies:

- Proposed substitution has been fully investigated and determined to be equal or superior in all respects to specified product.
- Same warranty will be furnished for proposed substitution as for specified product.
- Same maintenance service and source of replacement parts, as applicable, is available.
- Proposed substitution will have no adverse effect on other trades and will not affect or delay progress schedule.
- Cost data as stated above is complete. Claims for additional costs related to accepted substitution which may subsequently become apparent are to be waived.
- Proposed substitution does not affect dimensions and functional clearances.
- Payment will be made for changes to building design, included A/E design, detailing, and construction costs caused by the substitution.
- Coordination, installation, and changes in the Work as necessary for accepted substitution will be complete in all respects.

Submitted by:						
Signed by:						
Firm:						
Address:						
Telephone:						
Attachments:						
				and the second states of the		
A/E's REVIEW AND AC	CTION					
		ls in accordance with	/			
Substitution approve	ed as noted - Make	submittals in accorda	nce with Specifi	cation Section 0 13300	).	
Substitution rejected						
□ Substitution Reques	t received too late -	Use specified materi	als.			
Signed by:					Date:	
Characteristic						
Additional Comments:	Contractor	Subcontractor	Supplier	Manufacturer	□ A/E □	

KCHA-CCD 4197 02-26-14

## SECTION 024100 SELECTIVE DEMOLITION

## PART 1 GENERAL

#### 1.1 SUMMARY

- A. Section Includes:
  - 1. Selective demolition and removal of building and site elements as indicated on drawings and as needed to perform scope of work, including but not limited to:
  - 2. Existing plumbing system piping and fixtures for reuse, except where new replacement is shown.
  - 3. Existing walls, floors, doors and finishes for cutting, patching and repair.
- B. Protect existing building and site elements scheduled to remain during demolition activities and while new work is being installed.

#### 1.2 REFERENCES

- A. 29 CFR 1926- U.S. Occupational Safety and Health Standards; current edition.
- B. NFPA 241- Standard for Safeguarding Construction, Alteration, and Demolition Operations; 2009.

#### 1.3 SUBMITTALS

- A. See Division 1 Project Administration. Refer to BID PACKAGE for these GENERAL REQUIREMENTS.
- B. Schedule: Submit for approval of selective demolition schedule, including schedule for any interruption of utility service to affected units and interruption to tenants' daily activities.
- C. Site Plan: Showing:
  - 1. Vegetation to be protected.
  - 2. Restore landscaping and hardscaping at areas disturbed by construction.
  - 3. Areas for temporary construction and field offices.
  - 4. Areas for temporary and permanent placement of removed materials.
- D. Demolition Plan: Submit demolition plan as specified by OSHA and local authorities.
  - 1. Indicate extent of demolition, removal sequence, bracing and shoring, if needed, and location and construction of barricades and fences.
  - 2. Identify demolition firm, if applicable, and submit qualifications.
  - 3. Include a summary of safety procedures.
  - 4. Indicate protection and separation of occupied premises.
  - 5. Continuity of site utilities: Underground utilities, including water, telephone, data, cable television, gas must remain in full operation during the work.
- E. Project Record Documents: Accurately record actual locations of capped and active utilities and subsurface construction.
- F. Schedule of demolition activities to be updated at each scheduled construction meeting.
  - 1. Indicate detailed sequence of demolition and removal work with starting and ending dates for each activity.
  - 2. Indicate any interruption of services and tenant occupancy of units.

3. Indicate locations of temporary protection from the work and means of egress from the building.

#### 1.4 QUALITY ASSURANCE

A. Codes and Regulations: Comply with governing codes and regulations. Use experienced workers. Maintain watertight integrity as needed to protect construction to remain from structural and environmental damage.

## 1.5 DELIVERY, STORAGE, AND HANDLING

A. Comply with Section 01 60 00.

#### 1.6 **PROJECT CONDITIONS**

- A. Building(s) will be occupied during demolition and construction; it is critical that the work areas are isolated to limit dust, dirt, noise and debris.
- B. Protection of Existing Improvements: Provide, erect and maintain barricades, coverings, or other types of protection necessary to prevent damage to existing improvements. Restore any site improvements, including but not limited to landscaping, pavement, walks, structures, fences and planters, damaged by this work to their original condition, as acceptable to Owner.
- C. Existing Conditions: Refer to construction drawing sets for each site for information. No responsibility for portions of building to be demolished will be assumed by the Owner.

## PART 2 PRODUCTS

#### 2.1 DEMOLITION APPLICATIONS

- A. To Contractor: All other salvage becomes property of the Contractor.
- B. Selective Building Demolition:
  - 1. Demolition of specified building and site elements and as indicated on drawings.
  - 2. Protection of portions of building adjacent to or affected by selective demolition.
  - 3. Notification to Owner of schedule of shut-off of utilities which serve occupied spaces.
  - 4. Pollution control during selective demolition.
  - 5. Removal and legal disposal of materials.
  - 6. Protection of existing site improvements and adjacent construction.
  - 7. Utilities: Interruption, capping or removal as applicable.

## PART 3 EXECUTION

- 3.1 SCOPE
  - A. Remove portions of existing buildings as indicated on the drawings or as needed to perform the scope of work.
  - B. Remove other items indicated for salvage, relocation or recycling.
  - C. Fill excavations, open pits and holes in ground areas generated as result of removals, using specified fill; compact fill as required so that required rough grade elevations do not subside within one (1) year after completion.
  - D. Restore landscaping or hardscaping at areas disturbed by construction.

- E. Do not damage building elements and improvements indicated to remain. Items of salvage value, not included on schedule of salvage items to be returned to Owner, shall be removed from the site. Storage or sale of items at project site is prohibited.
- F. Occupied Spaces: Do not close or obstruct streets, walks, drives or other occupied or used spaces or facilities without the written permission of the Owner and the authorities having jurisdiction. Do not interrupt utilities serving occupied or used facilities without the written permission of the Owner; Owner requires minimum ninety-six (96) hours' notice of any utility shutoffs affecting non-remodeled units or common spaces. Email notice to Owner's Project Manager is acceptable as official "written notice".

## 3.2 GENERAL PROCEDURES AND PROJECT CONDITIONS

- A. Comply with applicable codes and regulations for demolition operations and safety of adjacent structures and the public.
  - 1. Refer to Section 01 74 19 Construction Waste Management and Disposal for additional requirements.
  - 2. Owner shall submit for building and plumbing permits. Obtain approved permits and any additional permits that may be required by jurisdiction.
  - 3. Comply with applicable requirements of NFPA 241.
  - 4. Take precautions to prevent catastrophic or uncontrolled collapse of structures to be removed; do not allow worker or public access within range of potential collapse of unstable structures.
  - 5. Provide, erect and maintain temporary barriers and security devices.
  - 6. Use physical barriers to prevent access to areas that could be hazardous to workers or the public.
  - 7. Conduct operations to minimize effects on and interference with adjacent structures and occupants.
  - 8. Do not close or obstruct roadways or sidewalks without permit.
  - Conduct operations to minimize obstruction of public and private entrances and exits; do not
    obstruct required exits at any time; protect persons using entrances and exits from removal
    operations.
- B. Obtain written permission from owners of adjacent properties when demolition equipment will traverse, infringe upon or limit access to their property.
- C. Do not begin removal until receipt of notification to proceed from Owner.
  - 1. Protect existing structures and other elements that are not to be removed.
  - 2. Provide bracing and shoring.
  - 3. Prevent movement or settlement of adjacent structures.
  - 4. Stop work immediately if adjacent structures appear to be in danger.
- D. Minimize production of dust due to demolition operations; do not use water if that will result in damage to existing property, ice, flooding, sedimentation of public waterways or storm sewers, or other pollution.
- E. If hazardous materials are discovered during removal operations, stop work and notify the Owner; hazardous materials include regulated asbestos containing materials, lead, PCB's, and mercury.
- F. Perform demolition in a manner that maximizes salvage and recycling of materials.

## 3.3 EXISTING UTILITIES

A. Coordinate work with utility companies; notify before starting work and comply with their requirements; obtain required permits.

- B. Protect existing utilities to remain from damage.
- C. Do not disrupt public utilities without permit from authority having jurisdiction.
- D. Do not close, shut off, or disrupt existing life safety systems that are in use without at least seven
   (7) calendar days' prior written notification to Owner and authority having jurisdiction.
- E. Do not close, shut off, or disrupt existing utility branches or take-offs that are in use without at least three (3) calendar days' prior written notification to Owner.
- F. Locate and mark utilities to remain; mark using highly visible tags or flags, with identification of utility type; protect from damage due to subsequent construction, using substantial barricades if necessary.
- G. Remove exposed piping, valves, meters, equipment, supports and foundations of disconnected and abandoned utilities.

## 3.4 SELECTIVE DEMOLITION FOR ALTERATIONS

- A. Drawings showing existing construction and utilities are based on casual field observation and existing record documents only.
  - 1. Verify that construction and utility arrangements are as shown.
  - 2. Report discrepancies to Owner before disturbing existing installation.
  - 3. Beginning of demolition work constitutes acceptance of existing conditions.
- B. Separate areas in which demolition is being conducted from other areas that are still occupied
  - 1. Provide, erect and maintain temporary dustproof partitions of construction indicated on drawings in locations of work.
- C. Maintain weatherproof exterior building enclosure except for interruptions required for replacement or modifications; take care to prevent water and humidity damage.
- D. Remove existing work as indicated and as required to accomplish new work.
  - 1. Remove items indicated on drawings.
  - 2. Remove rotted wood, corroded metals, and deteriorated masonry and concrete; replace with new construction specified.
- E. Services (including but not limited to HVAC, Plumbing, Fire Protection, Electrical and Telecommunications): Remove existing systems and equipment only as needed to perform scope of work.
  - 1. Maintain existing active systems that are to remain in operation; maintain access to equipment and operational components.
  - 2. Where existing active systems serve occupied facilities but are to be replaced with new services, maintain existing systems in service until new systems are complete and ready for service.
  - 3. Verify that abandoned services serve only abandoned facilities before removal.
  - 4. Remove abandoned pipe, ducts, conduits and equipment, including those above accessible ceilings; remove back to source of supply where possible, otherwise cap stub and tag with identification.
- F. Protect existing work to remain.
  - 1. Prevent movement of structure; provide shoring and bracing if necessary.
  - 2. Perform cutting to accomplish removals neatly and as specified for cutting new work.
  - 3. Repair adjacent construction and finishes damaged during removal work.
  - 4. Patch as specified for patching new work.

## 3.5 DEBRIS AND WASTE REMOVAL

- A. Remove debris, junk and trash from site. Do not allow demolished materials to accumulate on site. See Division 01 74 19 for compliance with Waste Management requirements.
- B. Remove from site all materials not to be reused on site.
- C. Leave site in clean condition, ready for subsequent work.
- D. Clean up spillage and wind-blown debris from public and private lands.

## 3.6 SCHEDULE

- A. Items for Protection during Demolition and Construction:
  - 1. Common spaces and exterior walkways, including entryways.
  - 2. Adjacent construction.
  - 3. As required.

## **END OF SECTION**

## SECTION 06 20 00 INTERIOR FINISH CARPENTRY

## PART 1 GENERAL

#### 1.1 SUMMARY

- A. Section includes installation of interior finish carpentry items including but not limited to:
  - 1. Window casing,
  - 2. Interior wood trim,
  - 3. Miscellaneous auxiliary materials, fasteners, connectors and accessories.

#### 1.2 Related Sections

- A. Section 07 92 00 Joint Sealants
- B. Section 09 21 00 Gypsum Wallboard
- C. Section 09 91 00 Painting

#### 1.3 REFERENCES

- A. Standards and References:
  - 1. PS20 American Softwood Lumber Standard
  - 2. AWS Architectural Woodwork Standards
  - 3. WCLIB Standard Grading Rules No. 17
  - 4. WWPA Western Lumber Grading Rules

#### 1.4 SUBMITTALS

- A. Submit in accordance with Section 01 33 00 and the following:
  - 1. Product Data: For each product and material specified.
  - 2. Include grading certifications and moisture certifications if requested by Owner.
- 1.5 QUALITY ASSURANCE
  - A. Refer to Section 01 40 00 Quality Requirements.
  - B. Regulatory: Comply with requirements of the AHJ.
  - C. Grading and Marking: Identify lumber and sheet products by official grade mark.
    - 1. Lumber: Mark each piece or each bundle of small pieces of lumber with the grade mark of a recognized association or independent inspection agency certified by the ALSC Board, to grade the species used.

## 1.6 DELIVERY, STORAGE AND HANDLING

- A. Delivery, Storage and Handling:
  - 1. Deliver finish carpentry to jobsite only after painting, wet work, grinding, and similar operations are completed. Maintain environmental conditions at the site, including both storage and installation areas as recommended by manufacturer and fabricator.
  - 2. Protect from damage at all times.

#### 1.7 PROJECT SITE CONDITIONS

- A. Environmental Requirements:
  - 1. Building shall be thoroughly dry, finish work completed and HVAC system operational maintaining temperature and relative humidity at occupancy levels for remainder of the construction period before finish woods are placed in it.

- 2. Maintain ambient relative humidity at the site, for both storage and installation.
- 3. Acclimate materials prior to installation as recommended by manufacturer.
- B. Refer to AWS Section 2, for additional requirements.

## PART 2 PRODUCTS

## 2.1 Materials

- A. Casing Header: 1" x 3" MDF Flat stock.
- B. Casing Legs: 9/16" x 2-1/2" MDF Flat stock.
- C. Casing Sill: Acrylic solid surfacing .5" nominal sheet thickness.
- D. Casing Apron: 9/16" x 2-1/2" MDF Flat stock.
- E. Jamb Liner: <sup>1</sup>/<sub>2</sub>" x 1-3/8" Clear Poplar S4S. Bullnose profile.
- F. Moisture Content (at time of delivery to job site) Maximum 9 percent.
- G. Comply with AWS "Custom" Grade quality standards. AWS Section 6.

## 2.2 ACCESSORIES AND HARDWARE

- A. Acrylic solid surface: Acceptable manufacturers-Hi-Macs, Living Stone, Wilsonart International, Solid surface or acceptable. Pattern and Finish to be selected by owner from Manufacturers standard line.
- B. Glue for Woodwork: Aliphatic-resin, polyurethane, or resorcinol wood glue, waterproof for work subject to moisture; AWS Type I or Type II, best quality for intended use.
- C. Rough Hardware:
  - 1. Provide necessary nails, screws and the like, or material, type, size and finish as required for each substrate condition, for secure anchorage.
  - 2. Use recessed screws, finish or casing nails for exposed work, unless otherwise indicated.
  - 3. Fastenings/Quantities: Furnish as necessary whether indicated or not.
- D. Miscellaneous Items: Provide miscellaneous items required for completion of architectural woodwork as indicated with quality consistent with that specified for related woodwork.

## PART 3 EXECUTION

## 3.1 PREPARATION

- A. Field Verification:
  - 1. Measurements: Take dimensions necessary prior to installation.
  - 2. Verify adequacy of support framing.
  - 3. Verify mechanical, electrical and building items affecting work of this section are placed and ready to receive this work.
- B. Verify moisture content of finish carpentry materials; do not install materials that are wet, moisture damaged or mold damaged. Condition materials to average prevailing temperature and humidity in installation areas for a minimum of twenty-four (24) hours prior to installing interior finish carpentry.
- C. Protect surrounding areas or surfaces to preclude damage during installation.

## 3.2 INSTALLATION

- A. Install work in accordance with referenced AWS Manual for "Custom" Quality Standard unless otherwise specified.
  - 1. Carefully scribe work butting other components with maximum 1/32 inch gap.

- 2. Prior to securing items, adjust to ensure proper matching at joints and correct alignment throughout their length. Shim as required using concealed shims.
- 3. Ease exposed edges of finish work to match existing adjacent.
- 4. Set and secure materials and components in place, plumb and level with tight joints.
- 5. Do not use additional overlay trim to conceal larger gaps unless specifically approved by Owner after review of conditions of installation.
- 6. Miter casings and moldings where indicated or directed.
- 7. Use finish nails except where screws required or other fastening indicated.
- 8. Set nails and screws for puttying. Countersink fasteners. Putty recesses.
- 9. Where screw attachment required, space screws at equal intervals.
- 10. Select and cut material to exclude damaged, marked or defective areas.
- 11. Provide for thermal and building movements.
- B. Erection Tolerances:
  - 1. Maximum variation from true positions: 1/32 inch.
  - 2. Adjoining Surfaces of Same Material: No variance permitted.
  - 3. Maximum offset from true alignment with abutting materials: 1/32 inch.
  - 4. Final Adjustment and Cleaning: Whenever the hardware installation is made more than one (1) month prior to acceptance of the Work, make final adjustment and check of hardware during the week immediately prior to acceptance, unless otherwise directed by the Owner's Representative.
  - 5. Clean and re-lubricate operating items as necessary.
  - 6. Make final adjustment of locksets and closers to compensate for operation of heating and ventilating systems under the supervision of manufacturer's representative.
  - 7. At completion of work, factory representatives for door closers and locksets are required to inspect and adjust their materials.
  - 8. Turn over to Owner one (1) copy of template and installation instructions for each type of hardware.
  - 9. Make further adjustments required during one (1)-year guarantee period.
- C. Miscellaneous: Install other items necessary to complete normal finish carpentry work.

## 3.3 ADJUSTMENT, CLEANING, FINISHING, AND PROTECTION

- A. Fitting and Adjustment: Make final fitting and adjustments as required.
- B. Repair or replace damaged, stained, scratched or otherwise disfigured work. Repairs shall match undamaged work, replace items where repairs are noticeable from one (1') foot distance.
- C. Remove dirt and foreign materials from woodwork and casework on exposed and semi-exposed surfaces upon completion of installation. Clean interior and exterior surfaces; clean and polish hardware.

## **END OF SECTION**

## SECTION 07 84 00 FIRESTOPPING

## PART 1 GENERAL

## 1.1 CONTRACT CONDITIONS

A. Work of this Section is bound by the Contract Conditions and Division 1, bound herewith, in addition to this Specification and accompanying Drawings.

#### 1.2 WORK INCLUDED

- A. In accordance with governing laws, regulations, codes, and requirements; seal Openings through Fire-rated Assemblies as required to prevent the passage or spread of Flame, Smoke, and Hot Gases, including the following:
  - 1. Piping, Ductwork, Cable, and Conduit passing through Fire-rated Walls, Floors, and Ceilings.
  - 2. Open Joints located between adjacent Fire-rated Walls, Floors, & Ceilings.
  - 3. Open Joints located between Exterior Walls and Floor edges.
  - 4. Open Cells between Steel Decking and adjacent Fire-rated Construction.

#### 1.3 RELATED WORK SPECIFIED IN OTHER SECTIONS

A. Joint Sealants: Section 07 92 00.

#### 1.4 WORKER'S QUALIFICATIONS

A. Employed by or acceptable to Fire Stopping Manufacturer and with at least 2- years' successful experience performing Work specified herein.

## 1.5 REGULATORY AGENCY REQUIREMENTS

- A. Firestopping shall comply with governing Building Code requirements, including successfully passing Hose Stream Tests specified in IBC Sections 712 & 713.
- 1.6 COORDINATION
  - A. Coordinate with other Trades affecting or affected by Work of this Section.

## 1.7 CERTIFICATE OF COMPLIANCE

A. Upon Work completion, submit Manufacturer's written certification that Firestopping has been installed in accordance with these Specifications and in compliance with Regulatory Agency Requirements.

#### 1.8 FIELD MOCK UP

- A. Provide typical examples of each type of Fire Stopping for Owner's review.
- B. Re-prepare, if necessary, until Mock Ups are accepted.
- C. Accepted Mock Ups represent minimum standard of acceptability, and Work of lesser quality is subject to rejection.
- D. Approved Mock Ups may be used on Project Work.

## 1.9 PRODUCT DELIVERY, STORAGE, & HANDLING

- A. Deliver Products to Jobsite in original unopened Containers. Save Containers for Owner's inspection.
- B. Protect Products against damage.

- C. Do not exceed Product "shelf life".
- D. Immediately remove from Project Site any damaged or out-of-date Products.

#### 1.10 ENVIRONMENTAL REQUIREMENTS

A. Perform no Work when Work Conditions exceed Fire Stopping Manufacturers' specified limits.

#### 1.11 ADVANCE NOTICES

A. Notify Owner at least 48 hours prior to covering-over Work of this Section, so that Inspections can be made.

## PART 2 PRODUCTS

#### 2.1 FIRESTOPPING

- A. Manufacturer: Firestop Systems, Hilti, Specified Technologies Inc., STI, 3M, or approved.
- B. Material: Free of Asbestos, Halogens, Lead, Flammable Solvents, or Volatile Solvents.
- C. Maximum VOC Emission: 250 g/l.
- D. Type: Caulk, Wrap, Strip, Sheet, Mortar, Collars, Foams, Pillows, Pads, Board, or Putty as required by conditions of use.
- E. Fire-resistiveness: Rated for use as Through-Penetration Fire stopping in accordance with ASTM E-814 or UL 1479.
- F. Performance Requirements: Firestopping shall be flexible, moisture resistant, and it shall not dissolve, re-emulsify, leach, break-down, deteriorate, shrink, or pull away from contact surfaces.
- G. Paintability: Fire Stopping, if and where exposed to view, shall be paintable or capable of receiving Finish Materials where so specified in other Sections.

#### 2.2 OTHER REQUIRED PRODUCTS

A. Collars, Cable Pathways, Grommets, Plugs, and other Devices necessary to prevent Fire or Smoke passage.

### PART 3 EXECUTION

#### 3.1 EXISTING CONDITIONS

- A. Verify that Surfaces to receive Fire Stopping are clean, dry, and free from Dust, Oil, Grease, Rust, Lacquer, loose Mortar, Ice, Frost, or other Bond-reducing Matter.
- B. Allow Concrete Surfaces to cure at least 4 weeks before applying Sealant.
- C. Prior to starting Work, notify General Contractor about defects requiring correction.
- D. Do not start Work until conditions are satisfactory.

#### 3.2 PROTECTING WORK OF OTHER SECTIONS

- A. Protect against damage and discoloration caused by Work of this Section.
- B. Do not contaminate adjacent Materials.
- C. Mask Surfaces adjacent to Fire Stopping as required for protection.
- D. Do not remove adjacent Pipe Insulation.

## 3.3 SURFACE PREPARATION

A. Remove Dust, Dirt, Wax, Moisture, Ice, Frost, and any other Foreign Matter from Surfaces to receive Fire Stopping.

B. If and where necessary, provide Backing Support to receive Fire Stopping.

## 3.4 PRIMING

- A. If and where so recommended by Firestopping Manufacturer, prime Surfaces to receive Firestopping.
- B. Follow Primer Manufacturer's instructions.

## 3.5 FIRESTOPPING INSTALLATION

- A. Follow Manufacturer's instructions and Building Code requirements.
- B. Fill Openings as required to ensure effective Fire and Smoke Barrier.
- C. Install flush with adjacent surface.
- D. Remove excess Fire stopping and any Masking Materials.
- E. Leave exposed Surfaces neat and smooth.

## 3.6 PRODUCT CLEANING & REPAIRING

- A. Including Work of other Trades, clean, repair and touch-up, or replace when directed, Products which have been soiled, discolored, or damaged by Work of this Section.
- B. When removing spilled or excess Firestopping, do not damage adjacent Surfaces.
- C. Remove Debris from Project Site upon Work completion, or sooner if directed.

## **END OF SECTION**

## SECTION 07 92 00 JOINT SEALANTS

## PART 1 GENERAL

## 1.1 CONTRACT CONDITIONS

A. Work of this Section is bound by the Contract Conditions and Division 1, bound herewith, in addition to this Specification and accompanying Drawings.

## 1.2 EXTENT OF WORK

- A. Caulk Exterior Joints as follows:
  - 1. Masonry Wall Control Joints: Modified Silicone (STPe) Sealant with Sand matching Mortar color impregnated into Sealant surface to approximate Mortar Joint appearance.
  - 2. Joints around Window Frames, Door Frames, and other Openings in Exterior Walls: Modified Silicone (STPe) Sealant.
  - 3. Joints between Floor and bottom of Door Frames: Modified Silicone (STPe) Sealant.
  - 4. Joints between adjacent Dissimilar Materials: Modified Silicone (STPe) Sealant.
  - 5. Elsewhere caulking is shown on Drawings or required to weatherproof Building: Modified Silicone (STPe) Sealant.
- B. Caulk within Exterior Frame Walls as follows:
  - 1. Space between Wall Framing Members and Windows, Doors, and other Openings where subject to Air-infiltration: Foam Air-Infiltration Sealant.
  - 2. Space beneath Wall Base Plates: Foam Air-Infiltration Sealant.
- C. Caulk Interior Joints as follows:
  - 1. Masonry Wall Control Joints: Acrylic Latex Sealant. If and where Joint is exposed to view impregnate Joint with Sand matching Mortar color to approximate Mortar Joint appearance.
  - 2. Joints around Window Frames, Door Frames, and other Openings in Exterior Walls: Acrylic Latex Sealant.
  - 3. Joints between Resilient Flooring: Modified Silicone (STPe) Sealant.
  - 4. Joints between adjacent Dissimilar Materials: Acrylic Latex Sealant.
  - 5. Elsewhere caulking is shown on Drawings or required to fill Open Joints: Acrylic Latex Sealant.

#### 1.3 RELATED WORK SPECIFIED IN OTHER SECTIONS

A. Sealant-type Firestopping: Section 07 84 00.

## 1.4 COORDINATION

A. Coordinate with other Trades affecting or affected by Work of this Section.

## 1.5 INSTALLER'S QUALIFICATIONS

A. Installer must have successfully completed at least 2 similar Projects, and be in full-time business performing Work of this type.

#### 1.6 FIELD MOCK UP

- A. Provide examples of each type of Joint Sealant for Owner's review.
- B. Prepare, if necessary, until Mock Up is accepted.
- C. Accepted Mock Ups represent minimum standard, and Work of lesser quality is subject to rejection.
- D. Approved Mock Ups may be used on Project Work.

#### 1.7 CERTIFICATE OF COMPLIANCE

A. Submit, upon Work completion, Manufacturer's written certification that specified Sealants have been properly installed.

#### 1.8 PRODUCT DELIVERY, STORAGE, & HANDLING

- A. Protect against damage and discoloration.
- B. Store in original, tightly sealed Containers, and with original legible Labels thereon. Do not open Containers or remove Labels until Owner reviews.
- C. Do not exceed Sealant shelf life.

#### 1.9 WEATHER REQUIREMENTS

- A. Perform no Work when weather exceeds Manufacturer's specified limits.
- B. Prohibited Air Temperature:
  - 1. Minimum: 40°F and falling.
  - 2. Maximum: 90°F and rising.

#### 1.10 WARRANTY

- A. Warrant exterior Joint Sealant Work for 10 years following Project Substantial Completion date that Sealants will not lose their adhesion or cohesion.
- B. Work of this Section will remain weatherproof, and Contractor will repair and/or replace without additional cost to Owner any water leaks and resulting damage to Building Materials and/or Building Contents as may occur under normal usage within Warranty Period.

## PART 2 PRODUCTS

#### 2.1 SEALANTS - GENERAL

- A. Compatibility: Provide joint sealants, backings, and other related materials that are compatible with one another and with joint substrates under conditions of service and application, as demonstrated by joint-sealant manufacturer, based on testing and field experience.
- B. Colors of Exposed Joint Sealants: Match existing.

## 2.2 MODIFIED SILICONE (STPE) SEALANT

- A. Manufacturer & Brand: Sonneborn Sonolastic 150, or approved.
- B. Material: 1-component Silyl Terminated Polyester.
- C. Manufacturing Standard: ASTM C-920, Type S, Class 25, Grade NS.
- D. ASTM C-661 Shore A Hardness Range: 15-20.
- E. Joint Movement Range: Plus 100% to Minus 50%.
- F. Minimum Elongation: 1200%.

## 2.3 SILICONE SEALANT

- A. Manufacturer & Brand: Contractor's choice.
- B. Components: 1.
- C. Manufacturing Standard: ASTM C-920, Type S, Class 25, Grade NS.
- D. Required Ingredient: Mildew Inhibitor.
- E. Cure Method: Neutral.
- F. ASTM C-661 Shore A Hardness Range: 15-20.

- G. Joint Movement Range: Plus 100% to Minus 50%.
- H. Minimum Elongation: 1200%.

#### 2.4 ACRYLIC LATEX SEALANT

- A. Manufacturer & Brand: Contractor's choice.
- B. Components: 1.
- C. Manufacturing Standard: ASTM C-834.
- D. Minimum ASTM C-736 Recovery: 75%.
- E. Joint Movement Range: Plus or Minus 7<sup>1</sup>/<sub>2</sub> %.

#### 2.5 FOAM AIR-INFILTRATION SEALANT

A. Manufacturer & Brand: Grace Polycel One, or approved.

#### 2.6 SEALANT COLORS

- A. Foam Sealant: Contractor's choice.
- B. Silicone Sealant: Clear Translucent, unless otherwise indicated.
- C. All Other: Approximate color of Adjacent Surfaces, unless otherwise indicated, and subject to Owner's approval. Obtain Owner's instructions if Sealant is adjacent to more than 1 different color.

#### 2.7 PRIMER & SURFACE CONDITIONER

A. Manufacturer & Type: Recommended by Sealant Manufacturer.

#### 2.8 BACKER ROD

- A. Manufacturer & Brand: Nomac SOF Rod.
- B. Material: Polyolefin Open & Closed-cell, soft-rod, non-off gassing, and recommended by Sealant Manufacturer for conditions of use.
- C. Chemically inert. Non-absorbing.
- D. Diameter: 25% greater than Joint width.
- E. Extent of Work: Provide for all Sealants, except Foamed types.

#### 2.9 BOND BREAKER TAPE

- A. Manufacturer & Brand: Contractor's choice.
- B. Material: Polyethylene Tape, or approved.
- C. Extent of Work: Where Backer Rod cannot be used, provide Tape where necessary to prevent 3sided adhesion of Sealant to Substrate.

#### 2.10 FOAM SEALANT DAMS

- A. Material: Contractor's choice.
- B. Minimum UL Fire Resistance Rating:
  - 1. At Dams Remaining in Place: Match adjacent Wall or Floor Rating.
  - 2. At Dams to Be Removed: None required.
- 2.11 SEALANT MIXING
  - A. Follow Sealant Manufacturer's directions.

## PART 3 EXECUTION

#### 3.1 EXISTING CONDITIONS

- A. Verify that Joints to be sealed are clean, dry, and free from Dust, Oil, Grease, Rust, Lacquer, loose Mortar, Ice, Frost, or other Bond-reducing Matter. If necessary, remove Bond-reducing Matter by grinding.
- B. Verify that Sealants are compatible with Substrate.
- C. Prior to starting Work, notify General Contractor about defects requiring correction.
- D. Do not start Work until conditions are satisfactory.

#### 3.2 PROTECTING WORK OF OTHER SECTIONS

- A. Protect against damage and discoloration caused by work of this Section.
- B. Mask Surfaces adjacent to Joints as required for complete protection.

#### 3.3 SURFACE PREPARATION

A. Remove Dust, Dirt, Moisture, and any other Foreign Matter from Joints to be sealed.

#### 3.4 PRIMING

- A. Unless otherwise recommended by Sealant Manufacturer, prime Surfaces to receive Sealant.
- B. Apply with Bristle Brush.
- C. Do not flood surfaces.

## 3.5 INSTALLATION - GENERAL

A. Follow Manufacturers' instructions.

#### 3.6 BACKER ROD INSTALLATION

- A. Using dry Wheeled Tool, install Backer Rod behind Sealant in accordance with Sealant Manufacturer's instructions. Do not use Lubricants to ease installation.
- B. Provide in continuous, one-piece lengths where practicable. Where discontinuous pieces are necessary, butt Rod Joints neatly and snugly.
- C. Depth behind adjacent Surface: Approximately 1/2 Joint width (1/4 inch minimum and 5/8 inch maximum).
- D. Do not stretch, twist, puncture, or tear Rods. Replace any damaged Rods.

### 3.7 DAM INSTALLATION

A. Provide around Wall and Floor Penetrations to receive Foam Penetration Sealant.

## 3.8 FOAM SEALANT INSTALLATION

- A. Inject Sealant continuously until Opening is filled.
- B. If Opening is not filled within Sealant Snap Time or maximum of 3 minutes, stop application for at least 15 minutes before resuming work.
- C. Trim cured Foam flush with Adjacent Surface.
- D. Remove any combustible Dams.

### 3.9 MODIFIED SILICONE (STPE) & ACRYLIC LATEX SEALANT INSTALLATION

- A. Apply in accordance with Manufacturer's instructions using Hand or Pressure Gun type Dispenser.
- B. Size Gun Nozzle to fit Joint.
- C. Force Sealant into Joints firmly against Joint Sides to fill Joints and Voids solid; superficial pointing with Skin Bead not acceptable.
- D. Prevent 3-sided adhesion of Sealant to Substrate.
- E. Install Sealant flush with Adjacent Surface.
- F. Within 10 minutes after installation, and using Dry Tool finish Sealant to smooth, uniform, and slightly concave shape.
- G. Remove excess Sealant and Masking Materials, if any, immediately after Sealant installation.
- H. Leave Sealant Surfaces neat and smooth.

#### 3.10 WASTE MANAGEMENT

A. Place used Sealant Tubes, Dispensers, and Pails in Hazardous Materials containers.

## 3.11 PRODUCT CLEANING & REPAIRING

- A. Including Work of other Trades, clean, repair and touch-up, or replace when directed, Products which have been soiled, discolored, or damaged by Work of this Section.
- B. Remove Debris from Project Site upon Work completion, or sooner if directed.

## **END OF SECTION**

#### SECTION 09 21 00 GYPSUM WALLBOARD

## PART 1 GENERAL

#### 1.1 SUMMARY

- A. Gypsum wallboard including but not limited to:
  - 1. Minor repairs necessary to repair damage on the interior walls that may occur adjacent to Work.
  - 2. Joint treatment and accessories.

#### 1.2 RELATED SECTIONS

- A. Section 06 20 00 Interior Finish Carpentry
- B. Section 07 92 00 Joint Sealants

#### 1.3 REFERENCE STANDARDS

- A. ASTM C 475/C 475M Standard Specification for Joint Compound and Joint Tape for Finishing Gypsum Board; 2002. (Reapproved 2007).
- B. ASTM C 840 Standard Specification for Application and Finishing of Gypsum Board; 2011.
- C. ASTM C 1396/C1396M Standard Specification for Gypsum Board; 2011.
- D. ASTM E72 Standard Test Methods of Conducting Strength Tests of Panels for Building Construction; 2005.
- E. ASTM E84 Standard Test Method for Surface Burning Characteristics of Building Materials; 2013a.
- F. GA-216 Application and Finishing of Gypsum Board; Gypsum Association; 2010.
- G. GA-600 Fire Resistance Design Manual; Gypsum Association; 2009.
- H. UL (FRD) Fire Resistance Directory; Underwriters Laboratories Inc.; current edition.

#### 1.4 SUBMITTALS

A. Refer Section 01 33 00 for submittal requirements including but not limited to the following:
1. Product Data: Provide manufacturer's data on partition head to structure connectors, showing compliance with requirements.

#### 1.5 QUALITY ASSURANCE

A. Installer Qualifications: Company specializing in performing gypsum board application and finishing, with minimum three (3) years of documented experience.

## PART 2 PRODUCTS

#### 2.1 GYPSUM BOARD ASSEMBLIES

- A. Provide completed assemblies complying with ASTM C840 and GA-216.
- B. Fire Rated Assemblies: Provide completed assemblies complying with applicable code.
- C. Gypsum Association File Numbers: Comply with requirements of GA-600 for the particular assembly.

## 2.2 BOARD MATERIALS

#### A. Manufacturers:

1. CertainTeed Corporation.

- 2. Georgia-Pacific Gypsum.
- 3. National Gypsum Company.
- 4. USG Corporation.
- 5. Or accepted.
- B. Gypsum Wallboard: Paper-faced gypsum panels as defined in ASTM C1396/C1396M; sizes to minimize joints in place; ends square cut. Provide completed assemblies complying with ASTM C840 and GA-216.
  - 1. Regular Type:
    - a. Application: Use for vertical surfaces and ceilings.
    - b. Thickness: 1/2 inch to match existing adjacent surfaces.
    - c. Edges: Tapered.
  - 2. Fire Resistant Type: Complying with Type X requirements; UL or WH rated.
    - a. Application: Use for vertical surfaces and ceilings.
    - b. Thickness: 5/8 inch to match existing adjacent surfaces.
    - c. Edges: Tapered.
  - 3. Joint Treatment: ASTM C474 and ASTM C840, 3-coat system, paper or fiberglass tape.

#### 2.3 ACCESSORIES

A. Nails and screws of type and size to suit application; to rigidly secure materials in place.

## PART 3 EXECUTION

#### 3.1 EXAMINATION

- A. Verify that field conditions are acceptable and are ready to receive work.
- B. In the event of any discrepancies between job site conditions and the drawings, stop work immediately. Immediately contact the Owner and report the nature, extent and impact of the discrepancy. Do not proceed with any and all work relating to the discrepancy until a resolution has been attained.
- C. If substrate preparation is the responsibility of another installer, notify Owner of unsatisfactory preparation before proceeding.
- D. Commencement of construction or installation means acceptance of existing conditions by Contractor as suitable for construction or installation.
- E. Any work which is not acceptable due to a discrepancy which has not been called to the attention of the Owner shall be repaired or replaced to conform to the original intent of the drawings at no additional cost to the Owner.

## 3.2 GYPSUM BOARD INSTALLATION

- A. Comply with ASTM C 840, GA-216, and manufacturer's instructions. Install to minimize butt end joints, especially in highly visible locations.
- B. Fire-Rated Construction: Install gypsum board in strict compliance with requirements of assembly listing.

#### 3.3 INSTALLATION OF TRIM AND ACCESSORIES

A. Corner Beads: Install at external corners, using longest practical lengths.

#### 3.4 JOINT TREATMENT

- A. Finish gypsum board in scheduled areas in accordance with levels defined in ASTM C 840.
- B. Level 4: Walls and ceilings to receive paint finish or wall coverings, unless otherwise indicated.

- C. Tape, fill and sand exposed joints, edges and corners to produce smooth surface ready to receive finishes.
- D. Feather coats of joint compound so that camber is maximum 1/32 inch.

## 3.5 TOLERANCES

A. Maximum Variation of Finished Gypsum Board Surface from True Flatness: 1/8 inch in 10 feet in any direction.

#### 3.6 CLEANING AND PROTECTION

- A. Clean soiled surfaces with cleaning solution.
- B. Touch-up, repair or replace damaged products / materials / connections before Substantial Completion.
- C. Protect installed products until completion of project.

## **END OF SECTION**

## SECTION 09 91 00 PAINTING

## PART 1 GENERAL

#### 1.1 SUMMARY

- A. Section Includes:
  - 1. Painting of surfaces as required for a complete paint job adjacent to areas of Work, including:
    - a. Surface preparation.
    - b. Field applied primers, sealers, coatings and paints.
    - c. Pre-paint off-site all interior finish trim.
    - d. Painting and coating schedule.

#### 1.2 RELATED SECTIONS

- A. Section 06 20 00 Interior Finish Carpentry
- B. Section 07 92 00 Joint Sealants
- C. Section 09 21 00 Gypsum Wallboard

#### 1.3 **REFERENCES**

- A. ASTM International (ASTM):
  - 1. ASTM D523 Standard Test Method for Specular Gloss.
  - 2. ASTM D5324 Standard Guide for Testing Water-Borne Architectural Coatings.
- B. The Master Painters Institute (MPI): Tel 1-888-674-8937, Fax 1-888- 211-8708, Email info@paintinfo.com, Web Site http://www.paintinfo.com
  - 1. MPI Approved Product List.
  - 2. MPI Architectural Painting Specification Manual.
- C. United States Environmental Protection Agency (EPA):
  - EPA 40 CFR Part 59 (AD-FRL-6149-71 RIN 2060 National Volatile Organic Compound Emission Standards for Architectural Coatings, Final Rule, Federal Register / Vol. 63, No.176, September 11, 1998/Rules and Regulations).
  - 2. Web Site http://www.epa.gov/ttn/uatw/183e/aim/fr1191.txt

## 1.4 COORDINATION

- A. Refer to Section 01 31 00 Project Management and Coordination for additional requirements including the following:
  - 1. Pre-Installation Conference:
    - a. Attendance: Contractor, painting subcontractor, Owner and others as requested to attend.
    - b. Meeting Time: Minimum two (2) weeks before beginning work of this Section and work of related Sections affecting work of this Section and as necessary to meet Project Schedule.
    - c. Location: Project Site.

#### 1.5 SUBMITTALS

- A. Product Data: Provide in the same order as scheduled by this Section:
  - 1. Manufacturer's Product Data Sheets for each product.
  - 2. Product/Label Analysis for paint products:
    - a. Pigment and vehicle percentages by weight.
    - b. Pigment composition analysis, including fillers in percent by weight.
    - c. Vehicle composition analysis, including resins, solvents and additives by weight.

- 3. Material Data Safety Sheets (MSDS):
  - a. Solvents, driers, additives and fillers.
  - b. Volatile organic compounds (VOC) emissions in grams per liter.
- B. Chip Color Samples: Manufacturer's complete selection.
- C. Paint Drawdown Color Samples: Size not less than 8 by 10 (8"x10") inch draw- down for each color selected for final acceptance prior to beginning work.
  - 1. Label back of each drawdown with manufacturer, product, color name and number, and gloss level.
  - 2. Furnish additional samples as required for acceptance of colors, finishes and textures.
  - 3. Retain approved samples for reference.

#### 1.6 CLOSEOUT SUBMITTALS

- A. Refer to Section 0 133 00 Submittal Procedures,
- B. Maintenance Data: Product data sheets, manufacturer's application instructions, MSDS, product color name and number, cleaning instructions and spot repair and repaint instructions.
- C. Invoices and other data as necessary to verify quantities of each paint product suitable for coverage in conformance to manufacturer's instructions.

#### 1.7 MAINTENANCE MATERIAL SUBMITTALS

- A. Minimum one (1) gallon of each paint and coating type and color.
- B. Identify each container as to manufacturer, product, color name, and number with minimum five (5") inch press type. Tape over with clear tape.
- C. Include manufacturer's instructions and SDS for each product submitted
- D. Turn over to Owner prior to project completion. Obtain signed receipt.

#### 1.8 QUALITY ASSURANCE

- A. Manufacturer Qualifications:
  - 1. Manufacturer: Employ full time, locally available architectural product representative, technical field representative, testing equipment and services as necessary to perform inspections and to determine compliance with manufacturer's instructions and provisions of Contract Documents.
- B. Applicator Qualifications:
  - 1. Able to document minimum ten (10) years continuous experience in commercial quality projects of similar type and scope.
  - 2. Employ qualified journeymen painters with apprentices under direction of qualified journeymen, conforming to trade regulations.
- C. Field Samples:
  - 1. Minimum three (3), ten (10) square foot area field sample for each accepted color and substrate type. Provide as a step-down field sample, showing each step of system, including surface preparation.
  - 2. Locate as accepted by Owner.
  - 3. Protect and retain accepted field samples as standard of quality for work of this Section.
  - 4. Accepted field samples may be incorporated into finished work.
- D. Work of this Section to be performed by or under direct supervision of one (1) installer.
- E. A pre-application meeting per General Requirements is required between all parties including painting Sub-contractor, Contractor, paint manufacturer's representative and Owner before work of these sections begin.

#### 1.9 DELIVERY, STORAGE AND HANDLING

- A. Conform to manufacturer's instructions.
- B. Deliver in unopened, sealed containers, bearing manufacturer's original labels with manufacturer's brand name, product name and number, color designation, surface preparation, mixing and reducing instructions, coverage, drying time, clean-up instructions, MSDS and VOC content. Include invoice statements showing quantities of each paint product. Submit to Owner upon request as a means to verify quantities suitable for coverage.
- C. Store and utilize paint in original containers bearing manufacturer's label for ease of identification. Do not put paint in containers bearing labels for other products.
- D. Store at ambient temperature between 45 degrees F and 90 degrees F. Store and mix material outside building.
- E. Take special safety precautions against hazards from toxic and flammable materials.
- F. Place paint and solvent contaminated cloths and materials, subject to spontaneous combustion, in containers and remove from job site each day.

## 1.10 FIELD CONDITIONS

- A. Environmental Requirements: Do not apply paints and coatings at surface and air temperatures below 50 degrees F, except as specified by this Section or as instructed or accepted by manufacturer.
- B. Weather: Do not apply exterior coatings when precipitation is predicted or appears imminent.
- C. Ventilation: Maintain continuous air exchange ventilation. Move moisture, odors and fumes from painting to outside of building.
- D. Illumination: Maintain lighting level of 50 foot candles measured at mid height at substrate surfaces.

#### 1.11 WARRANTY

A. Manufacturer: Five (5) year materials warranty.

## PART 2 PRODUCTS

#### 2.1 MANUFACTURERS

- A. Benjamin Moore products are specified as the basis of design. The following manufacturers are acceptable:
  - 1. Benjamin Moore, Kelly-Moore.
  - 2. Miller Paint Company.
  - 3. Rodda Paint, Cloverdale.
  - 4. Sherwin-Williams.
- B. Substitution Requests: Submit for acceptance under provisions of Section 01 60 00 Product Requirements.
  - 1. Indicate that manufacturer will conform to the specified Qualifications, including requirement for manufacturer to employ and maintain full time architectural product representatives, technical field representatives and testing equipment.
  - 2. Product/Label Analysis: Submit indicating pigments and vehicles in percentages by weight and composition breakdown of pigments and vehicles in percentages by weight.

# 2.2 PERFORMANCE CRITERIA

A. Single Source Responsibility: Supply primers, intermediate and finish coats for each paint and coating system from a single manufacturer, except as otherwise specified.

- B. Surface Preparation: Conform to MPI Architectural Painting Specifications Manual, SSPC, manufacturer's instructions and provisions of this Section for work as needed to prepare substrates to be free of conditions that may impair adhesion and uniformity.
  - 1. Remove bond breakers, dust, foreign matter and surface irregularities.
  - 2. Prepare to prevent bleed-through of substrate material.
- C. Paint System Application: Conform to MPI Architectural Painting Specifications Manual and manufacturer's instructions.
  - 1. Paint Grade: Conform to Premium Grade, except as otherwise specified.
    - a. Minimum one (1) primer coat and two (2) finish coats, except as otherwise specified.
    - b. Additional coats as necessary to cover with no holidays or other surface imperfections.
  - 2. Dry film thickness (DFT) and wet film thickness (WFT), as instructed by manufacturer.

## 2.3 MATERIALS

- A. Painting and Coating Schedule: Refer to Schedule at end of this Section for products specified for specific finishes.
- B. Surfaces Not Scheduled for Paints and Coatings: Where unscheduled surfaces are discovered following Bid, assume premium commercial quality paint or coating, meeting or exceeding Approved Product List, and as instructed by manufacturer's technical representative. Submit to Owner for acceptance prior to beginning work.
- C. Coatings: Ready mixed, except catalyzed coatings. Process pigments to consistency for uniform and homogeneous coatings, good flow and brushing qualities, drying or curing free of streaks and sags.

#### 2.4 GLOSS AND SHEEN LEVELS

A. Conform to Gloss and Sheen Levels as tested in accordance with ASTM D523, regardless of that stated by manufacturer product data and shown on paint containers.

GLOSS AND SHEEN LEVELS		GLOSS @ 60	SHEEN @ 85
Gloss Level 1	Matt or Flat	Maximum 5 Units	Maximum 10 Units
Gloss Level 2	Low Sheen	Maximum 10 Units	10 to 35 Units
Gloss Level 3	Eggshell	10 to 25 Units	10 to 35 Units
Gloss Level 4	Satin	20 to 35 Units	Minimum 35 Units
Gloss Level 5	Semi-Gloss	35 to 70 Units	(N/A)
Gloss Level 6	Gloss	70 to 85 Units	(N/A)
Gloss Level 7	High Gloss	More than 85 Units	(N/A)

## 2.5 FINISHES AND COLORS

- A. Field Painting Product Systems and Gloss Levels: As Schedules this Section.
- B. Paint and Stain Colors: Match paint colors at existing building from paint drawdown, as accepted by Owner.

# PART 3 EXECUTION

#### 3.1 EXAMINATION

- A. Verify conditions ready to receive work of this Section before beginning work.
- B. Arrange for adequate lighting, temporary heat, and ventilation.
- C. Maximum Moisture Content of Substrates: Conform to manufacturer's instructions and guidelines. Perform tests using commercial quality electronic moisture meter. Where exceeding

following values, promptly notify Owner and obtain direction before beginning work. 1. Exterior Wood: Fifteen (15%) percent.

# 3.2 MATERIALS TO BE FINISHED

- A. Prepare and finish surfaces of materials, except as specifically excluded or otherwise specified.
- B. Field paint exposed-to-view surfaces, whether or not indicated to receive coatings, except where specifically excluded by Contract Documents.

# 3.3 MATERIALS NOT TO BE FINISHED

- A. Metals: Brass, bronze, copper, stainless steel, pre-finished metal and plated metals other than galvanized metal, except as specifically indicated.
- B. Plastic laminate, melamine and other finished plastic surfacing.
- C. Roofing, masonry, stone and concrete, except as otherwise indicated.
- D. Glass and clear plastic, except as otherwise indicated.
- E. Substrates with specified factory-applied colored finishes and normally unfinished substrates:
  - 1. Includes: Door hardware, electrical switch plates, fabrics, tackboards, porcelain enameled metal fabrications and lighting fixtures.
  - 2. Exception: Wire mold and other normally prefinished items mounted on surfaces receiving coatings: Paint out to match and blend with field surface.
- F. Inaccessible materials permanently enclosed behind building construction and structural components.

## 3.4 SURFACE PREPARATION UNDER WORK OF OTHER SECTIONS

A. Field Substrate Preparation Specified Under Work of Related Sections: Crack free, finished, clean as needed to make substrates suitable for primers and finished coats specified for work of this Section, except minimal spot filling, spackling and other preparation normally performed by work of this Section.

## 3.5 SURFACE PREPARATION PROCEDURES

## A. Conform to:

- 1. MPI Architectural Painting Specification Manual, Surface Preparation.
- 2. SSPC- Surface Preparation Procedures.
- 3. Manufacturer's instructions.
- 4. Contract Document provisions.
- B. Mildew removal:
  - 1. Do not use bleach to remove mold from carbon-based materials. These include paper, cellulous, wood, sucrose (sugar), gypsum board and materials that are considered food for mold.
  - 2. Contact Owner for remediation method for mold contamination of carbon-based materials.
  - 3. Proceed with methods to remove stains as specified for non-carbon based materials.
- C. Wood Products Receiving Opaque Finishes:
  - 1. Clean to remove dirt, bond breakers and all material that is not suitable for paint adhesion to substrate. Remove and replace rotten, cracked, delaminated or water damaged wood prior to applying prime coat.
  - 2. Scrape and sand smooth all knots and pitch streaks prior to applying prime coat.
  - 3. Remove loose and peeling paint. Sand surface smooth.
  - 4. Sand hard glossy surfaces to create profile to promote adhesion of paint coating.
  - 5. Wipe off dust and minor grit prior to applying prime coat.
  - 6. Fill nail holes and fine cracks after primer has dried.
  - 7. Sand smooth and level with surface, ready for finish coat.

- 8. Seal joints between wood surfaces specified in 07 92 00.
- 9. Maintain surface condition for subsequent finish coats.
- D. Back Priming Wood:
  - 1. Prior to installation, back prime concealed faces of panels, moldings, siding and other thin wood, plywood and panel material subject to warping and bowing.
  - 2. Apply two (2) coats of sealer, primer or suitable finish system to balance finish on exposed face.
- E. Surfaces Not Specified by MPI, SSPC, or manufacturer's Instructions: Verify with Owner for surface preparation procedures.

#### 3.6 RECOATING SURFACE PREPARATION

- A. Prepare existing coated substrates as needed to make suitable for work of this Section. Proceed as for new work following initial preparation conforming to Architectural Painting Specification Manual, Surface Preparation, manufacturer's instructions and Contract Document provisions.
- B. Wood, Prior to Recoating:
  - 1. Remove and clean existing deteriorated painted surface down to sound substrate, suitable for new coatings.
  - 2. Sand thick and sharp edges to make feather-edge transitions needed to prevent telegraphing through finished paint surface.
  - 3. Fill and patch checks, blemishes and deteriorated surfaces.

#### 3.7 **PROTECTION**

- A. Take measures to protect surfaces not receiving work of this Section including protection from overspray, adjacent surfaces and downwind surfaces.
  - 1. Provide drop cloths, shields and protective equipment.
  - 2. Repair or replace damaged surfaces caused by failure to provide suitable protection.
- B. Remove or mask electrical outlets and switch plates, mechanical diffusers, escutcheons, registers, surface hardware, fittings, fastenings and other items not receiving coating system.
- C. Correct minor defects and clean substrate surfaces included under work of this Section.
- D. Remove coatings that exhibit surface defects or unsuitable surface adhesion.

#### 3.8 APPLICATION

- A. Conform to manufacturer's instructions, Architectural Painting Specification Manual and provisions of Contract Documents.
- B. Conform to Premium Grade, including application of two (2) finish coats over prepared and primed substrates.
- C. Apply as many additional coats for complete coverage and for acceptable finished appearance, free of holidays and color irregularities.
- D. Back-roll, back-brush and perform other work as necessary to lay down gypsum board fuzz, push spray-applied coatings into surfaces, and to even out and make for smooth, uniform coated surfaces.
- E. Apply primer and each finish coat in slightly different hue as means to verify multiple coat coverage.
- F. Conform to manufacturer's instructions for wet film and dry film thickness of coatings.
  - 1. Verify wet film thickness (WFT) by use of wet film gage during application.
  - 2. Test dry film thickness (DFT) using Tooke or other accepted measuring device.

### 3.9 PATCHING

A. Repair surfaces damaged during construction activities. Spot repair and refinish as necessary for finished appearance prior to Substantial Completion and Owner occupancy.

#### 3.10 REPLACEMENT OF HARDWARE AND MISCELLANEOUS ITEMS

- A. Reinstall items previously removed for painting, including hardware, electrical plates.
- B. Manufacturer's Field Services: Conduct field services by manufacturer's local senior technical field representative.
  - 1. Attend Pre-Construction Conference, view mockups, make intermittent site visits, make final site visit at project completion.
  - 2. Verify conformance to manufacturer's instructions and provisions of Contract Documents for products and procedures.
  - 3. Provide technical assistance to help achieve high quality results.
    - a. Verify mil thickness with wet film gauge, in selected locations.
    - b. Test surfaces with Tooke or approved dry film gauge, for total DFT in selected areas.
  - 4. Promptly notify Owner of suspected non-conforming work and other irregularities.

#### 3.11 ADJUSTING

A. Take measures as necessary and as directed by Owner to repair, prepare and recoat systems not conforming to Contract Document provisions.

#### 3.12 CLEANING

- A. As Work proceeds, promptly remove spilled and splattered paint and coating products so as not to damage surfaces.
- B. Maintain premises free from unnecessary accumulation of tools, equipment, surplus materials and debris.
- C. At conclusion of work, thoroughly clean paint and coatings from surfaces not designated to be painted.
  - 1. Do not scratch or damage surfaces.
  - 2. Verify chemical compatibility of cleaners to materials to be cleaned.
- D. Leave premises neat and clean; free from debris and residue from work of this Section.
- E. Do not dump paint, stains, chemicals and clean/wash painting equipment anywhere in the landscaping around the building, site or property, including the adjoining property.

#### 3.13 EXTERIOR PAINTING AND COATING SCHEDULE

## A. Exterior Primer for Cedar:

- 1. Alkyd-Oil Wood Primer:
  - a. Benjamin Moore, Fresh Start Premium Exterior Primer, Exterior Wood Primer (094), one (1) coat.
- B. Exterior Finish for Fiber Cement Siding:
  - 1. Exterior Two (2)-Coat Acrylic Low Luster/Eggshell Finish (Gloss Level 2).
    - a. Benjamin Moore, Regal Select Exterior High Build, Low Lustre (401), two (2) coats.
    - b. Color: Match existing.
- C. Exterior Finish for Wood Trim:
  - 1. Exterior Two (2)-Coat Acrylic Low Luster/Eggshell Finish (Gloss Level 2).
    - a. Benjamin Moore, Regal Select Exterior High Build, Low Lustre (401), two (2) coats.
    - b. Color: Match existing.

- D. Exterior Finish for Fiberglass Doors:
  - 1. Exterior Two (2)-Coat Acrylic Semi-Gloss/Soft Gloss (Gloss Level 5):
    - a. Benjamin Moore, Regal Select Exterior High Build, Soft Gloss (403), two (2) coats.
    - b. Color: Match existing.

# 3.14 INTERIOR PAINTING AND COATING SCHEDULE

- A. Interior Gypsum Board Primer:
  - 1. Acrylic Primer/Sealer:
    - a. Benjamin Moore, Sure Seal Multi-Purpose Latex Primer Sealer (027).
- B. Interior Wood Primer:
  - 1. Primer for Acrylic Enamel and Alkyd Enamel Finishes:
    - a. Benjamin Moore, Fresh Start enamel Underbody Primer (217).
- C. Interior Finish Coating: Gypsum Board and Wood:
  - 1. Two (2)-Coat Acrylic Finish:
    - a. Benjamin Moore Regal Select Waterborne Interior. Match finish to existing conditions.
      - 1) Walls: Flat or Eggshell.
      - 2) Trim: Semi-Gloss.
      - 3) Doors: Specified above
    - b. Color: Match existing.

# **END OF SECTION**

FIRE SYSTEM MONITORING UPGRADE

#### PART 1 - GENERAL 1.1 GENERAL

- A. The Fire Alarm System for this project shall be a Silent Knight Brand System.
- B. Substitutions of the specified Fire Alarm will be not be allowed.
- C. The scope of this project Includes, but not limited to, the following:
  - 1. Replace the existing fire alarm system in its entirety. All panels, devices, and wire shall be completely demolished and replaced.
  - 2. The existing system is to remain operational at all times until the new system is installed, tested, and approved by the authority having jurisdiction. Once the new system is approved, the existing system shall be demolished. At no time shall any existing wires be connected to the new fire alarm control panel(s).
  - 3. Read the accompanying documents which include the Burien Park Apartments Fire Alarm Code Analysis and the Burien Park Apartments Site Assessment Report.
  - 4. Provide all material, labor, equipment, design, and services necessary to perform the replacement and installation of a complete, fully operational, intelligent (analog) and addressable (digital), low voltage 24 Volts D.C., point identification, microprocessor-based Fire Alarm System, in accordance with the required and advisory provisions of the latest edition of N.F.P.A. #72 accepted by the Authority having Jurisdiction (City of Burien), project specifications, Burien Park Apartments Fire Alarm Code Analysis Burien Park Apartments Site Assessment Report, except as modified herein.
  - 5. The Contractor is to obtain a permit and final approval from (City of Burien) for the Fire Alarm System(s). All permits, fees for plan review, inspections, testing, etc. shall be included in the bid proposal.
  - 6. The Fire Alarm System Contractor shall simultaneously submit "Shop Drawings", Back-up Battery Calculations, Voltage Drop Calculations, Manufacturers Data Sheets, and a bond copy of each proposed Graphic Map to the local Authority Having Jurisdiction and Owner for review that shall be approved by the Architect/Engineer prior to the purchase, fabrication, or installation of any system components as detailed in Paragraph 1.18 of Specification Section 283100.
- D. By submitting a bid, the Fire Alarm System Contractor is acknowledging that he has made a thorough examination of the Contract Documents, existing site, and building conditions. By submitting a bid, the Fire Alarm System Contractor is acknowledging that they have determined that these documents do sufficiently describe the scope of construction work and have included all items required under this Contract.

# **1.2 RELATED DOCUMENTS**

A. Drawings, General Conditions and Supplementary Conditions of the Contract, including the Scope of Work and Division 1 Specification Sections apply to work of this Division.

# 1.3 CODES AND STANDARDS

- A. Codes and agencies having jurisdictional authority over Fire Alarm System installations.
  - 1. International Building Code Latest Adopted Edition.
  - 2. International Mechanical Code Latest Adopted Edition.
  - 3. International Fire Code Latest Adopted Edition.
  - 4. Authority Having Jurisdiction (Local Fire Marshal).
  - 5. Occupational Safety and Health Administration (OSHA).

- 6. Washington Industrial Safety and Health Act (WISHA).
- 7. National Fire Protection Association (N.F.P.A.).
- 8. ANSI-J-STD-607-A Commercial Building Grounding and Bonding Requirements for Telecommunications.
- 9. Americans with Disabilities Act (ADA).
- 10. State of Washington Electrical Code.
- 11. State of Washington Administrative Code (WAC).
- 12. State of Washington Labor & Industry (L&I).
- 13. Revised Code of Washington (RCW).
- 14. American Society for Testing and Materials.
- 15. National Board of Fire Underwriters.
- 16. National Electrical Safety Code.
- 17. National Electrical Manufacturers Association.
- 18. Electrical Testing Laboratories.
- 19. U.L. Fire Protection Equipment Directory.
- 20. Underwriters Laboratories Incorporated (U.L.):

).	Underwriters I	Laboratories	Incorporated (U.L.):	
	a.	UL #5	Standard for Surface Metal Raceways and Fittings	
	b.	UL #38	Standard for Manual Signaling Boxes for Fire Alarm Systems	
	c.	UL #50	Enclosures for Electrical Equipment, Non-Environmental	
		Considerati	ons	
	d.	UL #228	Standard for Door Closers-Holders, With or Without Integral	
		Smoke Det	Detectors	
	e.	UL #268	Smoke Detectors for Fire Alarm Systems	
	f.	UL #268	A Standard for Smoke Detectors for Duct Application	
	g.	UL #346	Standard for Waterflow Indicators for Fire Protective Signaling	
		Systems		
	h.	UL #464	Standard for Audible Signal Appliances	
	i.	UL #497	A Standard for Secondary Protectors for Communications	
		Circuits		
	j.	UL #521	Standard for Heat Detectors for Fire Protective Signaling	
		Systems		
	k.	UL #827	Standard for Central-Station Alarm Services	
	1.	UL #864	Standard for Control Units and Accessories for Fire Alarm	
		Systems		
	m.	UL #1449	Standard for Surge Protective Devices	
	n.	UL #1481	Standard for Power Supplies for Fire-Protective Signaling	
		Systems		
	0.	UL #1971	Standard for Signaling Devices for the Hearing Impaired	
	p.	UL #2075	Standard for Gas and Vapor Detectors and Sensors	

B. In the event of a conflict between this statement of work and the drawings or specifications, the statement of work shall govern over specifications and drawings, and the specifications shall govern over the drawings.

## 1.4 **DEFINITIONS**

- A. Thermal Envelope: The heat flow control layer (insulation for example) that separates the interior conditioned space from the exterior unconditioned space.
- B. Cold Space: Spaces outside of the building's thermal envelope in which ambient temperatures are expected to be below 40°F.

#### KING COUNTY HOUSING AUTHORITY - BURIEN PARK FIRE MONITORING SYSTEM UPGRADE

- C. Warm Space: Spaces within the building's thermal envelope in which ambient temperatures are not expected to be below 40°F.
- D. Finished Spaces: Spaces used for habitation or occupancy where rough surfaces are plastered, paneled, or otherwise treated to provide a pleasing appearance.
- E. Unfinished Spaces: Spaces used for storage or work areas, such as sprinkler riser rooms, mechanical rooms, electrical rooms, etc., where appearance is not a factor.
- F. Exposed: Open to view i.e. a room that is not covered by other construction.
- G. Concealed Spaces: Spaces out of sight i.e. above ceilings, below floors, between double walls, furred-in areas, pipe and duct shafts, and similar spaces.
- H. Trades: Design documents or work performed by architectural, civil, electrical, fire protection, landscape, mechanical, plumbing, electrical, and structural.
- I. Soffit: A ceiling that is secondary to the primary ceiling elevation that is at a lower elevation and is finished with gypsum wall board or other construction materials.
- J. Provide: It shall be interpreted as "furnishing and installing complete in operating condition".
- K. Drawings: It shall be interpreted as "all Contract Drawings for all Disciplines".

# 1.5 GENERAL SYSTEM REQUIREMENTS

- A. It is the intention of this division of the specifications and the accompanying drawings to describe and provide for the furnishing, installing, testing and placing in satisfactory and successful operation all equipment, materials, devices and necessary appurtenances to provide a complete electrical & fire alarm system, together with such other miscellaneous installations and equipment hereinafter specified and/or shown in the plans and analysis. The work shall include all materials, appliances and apparatus not specifically mentioned herein or noted on the plans, but which are necessary to make a complete working installation of all electrical systems shown on the plans or described herein.
- B. Provide and install a new complete, fully operational, intelligent (analog) and addressable (digital), low voltage 24 Volts D.C., "Class B", point identification, microprocessor-based Fire Alarm System that will transmit a signal to the monitoring entity as described herein and as shown on the contract documents.
- C. The Fire Alarm System shall include, but not be limited to a control panel, remote power supplies, peripherals, initiating devices, notification appliances, cabling, conduit, junction boxes, fittings, raceways, termination at field devices and panels, etc. required for a complete operating system even though each item may not be specifically mentioned or described in this specification section or on the contract documents.
- D. Devices and equipment for Fire Alarm System service shall be U.L. listed or Factory Mutual Global approved for use in Fire Alarm Systems and of the manufacturer's current model.
- E. The Fire Alarm Control Panel shall be listed under U.L. Category UOJZ as a single control unit and shall be U.L. Listed for Power Limited Applications per Article 760 of N.F.P.A. #70 (National Electrical Code).
- F. The Fire Alarm Control Panel shall electrically supervise and monitor the integrity of all conductors of all circuits.
- G. The Fire Alarm System Control Panel and peripheral devices shall be manufactured 100% by a single U.S. manufacturer (or division thereof).
- H. The Fire Alarm shall be of modular design to facilitate both expansion and service.
- I. The system shall be an active/interrogative type system where each addressable device is repetitively scanned, causing a signal to be transmitted to the Fire Alarm control panel indicating that each device, and associated circuit cabling, is functional.

- J. All power or system shutdowns shall be coordinated with the Owner or Owner's representative with a minimum of (7) days advanced notice not exceeding four (4) hours. Provide temporary provisions for periods greater than four (4) hours with Lockout / Tagout procedures being used.
- K. Equipment in compliance with U.L. standards but not bearing their label is not acceptable.

# 1.6 PROTECTION OF NEW FIRE ALARM EQUIPMENT

A. The Fire Alarm System Contractor shall store and guard all equipment before installation and shall protect same, and replace any equipment that has been damaged prior to final acceptance.

# **1.7 HOUSEKEEPING**

- A. All electrical materials shall be kept stored in an orderly fashion protected from heat, cold, and the weather.
- B. All marred surfaces shall be refinished and painted after installation.
- C. All debris shall be removed from premises during work, as directed, and at completion of job.

# **1.8 COORDINATION**

- A. The work covered by this Specification Section shall be coordinated with the related work as specified elsewhere on the contract documents or in the project specifications.
- B. The Fire Alarm System Contractor shall participate in the on-site coordination meetings to coordinate the Fire Alarm System installation with the Architectural features, HVAC grilles, electrical lights, fire protection sprinkler heads, and/or existing conditions.
- C. Coordination meetings shall consider elevations, required clearances, and routings of all trades to assure that all trades can be installed without conflict.
- D. The outcome of this coordination shall allow each system (Electrical, Mechanical, Fire Protection, etc.) to be installed without further conflicts for space or locations.
- E. Failure to coordinate with other trades and/or existing conditions that result in the removal and reinstallation of systems shall not be charged as additional costs.

# **1.9 PENETRATIONS**

- A. Fire Resistance Rated Penetrations:
  - 1. Where Fire Alarm System conduit penetrates a fire resistance rated wall or floor assembly, the Fire Alarm System Contractor shall provide a fire rated penetration that maintains the integrity and fire resistance rating of the assembly being penetrated.
  - 2. The fire resistance rated penetrations of walls or floor assemblies shall consist of one of the following:
    - a. Cabling in Conduit: Fire Alarm System cabling installed in conduit shall be provided with sealant between the conduit and the wall or floor penetration
    - b. Exposed Cabling: Fire Alarm System cabling installed exposed shall be provide with a section of conduit (sleeve) that extends past both faces of the penetration by a minimum distance of 6". Seal both ends of conduit (sleeve) with U.L listed or Factory Mutual Global approved material and sealant that maintains the fire resistance rating of the assembly being penetrated. Provide fire resistance rated sealant to both sides of assembly penetration between the conduit (sleeve) and the wall or floor assembly.
    - c. Exposed Cabling: Fire Alarm System cabling installed exposed shall be provide with a fire resistance rated grommet that maintains the fire resistance rating of the assembly being penetrated, such as those manufactured by Specified Technologies Incorporated (STI). The grommet shall slipover the cabling and snap together to form a round grommet that can slide into the penetration. A separate grommet shall be required for each side of the assembly.

- B. Non-Fire Resistance Rated Penetrations:
  - 1. The Non-fire resistance rated penetrations of walls or floor assemblies shall consist of one of the following:
    - a. Cabling in Conduit: Fire Alarm System cabling installed in conduit shall not require additional sealant between the conduit and the wall or floor penetration.
    - b. Exposed Cabling: Fire Alarm System cabling installed exposed shall be provide with a section of conduit (sleeve) that extends past both faces of the penetration by a minimum distance of 6". Additional Sealant shall not be required.
    - c. Exposed Cabling: Fire Alarm System cabling installed exposed shall be provide with a Non-fire resistance rated grommet, such as those manufactured by Specified Technologies Incorporated (STI). The grommet shall slipover the cabling and snap together to form a round grommet that can slide into the penetration. A separate grommet shall be required for each side of the assembly.
- C. Smoke Barrier/Partition Penetrations:
  - 1. Where Fire Alarm System conduit penetrates a smoke barrier/partition wall or floor assembly, the Fire Alarm System Contractor shall provide a smoke barrier/partition penetration that prevents the passage of smoke through the assembly being penetrated.
  - 2. Smoke barrier/partition penetrations of walls or floor assemblies shall consist of one of the following:
    - a. Cabling in Conduit: Fire Alarm System cabling installed in conduit shall be provided with sealant between the conduit and the wall or floor penetration.
    - b. Exposed Cabling: Fire Alarm System cabling installed exposed shall be provide with a section of conduit (sleeve) that extends past both faces of the penetration by a minimum distance of 6". Seal both ends of conduit (sleeve) with U.L listed or Factory Mutual Global approved material and sealant that prevents the passage of smoke. Provide sealant between the conduit (sleeve) and the wall or floor assembly on both sides of assembly penetration.
    - c. Exposed Cabling: Fire Alarm System cabling installed exposed shall be provide with a Non-fire resistance rated grommet, such as those manufactured by Specified Technologies Incorporated (STI). The grommet shall slipover the cabling and snap together to form a round grommet that can slide into the penetration. A separate grommet shall be required for each side of the penetration.
- D. All firestop systems shall be installed in accordance with the manufacturer's recommendations and shall be completely installed and available for inspection by the local authorities prior to cabling system acceptance.
- E. Refer to Division 07 for requirements on sealing of penetrations.
- F. The Fire Alarm System Contractor shall minimize the quantity of penetrations through the air barrier. All penetrations shall be filled with a spray type foam insulation or other approved means to maintain the integrity of the air barrier. The ends of seismic brace members that penetrate the air barrier shall also be filled with a spray type foam insulation of other approved means to maintain the integrity of the air barrier.
- G. The Fire Alarm System and Electrical drawings do not specifically identify penetrations through walls, floors, platforms, and foundations.
- H. The Fire Alarm System Contractor shall review all architectural and structural drawings to determine all penetration locations.
- I. All penetration locations through walls, floors, platforms, and foundations shall be coordinated with the General Contractor and all other trades.
- J. All penetrations through walls, floors, platforms, and foundations are the responsibility of the Fire Alarm System Contractor.

# 1.10 CUTTING AND PATCHING

- A. Obtain permission from the General Contractor and Owner's Representative prior to cutting. Locate cut locations so they will not weaken structural components the minimum amount necessary. See Division 01 specifications for further requirements and limitations.
- B. All construction materials damaged or cut into during the installation of the Fire Alarm System shall be repaired or replaced with materials of like kind and quality by skilled labor experienced in that particular building trade.

# 1.11 SYSTEM/DEVICE INTERFACE CONNECTIONS

- A. The following system/device interfaces shall be connected to the Fire Alarm System for auxiliary functions initiated by the Fire Alarm System Control Panel and includes, but is not limited to:
  - 1. Smoke and Fire/Smoke Dampers
  - 2. Duct Smoke Detectors
  - 3. HVAC Systems
  - 4. Magnetic Door Holders
  - 5. Magnetic Door Releases
  - 6. Fire Protection Sprinkler Systems
  - 7. Elevator Systems

# 1.12 SITE INSPECTIONS OF EXISTING BUILDINGS OR SITE CONDITIONS PRIOR TO BIDDING

- A. The Fire Alarm System Contractor shall examine the structure, building, and existing conditions under which Division's 28 work is to be installed for conditions detrimental to proper and timely completion of the work before submitting proposals and/or bids for this work.
- B. No subsequent allowance for time or costs will be considered for any consequence related to failure to examine site conditions.
- C. Existing site conditions may not be fully depicted on the contract documents and is the bidding Fire Alarm System Contractor's responsibility to fully understand the existing conditions of the project.

## **1.13 CONTRACT DOCUMENTS**

- A. Fire Alarm system contract drawings or documents are not a complete design or 100% layout and are simply conceptual. This layout identifies proposed locations of panels and key critical aspects of the fire alarm system. They are meant to provide a guide for coordinating architectural, electrical, and mechanical features of the building design and to aid the NICET designer in creating shop drawings in accordance with NFPA 72, state & local requirements. The contractors and the fire alarm system designer shall coordinate the exact quantities and locations of all system components between trades and/or existing conditions.
- B. The Fire Alarm System contract documents are not intended to serve as working drawings. They are diagrammatic and unless specifically dimensioned or detailed, does not indicate all fittings, hardware or appurtenances required for a complete operating installation. It is the Fire Alarm System contractor's responsibility to provide devices that may not be indicated or shown on the contract documents for a fully functional system.
- C. Wiring diagrams are not intended to indicate the exact course of raceways or exact location of device. Raceway and device locations are approximately correct and are subject to revision as may be necessary or desirable at the time of installation. Precise location in every case shall be subject to the Owner's approval.

#### KING COUNTY HOUSING AUTHORITY - BURIEN PARK FIRE MONITORING SYSTEM UPGRADE

- D. The Fire Alarm System contractor shall be responsible for reviewing all architectural, civil, electrical, mechanical, plumbing, structural, and fire protection drawings. These drawings may contain information related to the design and construction of this project and it is the Fire Alarm System contractor's responsibility to review the contract documents of all trades and to coordinate the contract documents with the Fire Alarm System "Shop Drawings".
- E. Architectural and Electrical drawings take precedence over Fire Alarm drawings.
- F. The Fire Alarm System installation shall be developed in accordance with the contract documents, project specifications, and applicable standards. Should a conflict occur between the contract documents and project specifications, the project specifications shall prevail, refer to Division 1.
- G. In the case that criteria contained on the contract documents is omitted from the project specifications or the project specifications have criteria that is omitted from the contract documents, the criteria given in one location shall apply as if shown in both the contract documents and in the project specifications (what's in one document applies to both documents). The contract documents and project specifications are complementary and what is called for in either is binding as if called for in both.
- H. Fire Alarm System Work shall be as defined in the contract documents and in this specification Section. Any details beyond these limits are meant only to give installation clarity to that portion which is a part of this Contract.

# 1.14 SHOP DRAWINGS

- A. Prepare detailed working drawings for the system layout in accordance with N.F.P.A. #72 and the following:
  - 1. Shop Drawing Requirements: The Installing Vendor's/Contractor's complete and full-size set of Shop Drawings shall be issued in the following format:
    - a. They shall be clear and legible.
    - b. The same sheet size as the Contract Drawings where provided (min. size 24" x 36").
    - c. A minimum of 1/8" text height shall be used for all text, symbol text, and subscript text.
    - d. Scale of Drawings
      - 1) Any Site plan drawings shall be the same scale as issued in the Contract Documents.
      - 2) Floor plan drawings shall be 1/8"=1'-0", unless directed to do otherwise.
    - e. The Electrical Legend, Wire Legend, Load and Battery Calculations, Riser Diagram, Sequence of Operation Info, Wiring Details, and Mounting Details shall precede the Site Plans and Floor Plans.
    - f. All sheets, including the cover, shall include a title block along the edge of each of the drawings that, when the drawings are rolled up, the following information shall be visible:
      - 1) The system-specific sheet number
      - 2) Project name, specification section number and section title name
      - 3) Floor name, area, and/or section of the building (Use the name of the area and/or floor description that is on the Contract Drawings.)
    - g. Architectural information on the Contract Drawings shall be included on the Installing Vendor's/Contractor's Shop Drawings, including, but not limited to: match lines, grid lines, grid bubbles, key plan, and enlarged floor plans.
- B. All items contained in Section 7.4 "Shop Drawings" of the latest edition of N.F.P.A. #72 adopted by the Authority Having Jurisdiction shall be included on the Fire Alarm System Shop Drawings including, but not limited to the following:
  - 1. Sheet Index.
  - 2. Fire Alarm System Component Legend.
  - 3. Cabling Legend.

#### KING COUNTY HOUSING AUTHORITY - BURIEN PARK FIRE SYSTEM MONITORING UPGRADE

- 4. Alpha-numeric labeled cables based upon the "Cabling Legend" for each cable type and cable run.
- 5. Electrical Legend listing the electrical devices to be utilized as part of the Fire Alarm System installation.
- 6. Site Plan.
- 7. Floor Plans indicating all Fire Alarm System devices.
- 8. End-Of-Line Resistor(s) where applicable.
- 9. Device Address shown adjacent to each device.
- 10. One-Line Riser Diagram.
- 11. "Sequence of Operations" matrix indicating all system Inputs and Outputs.
- 12. Mounting details and mounting heights.
- C. Provide "Shop Drawings" that are usable for trouble-shooting purposes showing equipment/device locations, conduit routing, junction boxes, connection cabling for the entire Fire Alarm System layout, and riser diagrams.
- D. Shop Drawings shall be clear and legible with a minimum text height of 1/8" for all text.
- E. A graphical scale shall be provided for each floor plan or detail on the shop drawings in accordance with N.F.P.A. #72.
- F. Projects that require more than one sheet to show the entire Fire Alarm System shall require a key plan.
- G. The key plan shall identify the location of the Fire Alarm System that is contained on that sheet and shall contain a reference north arrow.
- H. All sheets that contain a break in the building background shall contain a "Match Line" designation to indicate where the building and Fire Alarm System continues, even if on the same sheet.
- I. One-Line Riser Diagram shall show all field devices and their respective room names, room numbers, device address, device designation and candela settings in the order wired on the floor plans. Per N.F.P.A. #72, a riser diagram is required to show the type and number of system components/devices on each circuit and the number of conductors for each circuit. Since a circuit is defined in N.F.P.A. #72 as a connection path between locations, the riser diagram should show the order that devices are connected.

## 1.15 BUILDING EXPANSION, SEPARATION, OR SEISMIC JOINTS

- A. The Fire Alarm System Contractor shall provide a junction box on each side of the Building Expansion, Separation, or Seismic joint.
- B. The Fire Alarm System Contractor shall provide a section of flexible conduit between the junction boxes of sufficient length to accommodate for the calculated building movement.
- C. The Fire Alarm System Contractor shall provide grounding bushings with #12 grounding cable to maintain continuity between junction boxes. Grounding cable shall be of sufficient length to accommodate for the calculated building movement.
- D. The Fire Alarm System Contractor shall secure flexible conduit and grounding cable on each side of the Building Expansion, Separation, or Seismic joint.

## **1.16 SUBMITTALS**

A. Product substitution during installation from the approved Equipment Submittals will not be allowed and shall result in the removal and re-installation of system components at no additional cost to the Owner.

- B. Fire Alarm System equipment submittals, shop drawing submittals, back-up battery calculations, voltage drop calculations, and graphic maps shall be submitted together at one time as listed below.
- C. Equipment Submittals for the Fire Alarm System shall be submitted to the Owner for review and approval within 30 calendar days from the date of the Contract signing by the General Contractor.
- D. All remote power supply locations deemed necessary by the Fire Alarm System Contractor shall be submitted for review and approval.
- E. "Shop Drawings", Back-up Battery Calculations, Voltage Drop Calculations, and the Graphic Map(s) for the Fire Alarm System shall be submitted to the Owner for review and approval within 30 calendar days from the date of the Contract signing by the General Contractor.
- F. Graphic Maps shall be submitted for review and approval within 30 calendar days from the date of the Contract signing by the General Contractor.
- G. Equipment Submittals shall contain original brochures supplied by manufacturers (Photocopies of originals will not be accepted). Each type of device provided shall be identified in the Equipment Submittals using the same identification as shown on the drawings and specifications. The information included must be the exact equipment to be installed, not the complete "line" of the manufacturer. Where sheets show the equipment installed and other equipment, the installed equipment shall be neatly and clearly identified on such sheets.
- H. Submittals shall be delivered electronically. The Fire Alarm System Contractor shall provide the following:
  - 1. Submittal Drawings:
    - a. The Submittal Drawings shall be a single PDF that is formatted to actual contract drawings size (not 11x17) and collated in numerical order as designated in the title block of each drawing. Shop drawing submittals shall include the following information:
      - 1) Floor plans identifying all Fire Alarm System components and devices.
      - 2) Cabling / conduit routing and sizing.
      - 3) Sequence of operations
      - 4) Fire Alarm System zoning.
      - 5) Point to point cabling diagrams.
      - 6) One-line risers.
      - 7) Back-up Battery Calculations.
      - 8) Voltage Drop Calculations.
      - 9) Graphic Map Details / Artwork.
  - 2. Equipment Submittals:
    - a. The Equipment Submittal shall be a single PDF.
    - b. The Equipment Submittal PDF shall contain all equipment, devices, and components that are collated for printing on 8<sup>1</sup>/<sub>2</sub>"x11" sized paper.
    - c. The Equipment Submittal PDF shall be a searchable document.
    - d. The Equipment Submittal PDF shall be formatted for duplex printing with blank sheet inserted where necessary.
    - e. The Equipment Submittal PDF shall contain a "Table of Contents" that indicates all pieces of equipment, devices, and components. Equipment submittals shall be broken up by "Tabbed Dividers" that shall include, at a minimum, the following:
      - 1) Fire Alarm System Control Panel.
      - 2) Fire Alarm Remote Annunciator Panels.
      - 3) Power Supplies.
      - 4) Initiating Devices.
      - 5) Notification Appliances.
      - 6) Graphic Maps.
      - 7) Modules.
      - 8) Miscellaneous Equipment.

- f. The Equipment Submittal PDF shall be bookmarked by "Tabbed Divider" and for each piece of equipment, device, and component.
- 3. Back-Up Battery Calculations and Voltage Drop Calculations that are submitted as part of the Equipment Submittal PDF shall be formatted to the following:
  - a. Calculations shall be included at the end of the Equipment Submittal PDF under a separate "Tabbed Divider" for both Back-Up Battery Calculations and the Voltage Drop Calculations.
  - b. The Equipment Submittal "Table of Contents" shall also indicate all calculations being provided for both the Back-Up Battery and the Voltage Drop Calculations
- 4. Back-Up Battery Calculations and Voltage Drop Calculations that are submitted as a separate PDF from the Equipment Submittal PDF:
  - a. The single Back-Up Battery Calculations and Voltage Drop Calculations submittal PDF shall contain all calculations that are collated for printing on 8<sup>1</sup>/<sub>2</sub>"x11" sized paper.
  - b. The Back-Up Battery Calculations and Voltage Drop Calculations submittal PDF shall be a searchable document.
  - c. The Back-Up Battery Calculations and Voltage Drop Calculations submittal PDF shall be formatted for duplex printing with blank sheet inserted where necessary.
  - d. The Back-Up Battery Calculations and Voltage Drop Calculations submittal PDF shall contain a "Tabbed Divider" to separate the Back-Up Battery Calculations from the Voltage Drop Calculations.
  - e. The Back-Up Battery Calculations and Voltage Drop Calculations submittal PDF shall contain a "Table of Contents" that indicates all calculations contained within each "Tabbed Divider".
  - f. The Back-Up Battery Calculations and Voltage Drop Calculations submittal PDF shall be bookmarked by "Tabbed Divider" and for each Back-Up Battery Calculation or Voltage Drop Calculation.
- 5. Graphic Maps:
  - a. Graphic Maps shall be submitted in a PDF that is full sized to allow printing of actual sized proposed Graphic Maps.
- I. Review of Fire Alarm System submittal by the Owner does not relieve the Contractor of responsibility for compliance with the intent of all contract documents and / or code.
- J. Any material found to be installed without prior approval will be required to be removed and replaced with only specified approved material at Contractor's cost.
- K. The contract documents (if provided) shall not be used as the Fire Alarm System Contractor's Shop Drawings.
- L. The Fire Alarm System Shop Drawings shall be system specific with only Fire Alarm System equipment and connections to other equipment that will be interfaced to the Fire Alarm System being shown.
- M. All re-submittals shall have the areas of revision clearly marked with revision clouds.
- N. Upon receiving a review letter rejecting any portion of the Fire Alarm System submittal, the Fire Alarm System Contractor shall resubmit within 7 calendar days.

# 1.17 CERTIFICATION AND LICENSING

- A. The Fire Alarm System shall:
  - 1. Be manufactured by an ISO 9001 certified company.
  - 2. Meet the requirements of BS EN9001: ANSI/ASQC Q9001-1994.
  - 3. Shall bear the marking for a U.L. Listed UOJZ control unit.
- B. The Fire Alarm System Contractor shall:

- 1. Be currently listed and approved by Underwriters Laboratories Incorporated with a Certificate Service for Protective Signaling Services Local, Auxiliary, Remote Station.
- 2. Be currently listed and approved by Underwriters Laboratories Incorporated for "Proprietary Protective Signal System Listing Program" with a UUJS certificate of compliance.
- 3. Be a certified Level III technician by National Institute for Certification in Engineering Technologies (NICET) in the Fire Alarm Technology subfield of fire protection engineering technology.
- C. At the request of the Owner, the Fire Alarm System Contractor shall provide:
  - 1. UL certificate specific to this installation.
  - 2. Proof of all Certificates and Listings
- D. Fire Alarm System Shop Drawings shall be designed by one of the following (provide a copy of documentation):
  - 1. NICET Level III Certified Designer.
  - 2. Registered Professional Fire Protection Engineer.
- E. The Installing Fire Alarm System Contractor shall employ a minimum of NICET Level II technicians to:
  - 1. Provide and/or perform on site installation assistance throughout the duration of the project, up to and including acceptance of the Fire Alarm System by the Authority Having Jurisdiction.
  - 2. Oversee the final check-out and to ensure systems integrity.
  - 3. Trim and program the Fire Alarm System Control Panel.
- F. Certificates issues by any company not directly associated with the installation of this project will be rejected
- G. The installing Contractor shall have a minimum of fifteen (15) years' experience in the design, installation, servicing, and testing of the Fire Alarm System to be installed. A list of installations of a similar nature and scope shall be provided on request.

# **1.18 COMPETITIVE PRODUCTS**

- A. Any reference in the specifications to any article, device, product, material, fixture, form or type of construction by name, make or catalog number shall be interpreted as establishing a standard of quality and shall not be construed as limiting competition.
- B. The Fire Alarm System Contractor, in such cases, may at his option use any article, device, product, material, fixture, form or type of construction which in the judgment of the Owner, expressed in writing, is equal to that specified.

# 1.19 REQUESTS FOR INFORMATION (RFI)

- A. It is our intent to provide a timely response to any Request for Information (RFI) regarding the Fire Alarm System work. To further expedite this process, if a suggestion can be determined or derived at by the initiator of the Request for Information (RFI), this suggestion shall be supplied with the submitted Request for Information (RFI). If no suggestion is given where one is possible, the RFI will be returned as incomplete.
- B. All Fire Alarm System Request for Information (RFI) questions shall be written on the forms provided in Division 0 or 1 of the General and Supplemental Conditions of the Project Manual.

FIRE MONITORING SYSTEM UPGRADE

#### **1.20 QUALITY ASSURANCE**

- A. All devices, components, and equipment of the Fire Alarm system shall be listed as a product of a single Fire Alarm system manufacturer under the appropriate category by Underwriters' Laboratories, Inc. (UL), shall bear the UL label, and shall be listed under UL category UOJZ as a single control unit.
- B. Partial or pending listings for a Fire Alarm system or components is not acceptable.
- C. The Fire Alarm system installation shall comply with Article 760 of N.F.P.A. #70 with all circuits being marked in accordance with Article 760-30, 760-176, and 760-179.
- D. Requirements of Regulatory Agencies:
  - 1. Perform work in accordance with applicable Codes.
  - 2. In case of differences between building codes, state laws, local ordinances, utility company regulations, and Contract Documents, the most stringent shall govern.

## 1.21 OPERATIONS AND MAINTENANCE MANUAL

A. Bind Operation & Maintenance Manual for the Fire Alarm System in a single three-ring tabbed hard-backed binder with clear plastic pocket on spine. Spine of each binder shall have following typewritten lettering inserted:

# OPERATION AND MAINTENANCE MANUAL FIRE ALARM SYSTEM

- B. The Operations and Maintenance Manuals shall include a complete materials list of the Fire Alarm system including the addresses and phone numbers of local sources of replacement parts.
- C. Operation and Maintenance manuals shall contain the following:
  - 1. "As-Built" Shop drawings.
  - 2. Cabling diagrams.
  - 3. Operation and Maintenance instructions.
  - 4. Replacement parts lists.
  - 5. Manufacturer's equipment submittal literature for all components.
  - 6. Typewritten "Sequence of Operations".
  - 7. Thorough testing procedures.
  - 8. Recommended testing frequency for each item.
  - 9. Acceptance Test certificates.
- D. Operation and Maintenance Binders:
  - 1. Binders shall be commercial quality, 8-1/2 x 11-inch (3) D-ring binders.
  - 2. Binders shall have durable plastic covers with clear pockets on the cover and spine to hold labels.
  - 3. Binders shall have a 1" minimum and 3" maximum ring size.
  - 4. Binders shall not be filled more than 2/3 of its capacity to accommodate future revisions.
  - 5. Where two or more binders are necessary to accommodate data, correlate data in each binder into related groupings according to the project manual table of contents. Cross reference other binders where necessary to provide essential information for proper operations and maintenance of each piece of equipment.
- E. Operation and Maintenance manuals shall contain the following:

- 1. Cover: Identify each binder with a typed or printed title.
- 2. Project Directory: Name, address, and phone number of Architect, General Contractor, and Electrical Subcontractors. Also include complete list of equipment installed with name, address, and phone number of each vendor.
- 3. Table of Contents: List every item separated by a divider, using the same identification as on the divider tab.
- 4. Dividers: Provide heavy paper dividers with printed tabs for each section. Immediately following the divider tab include a description of product.
- 5. Typewritten Operation and Maintenance instructions.
- 6. Complete replacement parts list with part numbers.
- 7. Manufacturer's equipment submittal literature for all components used in the system.
- 8. Typewritten "Sequence of Operations".
- 9. Thorough testing procedures.
- 10. Recommended testing frequency for each item.
- 11. Acceptance Test Certificates.
- 12. Copy of "As-Built" drawings.
  - a. Where oversized drawings are necessary, fold drawings to the same size as text pages and use as foldout.
  - b. If drawings are too large to be used practically as a foldout, place the drawing neatly folded in the front or rear pocket of the binder. Insert a typewritten page indicating drawing title, description of contents and drawing location in the appropriate location in the manual.
- 13. Warranties: Provide a copy of each warranty in the appropriate manual. Provide written data outlining the procedures to follow in the event of product failure.
- 14. Electronic copy of the final system program software. (USB Drive / CD).
- F. Submit copies as specified by Division 1, and at a minimum, provide three (3) copies of Operation & Maintenance Manual to Owner to review prior to scheduling the training session. In addition to hardcopies, an identical electronic version of the Manual shall be provided as a single PDF file, divided and organized in the same manner as the hardcopies.
- G. Operation and Maintenance manuals shall contain original color printed brochures supplied by manufacturers (Photocopies originals will not be accepted).
- H. First section of the Operations and Maintenance Manual shall consist of name, address, and phone number of Architect, General Contractor, and Electrical Subcontractors. Also include complete list of equipment installed with name, address, and phone number of each vendor.
- I. The information included must be the exact equipment installed not the complete "line" of the manufacturer. Where sheets show the equipment installed and other equipment, the installed equipment shall be neatly and clearly identified on such sheets.
- J. Cabling Diagrams for each system shall be complete for the specific system installed under the Contract with typical "Cabling Diagrams" not being acceptable.

# **1.22 TRAINING MANUAL**

- A. The Training Manual shall contain a Syllabus titled "Section 283100 Fire Alarm System Training Syllabus".
- B. Prior to starting the training session, provide a quantity of up to ten (10) Training Manuals to the Owners staff.
- C. Each Training Manual shall be in its own 3-ring hard covered binder that shall be sized to allow for 20% additional documentation.

#### KING COUNTY HOUSING AUTHORITY - BURIEN PARK FIRE MONITORING SYSTEM UPGRADE

- D. The spine and front cover of each Training Manual shall have a clear cover with a typed insert with the following information:
  - 1. Labeled "Section 283100 Fire Alarm System (Burien Park Apartments) Training Manual".
  - 2. Site Name.
  - 3. Site Address.
  - 4. Project Name.
  - 5. Project address.
  - 6. Current Date.
  - 7. Installing Fire Alarm System Contractor.
  - 8. Installing Fire Alarm System Contractor's Address.
  - 9. Installing Fire Alarm System Contractor's Contact Name.
  - 10. Installing Fire Alarm System Contractor's Phone Number.
- E. Each Training Manual shall include the following:
  - 1. Use color coded numbered tabs to separate each item defined below and for each device that was installed.
  - 2. Provide a "Table of Contents" as the first page indicating each piece of equipment or device document.
  - 3. "Section 283100 Fire Alarm System (Burien Park Apartments) Training Syllabus".
  - 4. Provide color copies of a power point presentation consisting of two slides per page that demonstrates typical functions and operational instructions of the new Fire Alarm System that shall consist of, but not limited to the following:
    - a. Step-by-step instructions of the most common features.
    - b. How to acknowledge and silence an "Alarm" condition.
    - c. How to acknowledge and silence a "Trouble" condition.
    - d. How to acknowledge and silence a "Supervisory" condition.
    - e. How to operate the "Drill" feature.
    - f. What to do when there is a "Dirty Detector" alert.
    - g. What to do when there is a loss of dialer communication alert.
    - h. How and when the Owners Maintenance Staff should call for help.
    - i. Include the Manufacturer's Software User's Manual.

# **1.23 WARRANTY LETTER**

- A. The Fire Alarm System contractor shall warranty the Fire Alarm System against defects in materials and workmanship for a period of 1 year from date of approved acceptance testing.
- B. Provide a "Certificate of Warranty" letter at the completion of the project. The date of "Substantial Completion" shall be clearly shown on the letter indicating when the warranty period begins.
- C. The "Certificate of Warranty" letter shall be signed by the Fire Alarm System contractor.
- D. The "Certificate of Warranty" shall be included as part of the Operation and Maintenance Manual. The date of "Substantial Completion" shall be the date indicated on the approved test certificate that was signed by the Authority Having Jurisdiction for system acceptance.
- E. The full cost of maintenance, labor, and materials required to correct any defect during this oneyear period shall be included in the submittal bid.

# **1.24 TEST CERTIFICATES**

A. Completely fill out the Fire Alarm System "Record of Completion" documents contained within the latest adopted Edition N.F.P.A. #72 and provided to the Owner at completion of this project.

- B. Obtain the Authority Having Jurisdiction signature, printed name, date, and telephone number on the "Record of Completion" documents.
- C. Upon completion of the Fire Alarm System installation, testing, and Instruction & Training, the Installing Vendor shall provide the following Signed Test Forms:
  - 1. The signed original "Record of Completion".
  - 2. The signed original Fire Alarm System Permit.

# 1.25 OFF SITE MONITORING SERVICE AGREEMENT

A. The Contractor shall provide central station monitoring, as part of a complete fully functional system, for the one-year warranty period, at which time the owner can reevaluate this service. Prior to completion of the project, the Fire Alarm System Contractor shall provide to the Owner, an agreement for the purpose of providing off-site monitoring services.

# **1.26 AS-BUILT DRAWINGS**

- A. The Fire Alarm System Contractor shall maintain, in addition to any reference drawings, an "As-Built" set of drawings, which have been reproduced from the approved site set on which all deviations from the original design shall be drafted in a neat legible manner with red colored pencil.
- B. "As-Built" drawings shall clearly indicate the following:
  - 1. Actual routing of all raceways.
  - 2. Actual cable type, numbers, and routing.
  - 3. System cabling diagrams.
  - 4. Connection diagrams.
  - 5. Interface of all components in the system.
  - 6. Equipment and device locations.
  - 7. Final room names and numbers.
  - 8. Programming addresses assigned for all components.
- C. The room numbering system depicted in all graphics and referenced in data bases generated by the Fire Alarm System Contractor shall match that of the final signage and room identification system adopted by the Owner, unless specifically approved otherwise in writing by the Owner.
- D. The "As-Built" drawings shall show actual installation from all addenda items, change orders, field authorizations, design changes, installation modifications, etc.
- E. The Fire Alarm System Contractor shall update all references to specific products to indicate products actually installed on project.
- F. Upon completion of work, the Fire Alarm System Contractor shall deliver the red lined drawings and one set of neatly drafted "As-Built" drawings on electronic media in AutoCAD format to the Architect for the Engineer to review and accept prior to being forwarded to the Owner for their records.

## **1.27 PROGRAM SOFTWARE**

- A. Following the completion of final system programming, the Fire Alarm System Contractor shall provide to the Owner an electronic copy of the final system program software and "Point Status Report".
- B. A hard copy of the "System Report" which documents the status of all active devices in the system shall also be provided.

# KING COUNTY HOUSING AUTHORITY - BURIEN PARK FIRE MONITORING SYSTEM UPGRADE

- C. The software program shall be compatible with an IBM PC and provided with a verification software package.
- D. A report shall be generated of the test results and two hard copies submitted to the Owner for review.
- E. Provide no less than one (1) software upgrade and one (1) firmware upgrade at the end of the 1-year warranty period.

# **1.28 CLOSEOUT MATERIAL**

- A. The Fire Alarm System close out material shall be submitted to the Owner.
- B. All close out materials shall be contained within a single 3-ring hard cover binder.
- C. The close out materials shall include the following at a minimum:
  - 1. Operations and Maintenance Manuals: See Paragraph 1.23 of this Specification Section for "Operations and Maintenance Manual" requirements.
  - 2. Training Manuals: See Paragraph 1.24 of this Specification Section for "Training Manual" requirements.
  - 3. Warranty Letters: See Paragraph 1.25 of this Specification Section for "Warranty Letter" requirements.
  - 4. Test Certificates: See Paragraph 1.26 of this Specification Section for "Test Certificate" requirements.
  - 5. Off-Site Monitoring Services Agreement: See Paragraph 1.29 of this Specification Section for "Off-Site Monitoring Service Agreement" requirements.
  - 6. "As-Built" Drawings: See Paragraph 1.27 of this Specification Section for "As-Built" Drawing requirements.
  - 7. Program Software: See Paragraph 1.28 of this Specification Section for "Program Software" requirements.
  - 8. Spare Parts: See Paragraph 1.29 of this Specification Section for "Spare Parts" requirements.

# **1.29 WARRANTY SERVICE**

- A. All Fire Alarm System equipment shall be of a single supplier and installed by an authorized factory distributor, having a local office located within 50 miles of the project site that is staffed with trained full-time employees who are capable of performing testing, inspections, repair, maintenance, and has the ability to provide prompt emergency services.
- B. For non-emergency service, response time of the technician to the site shall not exceed four (4) hours.
- C. Service calls received before 1:00 P.M. shall be provided that day and service calls received after 1:00 P.M. shall be the following business day.
- D. For emergency service, response time of the technician to the site shall not exceed two (2) hours in accordance with N.F.P.A. #72 Section 26.3.8.

# 1.30 BATTERY BACK-UP CALCULATIONS

- A. Battery Back-Up power shall be an integral part of the Fire Alarm System and shall automatically switch over upon the loss of AC power.
- B. It shall be the Fire Alarm System Contractor's responsibility to confirm that the proposed Fire Alarm system will meet or exceed the local Authority Having Jurisdiction (AHJ) requirements for Battery Back-Up power.

- C. At a minimum, provide battery Back Up power for the entire Fire Alarm system to provide 24 hours of standby operation immediately followed by a minimum of 5 minutes of alarm operation.
- D. Battery Back-up Calculations for each Control Panel and/or Power Supply shall indicate the following:
  - 1. "Standby" or Non-Active Mode: "Amp Draw" for each device, quantity of each device, and total "Amp Draw" load for each circuit of the Fire Alarm System Control Panel and/or Power Supply.
  - 2. "Alarm" or Active Mode: Individual "Amp Draw" of each device, quantity of each device, and total "Amp Draw" load in with all devices operating at the maximum load condition for each Control Panel and/or Power Supply.
  - 3. Total "Amp Draw" load required by each Control Panel and/or Power Supply for verifying selection of back-up batteries.
- E. For systems that include an Uninterruptible Power Supply (UPS), provide the maximum load allowed by the UPS manufacturer and list each item along with its maximum load that will be connected to the UPS.

# 1.31 VOLTAGE DROP CALCULATIONS

- A. Provide the Voltage Drop Calculations for each Fire Alarm System Control Panel and/or Power Supply circuit.
- B. Voltage Drop Calculations for each Fire Alarm System Control Panel and/or Power Supply circuit shall indicate the following:
  - 1. All devices on each circuit.
  - 2. Quantity of each device on each circuit.
  - 3. Cable length of each circuit.
  - 4. Gauge of cabling for each circuit.
  - 5. Total line loss for each circuit.
  - 6. Factor the line loss and "Amp Draw" to show the actual voltage available at the end of each circuit (after the last device).

## **1.32 SPARE CAPACITY**

- A. Spare capacity shall be incorporated into the Fire Alarm System design to support future expansion or renovations.
- B. The minimum spare capacities shall be provided for the following circuits:
  - 1. 25% for each Signaling Line Circuit (SLC).
  - 2. 25% for each Initiating Device Circuit (IDC).
  - 3. 25% for each Notification Appliance Circuit.
- C. Batteries shall be provided with at least 25% spare capacity.
- D. Conduit and wiremold fill shall not exceed 40% of the interior cross-sectional area.

# PART 2 - PRODUCTS

## 2.1 FIRE ALARM SYSTEM CONTROL PANEL

- A. The Fire Alarm System Control Panel:
  - 1. The Fire Alarm System Control Panel shall be a Silent Knight 6800 series panel.

# 2.2 FIRE ALARM SYSTEM TERMINAL CABINETS

- A. Fire Alarm System Terminal Cabinets shall be listed to UL #50 "Enclosures for Electrical Equipment, Non-Environmental Considerations", N.F.P.A. #72, and shall be approved for fire protection service.
- B. The terminal cabinet shall be suitable for surface or semi-flush mounting.
- C. The terminal cabinet shall be corrosion protected, given a rust-resistant prime coat, and manufacturer's standard finish.
- D. The door shall be provided with a keyed cylinder lock that is keyed similar to the main Fire Alarm Control Panel enclosure and include a transparent opening for viewing all indicators.
- E. For convenience, the door shall have the ability to be hinged on either the right or left-hand side.
- F. The terminal cabinet shall be modular in structure for ease of installation, maintenance, and future expansion.

# 2.3 FIRE ALARM REMOTE ANNUNCIATOR PANELS (FARAP)

- A. Provide a Fire Alarm Remote Annunciator Panel in the location(s) indicated within the contract documents.
- B. The Fire Alarm Remote Annunciator Panel(s) shall be programmed to clearly indicate the exact same information that is displayed at the Fire Alarm Control Panel and shall be protected from unauthorized use by a keyed switch (similar to the main Fire Alarm Control Panel enclosure) or password.

# 2.4 MAIN FIRE ALARM SYSTEM POWER SUPPLIES (FAPS)

- A. The Main Fire Alarm System Control Panel shall provide all power requirements for the Fire Alarm System Control Panel plus additional power for operation of external Notification Appliance Circuits (NACs), remote annunciators, remote paging units, etc.
- B. The Main Fire Alarm System Control Panel Power Supply input power shall be 120 Volts A.C. at 50/60 Hertz.
- C. The Main Fire Alarm System Control Panel Power Supply shall be modular in design allowing additional Remote Power Supplies to be added.

# 2.5 **REMOTE POWER SUPPLIES**

- A. Remote Power Supplies shall meet UL #864 "Standard for Control Units and Accessories for Fire Alarm Systems", N.F.P.A. requirements for power-limited operation, and shall be approved for fire protection service.
- B. Provide Remote Power Supplies as required for a fully functional system.
- C. Remote Power Supply input power shall be 120 Volts A.C. at 50/60 Hertz.

# 2.6 BACK-UP BATTERIES

- A. Provide quantities of Back-Up Batteries that exceed the minimum Back-Up Battery calculation requirements specified in Paragraph 1.35 of Specification Section 283100.
- B. Back-Up batteries for the Fire Alarm Control Panel Power Supply and for each Remote Power Supply shall be a minimum of 12 Volts D.C.
- C. Back-Up Batteries shall be Absorbed Glass Material (AGM) or Gel style sealed batteries.
- D. Back-Up Batteries shall have the following features:
  - 1. Completely Maintenance Free.

#### KING COUNTY HOUSING AUTHORITY - BURIEN PARK FIRE MONITORING SYSTEM UPGRADE

- 2. Deep Cycle.
- 3. Used in any Position.
- 4. Low Self-Discharge Rates.
- 5. Safe for use in Low Ventilated Areas.
- 6. Can be transported by Ground or Air.
- E. All batteries shall be placed inside a key lockable metal enclosure that is approved by the manufacturer.
- F. Each battery shall have the date of installation written on the battery with a permanent marker and be visible when the enclosure door is open.
- G. The back-up batteries shall be completely sealed, maintenance free, leak proof, and usable in any position.

# 2.7 INTERNAL BATTERY CHARGERS

- A. The entire Fire Alarm System shall automatically charge Back-Up Batteries by an Internal Battery Charger that operates on a 120 Volts A.C. power source.
- B. The Internal Battery Charger shall either be trickle or float charged and shall be capable of recharging batteries from a fully discharged condition to 100% within a 48-hour time period.
- C. The Internal Battery Charger shall be an integral component of the Fire Alarm System Control Panel.
- D. The charging rate of the Internal Battery Charger shall reduce upon attaining a fully charged condition to avoid damaging of the batteries.
- E. The Internal Battery Charger shall provide either integral meters or readily accessible terminal facilities for the connection of portable meters by which the battery voltage and charging current can be determined.
- F. The Internal Battery Charger shall be provided with a means for monitoring integrity to detect a battery charger failure and to provide a "Trouble" signal at the Fire Alarm System Control Panel.
- G. This Internal Battery Charger will automatically inhibit the deep discharge of the system secondary batteries and shall be protected against the accidental reverse polarity connection of the secondary batteries.

## 2.8 EXTERNAL BATTERY CHARGERS

- A. External Battery Charger shall automatically charge Back-Up Batteries and shall operate on a 120 Volts A.C. power source.
- B. The External Battery Charger shall either be trickle or float charged and shall be capable of recharging batteries from a fully discharged condition to 100% within a 48-hour time period.
- C. The External Battery Charger shall have the following forms of input:
  - 1. A Notification Appliance Circuit (NAC) from the Fire Alarm System Control Panel.
  - 2. A relay.
- D. The charging rate of the External Battery Charger shall reduce upon attaining a fully charged condition to avoid damaging of the batteries.
- E. The External Battery Charger shall provide either integral meters or readily accessible terminal facilities for the connection of portable meters by which the battery voltage and charging current can be determined.
- F. The External Battery Charger shall be provided with a means for monitoring integrity to detect a battery charger failure and to provide a "Trouble" signal at the Fire Alarm System Control Panel.

G. This External Battery Charger will automatically inhibit the deep discharge of the system secondary batteries and shall be protected against the accidental reverse polarity connection of the secondary batteries.

# 2.9 MANUAL PULL STATIONS

- A. Manual Pull Stations shall be double action type with a key operated test/reset lock (keyed similar to the Fire Alarm Control Panel), and designed so that after actuation, the Manual Pull Station cannot be restored to normal operating condition without the use of the key.
- B. Manual pull stations shall be constructed of metal, Lexan, or polycarbonate with clearly visible operating instructions and the word "FIRE" in white lettering provided on the cover.

# 2.10 HEAT DETECTORS

- A. Heat Detectors shall be 24 Volts D.C., Intelligent, Analog, and Addressable that shall connect to the Fire Alarm System Control Panel's supervised "Class B" Signaling Line Circuit (SLC).
- B. An output connection shall also be provided in the base of the Heat Detector for connections to the following items:
  - 1. Sounder base rated at a minimum of 85 dBA with a low frequency sound.
  - 2. Isolator base.
- C. Provide remote indicating lamps for Heat Detectors that when installed, the Light Emitting Diodes (LEDs) are not visible from the walking surface / floor, such as when installed above a ceiling, at an elevation higher than 15'-0" above finished floor, in an attic, etc.
- D. Provide anti-ligature guards for Heat Detectors installed in areas subject to mechanical damage.

# 2.11 SMOKE DETECTORS

- A. Smoke Detectors shall be 24 Volts D.C., Intelligent, Analog, and Addressable that shall connect to the Fire Alarm System Control Panel's supervised "Class B" Signaling Line Circuit (SLC).
- B. An output connection shall also be provided in the base of the Smoke Detector for connections to the following items:
  - 1. Sounder base rated at a minimum of 85 dBA.
  - 2. Isolator base.
- C. Upon receiving an alarm signal at the Fire Alarm Control Panel from a system style Smoke Detector (outside of a dwelling unit), all notification appliances shall operate.
- D. Provide remote indicating lamps for Smoke Detectors that when installed. The Light Emitting Diodes (LEDs) are not visible from the walking surface / floor, such as when installed above a ceiling, at an elevation higher than 15'-0" above finished floor, etc.
- E. Provide anti-ligature guards for Strobe Only Appliances installed in areas subject to mechanical damage.

## 2.12 DUCT SMOKE DETECTORS

- A. Duct Smoke Detectors shall be Intelligent, Analog, Addressable, 24 Volts D.C. type with visual alarm and power indicators, and a reset switch that shall connect to the Fire Alarm System Control Panel's supervised "Class B" Signaling Line Circuit (SLC) loops for monitoring and control.
- B. Provide remote indicating lamps for Dust Smoke Detectors that when installed, the Light Emitting Diodes (LEDs) are not visible from the walking surface / floor or when installed at an elevation higher than 15'-0" above finished floor.

# 2.13 DUCT SMOKE DETECTOR REMOTE TEST STATIONS

- A. Provide one (1) Duct Smoke Detector Remote Test Station for each duct smoke detector installed that is not visible or readily accessible from the floor.
- B. The use of a single Duct Smoke Detector Remote Test Station to serve multiple duct smoke detectors will not be allowed.
- C. A key switch on the Duct Smoke Detector Remote Test Station shall be used to select the connected duct smoke detector for testing or resetting.

# 2.14 MULTI-CRITERIA DETECTORS

- A. Multi-Criteria Detectors shall be listed to and be compatible with the Fire Alarm System Control Panel.
- B. Multi-Criteria Detectors shall be 24 Volts D.C., Intelligent, Analog, and Addressable that shall connect to the Fire Alarm System Control Panel's supervised "Class B" Signaling Line Circuit (SLC).
- C. An output connection shall also be provided in the base of the Multi-Criteria Detector for connections to the following items:
  - 1. Sounder base rated at a minimum of 85 dBA with low frequency sound.
  - 2. Isolator base.
- D. Provide remote indicating lamps for multi-Criteria Detectors that when installed. The Light Emitting Diodes (LEDs) are not visible from the walking surface / floor, such as when installed above a ceiling, at an elevation higher than 15'-0" above finished floor, etc.
- E. Provide anti-ligature guards for multi-Criteria Detectors installed in areas subject to mechanical damage.

## 2.15 STROBE ONLY APPLIANCES

- A. Strobe Only Appliances shall be compatible with the Fire Alarm System Control Panel.
- B. Strobe Only Appliances shall connect to the Fire Alarm System Control Panel's Notification Appliance Circuits (NAC).
- C. Strobe Only Appliances shall have the following characteristics:
  - 1. Shall be 24 Volts D.C.
  - 2. Be installed on the ceiling or on the wall.
  - 3. Shall be white finished.
  - 4. Tamper resistant construction.
  - 5. Shall flash at a rate of one flash per second at 1Hz over the strobes entire operating voltage.
  - 6. Shall have field selectable candela settings.
  - 7. Shall be plug-in type.
  - 8. Shall terminate at a universal mounting plate.
- D. Strobe Only Appliances installed in interior climate-controlled spaces shall have an operating temperature between 32°F and 120°F.
- E. Weatherproof Strobe Only Appliances installed outdoors or in spaces of high humidity shall have the following characteristics:
  - 1. Shall be listed for outdoor use by UL.
  - 2. Shall have an operating temperature between -40°F and 151°F.
  - 3. Shall be provided with an outdoor/weatherproof back box with:

- a. Conduit entries of  $\frac{1}{2}$ " and  $\frac{3}{4}$ ".
- b. Weatherproof sealant per the manufacturer's recommendations to prevent moisture from entering the structure.

# 2.16 COMBINATION HORN / STROBE APPLIANCES

- A. Combination Horn / Strobe Appliances shall be compatible with the Fire Alarm System Control Panel.
- B. Combination Horn / Strobe Appliances shall connect to the Fire Alarm System Control Panel's Notification Appliance Circuits (NAC).
- C. The Horn Appliance shall be powered independently of the Strobe Appliance on a coded or noncoded power supply.
- D. Combination Horn / Strobe Appliances shall have the following characteristics:
  - 1. Shall be 24 Volts D.C.
  - 2. Be installed on the ceiling or on the wall.
  - 3. Shall be white finished.
  - 4. Tamper resistant construction.
  - 5. Shall have three (3) audibility options and an option to switch between a temporal threepattern and a non-temporal (continuous) pattern.
  - 6. Shall produce a nominal sound output of 82 dBA at 10'-0".
  - 7. Shall produce a maximum sound output of 90 dBA at 10'-0".
  - 8. Shall flash at a rate of one flash per second at 1Hz over the strobes entire operating voltage.
  - 9. Shall have field selectable candela settings.
  - 10. Shall be plug-in type.
  - 11. Shall terminate at a universal mounting plate.
  - 12. Shall be backward compatible.
- E. The Combination Horn / Strobe Appliance rated decibel output shall be de-rated by 6 decibels each time the distance is doubled as follows:
  - 1. At a distance of 10'-0" from sounder: Rated dB Output.
  - 2. At a distance of 20'-0" from sounder: Rated dB Output less 6 dB.
  - 3. At a distance of 40'-0" from sounder: Rated dB Output less 12 dB.
- F. Combination Horn / Strobe Appliances installed in interior climate-controlled spaces shall have an operating temperature between 32°F and 120°F.
- G. Weatherproof Combination Horn / Strobe Appliances installed outdoors or in spaces of high humidity shall have the following characteristics:
  - 1. Shall be listed for outdoor use by UL.
  - 2. Shall have an operating temperature between -40°F and 151°F.
  - 3. Shall be provided with an outdoor/weatherproof back box with:
    - a. Conduit entries of  $\frac{1}{2}$ " and  $\frac{3}{4}$ ".
    - b. Weatherproof sealant per the manufacturer's recommendations to prevent moisture from entering the structure.

## 2.17 DAMAGE STOPPERS (WIRE GUARDS)

A. The Damage Stopper (Wire Guard) shall be UL Listed to U.S. safety standards for use with specific Fire Alarm System devices.

#### KING COUNTY HOUSING AUTHORITY - BURIEN PARK FIRE MONITORING SYSTEM UPGRADE

- B. Damage Stoppers (Wire Guards) shall be provided where Fire Alarm System devices (i.e. Strobes, Horns, Smoke Detectors, Heat Detectors, Beam Detectors, Manual Pull Stations, etc.) are subject to vandalism or damage due to flying objects (i.e. Gymnasiums, Multi-Purpose Rooms, Play Areas, etc.)
- C. Provide Cold-Rolled Steel Damage Stoppers (Wire Guards) with a white finished coating to protect Fire Alarm System devices from vandalism or accidental damage in spaces indicated on the contract documents.
- D. The Damage Stopper (Wire Guard) shall be fabricated from 9-gauge cold rolled steel with a white corrosion-resistant polyester coating.
- E. The Detector Damage Stopper (Wire Guard) shall be available for flush mount or with a spacer for surface mounted applications.
- F. Detector Damage Stopper (Wire Guard) shall include four (4) stainless steel tamper resistant #8 X 2" snake eye fasteners for added protection against vandalism or accidental damage.
- G. Detector Damage Stopper (Wire Guard) shall be provided with an easy means of installation and removal of the Damage Stopper (Wire Guard) to facilitate servicing of smoke detector.
- H. Provide Damage Stopper (Wire Guard) with conduit spacers for mounting over surface mounted Fire Alarm System devices, with or without conduit.

# 2.18 GRAPHIC MAPS

- A. Provide a full color graphical representation of the floor plan(s) that shall be installed directly adjacent to each Fire Alarm Remote Annunciator Panel and by the Fire Alarm System Control Panel.
- B. Graphic maps shall be produced and manufactured by a professional graphic map company. Suggested retailer is H.R. Kirkland or equivalent.
- C. Graphic Maps shall be a minimum of 11"x17" in size, but shall be based upon the actual building footprint with all text being at least a 1/8" scale.
- D. Graphic Maps shall include the following information at a minimum:
  - 1. Building Name(s) (and numbers where applicable). The text shall be **black in color** and <sup>1</sup>/<sub>2</sub>" Scale.
  - 2. Room Names and Numbers. Blue Bold <sup>1</sup>/<sub>4</sub>" Text.
  - 3. Doors.
  - 4. Location of the Fire Alarm Remote Annunciator Panel. Red in Color.
  - 5. Location of the Fire Alarm System Control Panel. Red in Color.
  - 6. End-of-Line resistor locations (Class "B" circuits only).
  - 7. A "You Are Here" with an arrow pointing at the wall or area location of where Graphic Map is to be installed. **Red Text**.
  - 8. Show the system(s) being monitored by the Fire Alarm System.
  - 9. Provide a System Legend at the top of each Graphic Map indicating all initiation device types and the following applicable systems:
    - a. Fire Protection Sprinkler System Post Indicator Valve(s)
    - b. Fire Protection Sprinkler System Water Flow Switch(s)
    - c. Fire Protection Sprinkler System Tamper Switch(s)
    - d. Fire Protection Sprinkler System Pressure Switch(s)
    - e. Other systems that would typically interface to the Fire Alarm System
  - 10. "North" arrow **Black in Color**.
  - 11. Provide the image/logo and name of the Owner at the top of each Graphic Map.

#### KING COUNTY HOUSING AUTHORITY - BURIEN PARK FIRE MONITORING SYSTEM UPGRADE

- E. Each Graphic Map shall have all the initiation devices shown in red color at their locations with the device address in green color.
  - 1. Manual Pull Stations
  - 2. Smoke Detectors
  - 3. Heat Detectors
  - 4. Duct Detectors
  - 5. Carbon Monoxide Detectors
  - 6. Control Relays
  - 7. Sprinkler Waterflow Switches
- F. The room numbering system depicted on each Graphic Map shall match that of the final signage and room identification system adopted by the Owner. These shall be larger than the device addresses. This text shall be <sup>1</sup>/<sub>4</sub>" and **Blue in Color**.
- G. For Multi-Story Buildings:
  - 1. The bottom of each Graphic Map shall be the lowest level of the building.
  - 2. The top of each Graphic Map shall be the highest level of the building.
- H. Graphic Maps shall be secured in a black anodized aluminum frame. The map shall be non-fading and non-peeling.
- I. Graphic Maps installed on the interior of the building shall consist of the following:
  - 1. Printed on the reverse side of 10 mil polycarbonate Lexan.
  - 2. Standard background shall be white.
  - 3. The Lexan image shall mount to a rigid 1/8" substrate with removable adhesive mounts.
  - 4. The Graphic Map shall be secured to a black anodized aluminum frame.
  - 5. Provide Graphic Map with a concealed security hanging system to prevent unauthorized removal.
- J. Graphic Maps installed on the exterior of the building shall consist of the following:
  - 1. Printed on 1/8" silver brushed aluminum, white aluminum, or stainless steel.
  - 2. The Graphic Map shall be designed to attach to an exterior wall by a screw located in each of the four corners.
  - 3. The Graphic Map shall be non-fading and non-peeling.

# 2.19 MONITOR MODULES

- A. Monitor Modules shall be listed to and be compatible with the Fire Alarm System Control Panel.
- B. Provide an addressable Monitor Module to supervise a circuit of dry contact input devices.
- C. Monitor Modules shall have built-in type identification that automatically identifies the devices as a Monitor Module to the Fire Alarm System Control Panel.
- D. Monitor Modules shall monitor Alarm, Trouble, and Supervisory outputs for the following Specialty Systems:
  - 1. Pre-Action System
  - 2. Deluge System
  - 3. Clean Agent Suppression System
  - 4. Hood Suppression System
  - 5. Other systems that would typically interface to the Fire Alarm System.

### 2.20 RELAY MODULES

- A. Relay Modules shall be listed to and be compatible with the Fire Alarm System Control Panel.
- B. The Relay Module shall provide two (2) isolated sets of "Form C" contacts, which operate as a Double Pole Double Throw (DPDT) switch rated at up to:
  - 1. 1 Amp at 30 Volts D.C. of inductive load.
  - 2. 2 Amps at 30 Volts D.C. (coded) of resistive load.
  - 3. 3 Amps at 30 Volts D.C. for non-coded applications.
- C. The Relay Module shall not provide supervision of the Notification Appliance Circuit (NAC).
- D. Relay Modules shall have both normally open and normally closed connections available for field cabling.
- E. Addressable Relay Modules shall be provided for the following:
  - 1. Duct Smoke Detectors
  - 2. HVAC Systems
  - 3. Magnetic Door Holders
  - 4. Magnetic Door Releases
  - 5. Other building functions.

#### 2.21 MULTI-VOLTAGE RELAY MODULES (RELAY IN BOX)

- A. Multi-Voltage Relay Modules shall be listed to UL #864 "Standard for Control Units and Accessories for Fire Alarm Systems" and shall be approved for fire protection service.
- B. Multi-Voltage Relay Modules shall allow a compatible Fire Alarm System Control Panel to switch discrete contacts by coded command.
- C. Multi-Voltage Relay Modules shall be used for high-current switching applications such as fan and damper assembly control, door control, air handling unit controls, and other types of system interfacing.
- D. Multi-Voltage Relay Modules shall have one (1) "Form C" contact which operate as a Single Pole Double Throw (SPDT) relay with a red activation Light Emitting Diode (LED).
- E. Multi-Voltage Relay Modules shall be mounted into a steel enclosure that has a removable front cover to provide easy access with a Light Emitting Diode (LED) viewing hole.
- F. The Multi-Voltage Relay Module shall allow the Fire Alarm System Control Panel to switch the "Form C" contact upon command.
- G. The Multi-Voltage Relay Module shall not provide supervision of the Notification Appliance Circuit (NAC).
- H. Multi-Voltage Relay Modules shall have both normally open and normally closed connections available for field cabling.
- I. Multi-Voltage Relay Modules shall be capable of operating on a 24 Volts D.C., 120 Volts A.C., or 240 Volts A.C. power source.
- J. Multi-Voltage Relay Modules shall have a Light Emitting Diode (LED) that is controlled by the Fire Alarm System Control Panel to indicate module status.
- K. Coded signals, transmitted from the Fire Alarm System Control Panel, can cause the Light Emitting Diode (LED) to blink, latch on, or latch off.

# 2.22 CONTROL MODULES

A. Control Modules shall be listed to and be compatible with the Fire Alarm System Control Panel.

- B. Power for the Control Module shall be provided by the 24 Volts D.C. Signaling Line Circuit (SLC) loop to reduce cabling connection requirements.
- C. Control Modules shall be capable of Class "A B" operation.
- D. Addressable Control Modules shall be activated through Fire Alarm System Control Panel programming on a select basis (zone or area of coverage).
- E. Upon programming command from the Fire Alarm System Control Panel, the Control Module shall disconnect the supervision and connect the external power supply in the proper polarity across the load device.
- F. The disconnection of the supervision shall provide a positive indication to the Fire Alarm System Control Panel that the Control Nodule has turned "On".

# 2.23 ISOLATION MODULES

- A. Isolation Modules shall be listed to and be compatible with the Fire Alarm System Control Panel.
- B. Isolation Modules shall be provided to automatically isolate wire-to-wire short circuits on Signaling Line Circuit (SLC) loops.
- C. A maximum of 20 devices shall be provided between Isolation Modules on the Signaling Line Circuit (SLC) loop and limits the number of modules or detectors that may be rendered inoperative by a short circuit fault on the Signaling Line Circuit (SLC) Loop.
- D. If a wire-to-wire short occurs, the Isolation Module shall automatically open-circuit (disconnect) the Signaling Line Circuit (SLC) loop and prevent the short from causing failure of the entire Signaling Line Circuit (SLC) loop.

# 2.24 REMOTE INDICATING LAMPS

- A. The Remote Indicating Lamp shall provide status indication by a single RED Light Emitting Diode (LED),
- B. The RED Light Emitting Diode (LED) shall be mounted on a single gang plate.
- C. Provide label on plate indicting device designation in concealed space above.

## 2.25 MAGNETIC DOOR HOLDERS

- A. Magnetic Door Holders shall be listed to UL #228 "Standard for Door Closers-Holders, with or without Integral Smoke Detectors" and shall be approved for fire protection service.
- B. Magnetic Door Holders shall consist of both an electromagnet and an armature assembly.
- C. Magnetic Door Holders shall be rated for continuous duty and operate using a 120 Volts A.C. power source.
- D. Activation of the Fire Alarm System shall automatically release the Magnetic Door Holders allowing the fire rated doors to close and shall remain in the release mode until the Fire Alarm System Control Panel is reset.

## 2.26 MAGNETIC DOOR LOCKS

- A. Magnetic Door Locks shall be listed to UL #228 "Standard for Door Closers-Holders, with or without Integral Smoke Detectors" and shall be approved for fire protection service.
- B. Magnetic Door Locks shall consist of both an electromagnet and an armature assembly.
- C. Magnetic Door Locks shall be rated for continuous duty and operate using a 120 Volts A.C. power source.

D. Activation of the Fire Alarm System shall automatically release the Magnetic Door Locks unlocking the doors and shall remain in the release mode until the Fire Alarm System Control Panel is reset.

# 2.27 SYSTEMS PLYWOOD BACKBOARD(S)

- A. Plywood Backboard shall be used to mount all Fire Alarm System enclosures to any wall or surface, even if wall is concrete or CMU.
- B. Mounting of equipment shall be logically placed, and shall be located to accommodate future growth of the Fire Alarm System.
- C. The Systems Plywood Backboard shall be securely fastened to the wall to accommodate no less than ten times the total weight of the equipment to be mounted or 150 pounds, whichever is greater.
- D. The Systems Plywood Backboard shall be a minimum of 3/4", APA exterior grade Douglas Fir A-C that is fire retardant having a flame spread rating not more than 25 when tested in accordance with ASTM E-84.
- E. Provide Systems Plywood Backboard from 1'-0" above finished floor up to the ceiling height or 10'-0", whichever is lower.
- F. The entire backboard shall be painted with three (3) coats of fire-retardant paint (the color shall match the adjacent surface).

# 2.28 UNIVERSAL DIGITAL ALARM COMMUNICATOR TRANSMITTER (UDACT)

- A. The Universal Digital Alarm Communicating Transmitter (UDACT) shall be listed to and be compatible with the Fire Alarm System Control Panel.
- B. The Universal Digital Alarm Communicating Transmitter (UDACT) is an interface for communicating digital information between a Fire Alarm System Control Panel and central station monitoring company.
- C. Cabling connections between the Universal Digital Communicator Transmitter (UDACT) and the Fire Alarm System Control Panel shall be supervised with one pair of cabling for power and one pair of cabling for multiplexed communication of overall system status.
- D. The Universal Digital Communicator Transmitter (UDACT) shall communicate the following vital system information:
  - 1. Independent zone (alarm, trouble and supervisory).
  - 2. Independent addressable device status.
  - 3. AC power loss.
  - 4. Low battery (DC power).
  - 5. Earth fault.
  - 6. System off normal.
  - 7. 12 and 24-hour test signal.
  - 8. Abnormal test signal (per UL requirements).
  - 9. EIA-485 communication failure.
  - 10. Phone line failure.
- E. An IP Communicator option shall be available to interface to the Universal Digital Communicator Transmitter (UDACT) and be capable of transmitting signals over the internet/intranet to a compatible receiver.

# 2.29 AES WIRELESS TRANSCEIVER

- A. AES Wireless Transceiver shall be listed to UL #365 " Standard for Police Station Connected Burglar Alarm Units and Systems", UL #864 "Commercial Fire Alarm Requirements for Primary Standalone Communication", UL #1681 "Standard for Wiring Device Configurations" and meet N.F.P.A. #72 requirements.
- B. The AES Wireless Transceiver (AES 7788F-ULP) shall provide a wireless communication link between the Fire Alarm System Control Panel and the central station monitoring company receiver via telephone lines connected to the Universal Digital Communicator Transmitter (UDACT).
- C. The AES Wireless Transceiver shall be capable of supporting Alarm, Supervisory, and Trouble signals from the Fire Alarm System Control Panel and shall be able to monitor telephone lines, antenna cuts, battery status, and AC power status.
- D. The standard frequency range of the AES Wireless Transceiver shall be 450-470 MHz and shall be narrow band compliant.
- E. The AES Wireless Transceiver shall be provided within a full-sized rugged metal enclosure.
- F. The Fire Alarm System Contractor shall confirm radio signal strength and provide appropriate antenna.
- G. Exterior antenna installations shall require all exterior building penetrations to be sealed.

#### 2.30 ANTENNAS

- A. Antennas shall be omnidirectional coaxial halfwave dipole type for radio transmitters with a driving point impedance to match transmitter output.
- B. VHF Antennas provide transmission and reception of the VHF RF signals between the radio Transmitter and the Radio Frequency Modem that is connected to the Radio Central Receiving System.
- C. The antenna and antenna mounts shall be corrosion resistant and designed to withstand wind velocities up to 100 m.p.h.
- D. Do not mount antennas to any portion of the building roofing system.
- E. Protect the antenna from physical damage.
- F. The Antenna shall be provided with a Lightning Arrestor to drain static charges from the antenna system.
- G. The Lightning Arrestor shall allow direct earth ground connection in accordance with N.F.P.A.
   #70 Section 810-21 while preventing are energy from being coupled to the equipment through the coaxial shields.
- H. The use of enlarged coaxial cabling shall require Voltage Drop Calculations.

# 2.31 TRANSIENT VOLTAGE SURGE PROTECTION

- A. If not provided as an integral part of the Fire Alarm System power supply, an external means of Transient Voltage Surge Protection shall be provided for all components of the system.
- B. The means of Transient Voltage Surge Protection shall be listed to UL #497A "Standard for Secondary Protectors for Communications Circuits", UL #1283 "Standard for Electromagnetic Interference Filters", UL #1449 "Standard for Surge Protective Devices", and shall be approved for fire protection service.
- C. All circuits shall be provided with transient suppression devices and the system shall be designed to permit simultaneous operation of all circuits without interference or loss of signals.

- D. Transient Voltage Surge Protection shall have a minimum energy handling of 70 Joules on line to line, line to neutral, and line to ground spikes.
- E. The response time for Transient Voltage Surge Protection shall be 5 nanoseconds or less and shall begin at 140 Volts A.C.
- F. Provide one (1) dedicated Transient Voltage Surge Suppressor (TVSS) for each 120 Volts A.C. hard wired connection point.

# 2.32 FIRE PROTECTION SYSTEM CONNECTIONS

- A. Fire Sprinkler System Connections shall be listed to UL #346 "Standard for Waterflow Indicators for Fire Protective Signaling Systems", UL #864 "Standard for Control Units and Accessories for Fire Alarm Systems" and shall be approved for fire protection service.
- B. Fire Protection Sprinkler System devices shall be connected to the Fire Alarm System Control Panel so that the movement of a valve and/or switch shall notify the Fire Alarm System.
- C. The Fire Protection Sprinkler Contractor shall provide and install all fire protection sprinkler system switches and/or equipment that include, but are not limited to following:
  - 1. Post Indicator Valve (PIV) Tamper Switch(s).
  - 2. Tamper Switch(s).
  - 3. Water Flow Switch(s).
  - 4. Pressure Switch(s)
  - 5. Other systems that would typically interface to the Fire Alarm System.
- D. The Fire Alarm System Contractor / Electrical Contractor shall provide and install the conduit, junction boxes, couplers, connectors, cabling, terminations, and the necessary Fire Alarm System equipment to monitor and/or power the fire sprinkler system switches and equipment.
- E. Each fire protection sprinkler system tamper switch shall be provided with a Monitor Module by the Fire Alarm System Contractor.
- F. Fire protection sprinkler system tamper switches on the valve controlling the backflow preventer full forward flow test piping shall be connected to the Fire Alarm System Control Panel such that the movement of a valve from the normally closed position shall initiate a supervisory signal.
- G. Fire protection sprinkler system tamper switches on all other valves except for the valve controlling the backflow preventer full forward flow test piping shall be connected to the Fire Alarm System Control Panel such that the movement of a valve from the normally open position shall initiate a supervisory signal.
- H. The Fire Alarm System Contractor shall coordinate locations and quantities of Fire Protection Sprinkler System devices with the Fire Protection Sprinkler System Contractor.
- I. Fire Protection Sprinkler System Electric Alarm Bell
  - 1. The Fire Alarm System Contractor shall provide an electric alarm bell.
  - 2. The Fire Protection system electric alarm bell shall operate on a 24 Volts D.C. power supply that shall be powered by the Fire Alarm System Control Panel allowing the electric bell to be on a back-up power supply.
  - 3. The Fire Alarm System Contractor / Electrical Contractor shall connect the sprinkler system electric alarm bell to the Fire Alarm system Control Panel.
  - 4. Coordinate installation location of the electric alarm bell with the Fire Protection Sprinkler System Contractor.
  - 5. The sprinkler system electric alarm bell shall activate upon the flow of water past the water flow switch or pressure switch only.
  - 6. The sprinkler system electric alarm bell shall be silenced upon the flow of water past the water flow switch or pressure switch terminating and water flow switch or pressure switch returning to a "Normal" condition.

# 2.33 FAN / DAMPER CONTROL CIRCUITS

- A. Fan shutdown control circuits and smoke removal circuits shall be electrically supervised per N.F.P.A. #72 requirements.
- B. Provide a single "Form C" isolated contact output and cabling from the Fire Alarm System to the Energy Management Control System (EMCS).
- C. Provide a second isolated contact for automatic closure of smoke dampers and combination smoke / fire dampers.
- D. Upon activation of a general "Alarm" condition in the area in which the smoke damper or combination fire / smoke damper is located, the smoke damper or combination fire / smoke damper shall automatically close and the mechanical equipment shall be disabled.
- E. Provide all necessary connections, programming and testing for the shutdown of affected mechanical equipment.
- F. Power supply for damper actuators shall be provided by the Electrical Contractor.
- G. Fusible link style dampers shall not be connected to the Fire Alarm System.

# 2.34 WIREMOLD SURFACE RACEWAY

- A. Wiremold Surface Raceway shall be meet the requirements of Underwriters Laboratories Inc. and conform to U.S. Federal Specification W-C-582.
- B. Wiremold Surface Raceway shall be in accordance with N.F.P.A. #70, local requirements, and state requirements.
- C. Wiremold Surface Raceway shall be constructed of steel with a minimum thickness of 0.040".
- D. Wiremold Surface Raceway shall have the following features:
  - 1. Rugged steel raceway.
  - 2. Low-profile and unobtrusive appearance.
  - 3. Base and cover are preassembled as a one-piece unit.
  - 4. Surface mounting.
  - 5. Full line of fittings.
  - 6. Fittings have removable covers.
  - 7. UL #5 "Standard for Surface Metal Raceways and Fittings" and ADA compliant.

# 2.35 WET RATED CABLES

- A. Wet Rated Cables shall have a flame rating that meet UL #1685 "Standard for Vertical-Tray Fire-Propagation and Smoke-Release Test for Electrical and Optical-Fiber Cables" requirements.
- B. Wet Rated Cables shall be Type FPL, PLTC, or CL3 cables that meet the 300 Volt requirements as specified in N.F.P.A. #70.
- C. Wet Rated Cables shall be rated for "Direct Burial" or "Underground in Conduit" installations.
  - 1. "Direct Burial" rated cables shall consist of the following:
    - a. ASTM Bare Copper.
    - b. PVC Insulation with Nylon.
    - c. Twisted Pair or Cabled Construction.
    - d. Overall Shield 100% Coverage of Aluminum Polyester Foil with Drain Wire.
    - e. Water Blocked Construction.
    - f. Overall Sunlight / Moisture Resistant PVC Jacket.
  - 2. "Underground in Conduit" rated cables shall consist of the following:

- a. ASTM Bare Copper.
- b. PVC Insulation.
- c. Short Twisted Construction.
- d. Unshielded.
- e. Water Blocked Construction.
- f. Overall Sunlight / Moisture Resistant PVC Jacket.

#### 2.36 FIRE ALARM SYSTEM CIRCUITS

- A. Notification Appliance Circuit (NAC) circuits shall be arranged such that there is a minimum of one horn circuit per floor of the building or smoke zone whichever is greater, but not more than 25 devices per circuit.
- B. Notification Appliance Circuit (NAC) circuits and control equipment shall be arranged such that loss of any one (1) Horn circuit will not cause the loss of any other horn circuit in the system.
- C. Elevator Interface to the Fire Alarm System:
  - 1. Activation of a smoke detector located in any Elevator Lobby or Elevator Machine Room shall initiate the "Elevator Recall" feature.
    - a. All elevator cabs shall return to the "Primary" floor of egress when the smoke detector activated is not located on the "Primary" floor of egress.
    - b. All elevator cabs shall return to the "Alternate" floor of egress when the active smoke detector is located on the "Primary" floor of egress.
  - 2. Activation of a heat detector located in the bottom of Hoistway shall initiate the "Elevator Recall" feature.
    - a. All elevator cabs shall return to the "Alternate" floor of egress when the active Heat detector is activated.
  - 3. The heat detector installed in the Elevator Machine Room shall be a mechanical style, 135°F fixed temperature activation having dual contacts that are in the normally open position for the following features:
    - a. One set of contacts shall be used to monitor integrity of the circuit by the Fire Alarm System Control Panel.
    - b. One set of contacts shall be used to initiate the "Shunt Trip Breaker" feature in which power to the elevator is terminated and the Elevator instantaneously shut down in accordance with ANSI A17.1 requirement.
  - 4. Installation of the heat detector serving the bottom of Hoistway or Elevator Machine Room shall be coordinated with the Elevator Contractor, and Fire Protection Sprinkler System Contractor.

# **PART 3 - EXECUTION**

#### 3.1 INSTALLATION

- A. Installation, workmanship, fabrication, assembly, erection, examination, inspection, and testing shall be in accordance with N.F.P.A. #72 except as modified herein.
- B. The work performed under this specification shall be of good quality and performed in a workmanlike manner. In this context "Good Quality" means the work shall meet industry technical standards and quality of appearance. The Owner reserves the right to reject all or a portion of the work performed, either on technical or aesthetic grounds.
- C. The authorized representative of the manufacturer of the major equipment, such as control panels, shall be responsible for the satisfactory installation of the complete system.
- D. All equipment shall be attached to walls and ceiling/floor assemblies and shall be held firmly in place (e.g., detectors shall not be supported solely by suspended ceilings).

- E. All equipment and components shall be installed in strict compliance with each manufacturer's recommendations. Consult the manufacturer's installation manuals for all cabling diagrams, schematics, physical equipment sizes, etc. before beginning system installation and refer to the riser / connection diagram for all specific system installation / termination / cabling data.
- F. Fasteners and supports shall be adequate to support the required load.

# 3.2 FLEXIBILITY IN SYSTEM DESIGN

- A. The Fire Alarm System contractor shall provide flexibility in their design to accommodate future expansion or tenant improvements.
- B. Provide all quantities of equipment as specified, while maintaining the "Spare Capacity" requirements listed in this Specification.

## 3.3 FIRE ALARM SYSTEM MOUNTING HEIGHTS AND LOCATIONS

- A. Fire Alarm System Control Panel (FACP):
  - 1. The Fire Alarm System Control Panel shall be installed in the main electrical room. This is accessed by going through the sprinkler riser room.
  - 2. The Fire Alarm System Control Panel shall be flush mounted when located in finished areas and may be surface mounted when located in unfinished areas.
  - 3. The top of the Fire Alarm System Control Panel shall be located 60" above the finished floor, unless noted otherwise and shall be installed level.
- B. Fire Alarm System Terminal Cabinets:
  - 1. Where Fire Alarm System Terminal Cabinets are required, they shall be installed within spaces designated for electrical equipment (Electrical Rooms, MDF Rooms, IDF Rooms, etc.).
  - 2. Fire Alarm System Terminal Cabinets shall be flush mounted when located in finished areas and may be surface mounted when located in unfinished areas.
  - 3. The top of the Fire Alarm System Terminal Cabinet shall be located 60" above the finished floor, unless noted otherwise and shall be installed level.
- C. Fire Alarm Remote Annunciator Panel(s) (FARAP):
  - 1. The Fire Alarm Remote Annunciator Panel(s) shall be installed in the location indicated on the contract documents.
  - 2. The Fire Alarm Remote Annunciator Panel(s) shall be flush mounted when located in finished areas and may be surface mounted when located in unfinished areas.
  - 3. The top of the Fire Alarm Remote Annunciator Panel(s) (FARAP) shall be located 54" above the finished floor, unless noted otherwise and shall be installed level.
- D. Multi-Criteria Detectors:
  - 1. Multi-Criteria Detectors in Dwelling Units shall be installed in the following locations:
    - a. On every level of a dwelling unit.
    - b. Inside every sleeping area of a dwelling unit.
    - c. In the hall outside of every sleeping area of a dwelling unit.
    - d. At the top and bottom of a stairway.
    - e. In any room that contains a fuel-burning appliance.
  - 2. Listed Multi-Criteria Detector spacing shall be de-rated in accordance with Table 17.6.3.5.1 of N.F.P.A. #72 for spaces having a ceiling height of 10'-0" up to 30'-0" in height.
  - 3. Multi-Criteria Detectors in Dwelling Units shall not be installed in the following locations: a. Within 1'-0" of fluorescent light fixtures.
    - b. Within 20'-0" of sources of combustion particles (Stoves, Furnaces, Water heaters, Space Heaters, etc.).

#### KING COUNTY HOUSING AUTHORITY - BURIEN PARK FIRE MONITORING SYSTEM UPGRADE

- c. Within 10'-0" of Damp, Humid, or Steamy Areas (Showers, Saunas, Dishwashers, etc.).
- d. Within 3'-0" from a door to a bathroom containing a shower or tub.
- e. Within 3'-0" from a supply or exhaust HVAC grille.
- f. Within 3'-0" from the tip of the blade of a ceiling suspended fan.
- g. Within 4" of a ceiling/wall corner.
- h. No further than 3'-0" from the peak of the ceiling measured horizontally.
- i. On the wall lower than 1'-0" down from the ceiling.
- j. In poorly ventilated Kitchens, Garages, and Furnace Rooms.
- k. In air streams near Kitchens.
- 1. In areas where temperatures are regularly below 40°F or above 100°F (Unheated Buildings, Outdoor Rooms, Porches, Unfinished Attics, Basements, etc.).
- m. In very Dusty, Dirty, or Greasy Areas (Directly over Stoves or Ranges, Laundry Rooms, etc.).
- n. In insect infested areas.
- o. Near fresh air vents, ceiling fans, or in very drafty areas.
- E. Strobe Only Appliances:
  - 1. Strobe Only Appliances shall be flush mounted when located in finished areas.
  - 2. Strobe Only Appliances may be surface mounted when located in unfinished areas.
- F. Combination Horn / Strobe Appliances:
  - 1. Combination Horn / Strobe Appliances shall be flush mounted when located in finished areas.
  - 2. Combination Horn / Strobe Appliances may be surface mounted when located in unfinished areas.

### 3.4 DEVICE RELOCATIONS

A. Prior to installation and without extra charge, the Owner may:

- 1. Relocate devices up to 15'-0" from location indicated.
- 2. Change from a ceiling mounted to a wall mounted installation.
- 3. Change from a wall mounted to a ceiling mounted installation.

## 3.5 CONDUIT

- A. Provide and install conduit, junction boxes, couplers, connectors, cabling, terminations, and the necessary Fire Alarm System equipment to monitor and/or power any specialty system control panel(s) and equipment.
- B. The Contractor is responsible for assuring that the conduit size is suitable for the equipment supplied.
- C. All conduit, junction boxes, conduit supports, and hangers shall be concealed in finished areas and may be exposed in unfinished areas.
- D. Cabling installed in walls, below 8'-0" in elevation, above inaccessible ceilings or installed exposed to view shall be installed in conduit.
- E. Conduit shall be in accordance with N.F.P.A. #70, local requirements, and state requirements.
- F. The minimum radius bend of conduit shall be:
  - 1. Ten (10) times the cable outside diameter with no tensile load applied during installation.
  - 2. Twenty (20) times the cable outside diameter with a maximum tensile load of 25 feet/lbs. applied during installation.
- G. Conduit shall not enter the Fire Alarm System Control Panel or any other remotely mounted panel, equipment, or back box, except where conduit entry is specified by the manufacturer.

# 3.6 WIREMOLD SURFACE RACEWAY

- A. Provide and install the Wiremold Surface Raceway, junction boxes, couplers, connectors, cabling, terminations, and the necessary Fire Alarm System equipment to monitor and/or power any specialty system control panel(s) and equipment.
- B. The Contractor is responsible for assuring that the Wiremold Surface Raceway size is suitable for the equipment supplied.
- C. All Wiremold Surface Raceway, junction boxes, conduit supports, and hangers shall be exposed.
- D. Wiremold Surface Raceway shall not enter the Fire Alarm System Control Panel or any other remotely mounted panel, equipment, or back box, except where Wiremold entry is specified by the manufacturer.

# 3.7 CABLING

- A. Cabling for 24 Volts D.C. control, alarm notification, emergency communications, and similar power-limited auxiliary functions may be run in the same conduit as Initiating Device Circuits (IDC) and Signaling Line Circuits (SLC).
- B. The Contractor is responsible for assuring that the cable quantity, size, and type is suitable for the equipment supplied.
- C. Cable must be separated from any open conductors of Power or Class 1 circuits and shall not be placed in any conduit, junction box, or raceway containing these conductors per Article 760 of N.F.P.A. #70.
- D. Do not exceed the cabling distance limitation of the equipment, device(s), cable(s), and/or conductor(s) as recommended by the manufacturer of either equipment and/or cables for each installation application.
- E. All Fire Alarm System cabling must be new and free from insulation scrapes or peeling.
- F. Cabling insulation shall be one of the types required by Article 725-16 of N.F.P.A. #70 and shall be consistently color coded throughout the system.
- G. The Fire Alarm System Control Panel shall be connected to a separate dedicated branch circuit rated for a maximum of 20 amperes at 120 Volts A.C. This circuit shall be labeled at the main power distribution panel as "FIRE ALARM".
- H. Permanent cable markers shall be affixed to all conductors at terminations and splices.
- I. T-Tapping of Class "A" circuits (i.e. Initiating Device Circuits (IDC), Notification Appliance Circuits (NAC), Signaling Line Circuits (SLC) etc.) is not allowed.
- J. T-Tapping of Class "B" circuits (i.e. Initiating Device Circuits (IDC) and Notification Appliance Circuits (NAC) is not allowed.
- K. T-Tapping of Class "B" circuits (i.e. Signaling Line Circuits (SLC) etc.) is allowed.
- L. All cabling terminal blocks shall be the plug-in / removable type and shall be capable of terminating up to 12 AWG cable.
- M. Exposed cabling will be allowed above accessible ceilings only.
  - 1. Class "A" exposed cabling installed vertically in concealed locations shall be provided with a minimum separation distance of 1'-0".
  - 2. Class "A" exposed cabling installed horizontally in concealed locations shall be provided with a minimum separation distance of 4'-0".
- N. Cable not installed in conduit shall have a fire resistance rating suitable for the installation as indicated in N.F.P.A. #70 (e.g., FPLR).

#### KING COUNTY HOUSING AUTHORITY - BURIEN PARK FIRE MONITORING SYSTEM UPGRADE

- O. The Fire Alarm System Contractor shall insure that cables are installed with care, using techniques which prevent kinking, sharp bends, scraping, cutting, deforming the jacket, or other damage. During inspection, evidence of such damage will result in the material being declared unacceptable. The Fire Alarm System Contractor shall replace all unacceptable cabling at no additional expense to the Owner.
- P. For consistency of cabling throughout the entire system equipment, if specific conductor colors are not called out in each system specification, then the following colors shall apply:
  - 1. Red is (+) Positive voltage.
  - 2. Black is (-) Negative voltage.
  - 3. White is common.
  - 4. Green is normally open or normally closed.
- Q. All cabling penetrations into a box, fitting, enclosure, panel, etc. shall be provided with a bushing to protect the cabling from abrasion in accordance with Paragraph 342.46 of N.F.P.A. #70. Hard rubber or compression bushings will not be approved and shall not be used.
- R. In the event of a primary power failure, disconnected back-up battery, an open circuit in the field cabling, or removal of any internal modules a trouble signal shall be activated and remain active until the system is restored to normal condition.
- S. Initiating circuits shall be arranged to serve like categories (manual, smoke, water flow).
- T. No cable other than the detector circuit shall be permitted in conduit feeding detectors unless approved.
- U. Mixed category circuitry shall not be permitted except on signaling line circuits connected to intelligent reporting devices.
- V. Minimum cable sizes shall be as follows:
  - 1. 120 Volts A.C. cabling shall be a minimum of #12 American Wire Gauge (AWG).
  - 2. Initiating Device Circuits (IDC) (Manual Pull Stations, Heat Detectors, Smoke Detectors, Carbon Monoxide Detectors, Duct Smoke Detectors, etc.) shall be a minimum of #16 American Wire Gauge (AWG) twisted shielded pair FPL rated.
  - 3. Notification Appliance Circuits (NAC) (Horns, and Strobes) shall be a minimum of #16 American Wire Gauge (AWG) shielded, twisted FPL rated cable.
  - 4. Signaling Line Circuit (SLC) (Manual Pull Stations, Heat Detectors, Smoke Detectors, Carbon Monoxide Detectors, Duct Smoke Detectors, etc.) shall be a minimum of #16 American Wire Gauge (AWG) twisted FPL rated cable.
  - 5. Heat detectors shall be a minimum of #16 American Wire Gauge (AWG).
  - 6. Linear Heat Detector Cables shall be served by a minimum of #18 American Wire Gauge (AWG) from the Fire Alarm System Control Panel out to the hazard area where it is then connected to the beginning of the Linear Heat Detector Cable portion of the circuit.
  - 7. Monitor modules shall be a minimum of #18 American Wire Gauge (AWG).
  - 8. "Direct Burial" cables shall be a minimum of #16 American Wire Gauge (AWG).
  - 9. "Underground in Conduit" cables shall be a minimum of #16 American Wire Gauge (AWG).
- W. Provide a Fire Alarm System Device Naming Matrix that identifies the nomenclature used on the shop drawing consisting of the following:
  - 1. Circuit Type
  - 2. Circuit Number
  - 3. Device type
  - 4. Device number

- X. Circuit labels shall be provided using an electronic labeler for the following circuit locations:
  - 1. At the Fire Alarm System Control Panel.
  - 2. At all junction boxes.
  - 3. At all addressable devices Label with device address and loop number.

## 3.8 CABLE SUPPORTS

- A. All horizontal cables shall be independently supported from other trade work at a maximum of 4'-0" intervals. At no point shall cables rest on, be tied to, or otherwise secured to electrical conduit, plumbing piping, H.V.A.C. ductwork, Fire Protection Piping, accessible ceiling and/or light fixture hangers, or any other equipment.
- B. Cable shall be secured to building structure by means of approved low voltage cabling supports.
- C. Cabling in any Panel shall be neatly arranged and bundled with cabling ties or approved equivalent, zip ties shall not be utilized.
- D. All open cabling and/or conduit shall be installed parallel or perpendicular to the structure.
- E. Open cable installations shall use insulated mounting supports, "D rings", or "J-Hooks" above accessible ceilings where approved for such use.
- F. Cabling shall be installed near or on structural members as to minimize risk of physical damage by other trades or maintenance personnel servicing the equipment.
- G. Installing open cabling and/or conduit on an exposed area of wall that could have been installed in a less conspicuous manner is not acceptable. Any installation that does not meet this requirement will be required to be removed and the ceiling/wall patched and painted to match adjacent surfaces to the satisfaction of the Owner at no additional cost to the Owner.
- H. Hangers provided under other Divisions shall not be used for support of Fire Alarm System equipment unless permitted by Owner.

## 3.9 JUNCTION BOXES

- A. Provide access panels as needed for junction boxes located above inaccessible ceilings or behind walls.
- B. All junction boxes for the Fire Alarm System shall be painted red.
- C. All Fire Alarm System junction boxes shall be annotated "FA" on the cover in black bold print having minimum character font size of 2" tall by 1" wide.
- D. All Fire Alarm System junction boxes shall be painted red (inside and out) and annotated "FIRE ALARM POWER LIMITED" on the cover in black bold print having a minimum character font size of <sup>1</sup>/<sub>4</sub>" tall by <sup>1</sup>/<sub>4</sub>" wide per WAC 296-46B 760.

## 3.10 GROUNDING

A. A grounding system shall be maintained as required by code.

## 3.11 FORMAL TESTS AND INSPECTIONS

- A. Do not submit a request for formal test and inspection until the preliminary test (including audibility and intelligibility testing results) are completed and corrections are made and approved.
- B. The Fire Alarm System Contractor shall arrange for and obtain all required inspections and certificates pertaining to the Fire Alarm System work and deliver the certificates to the Fire Protection Engineer.
- C. Submit copies of preliminary test results to the Owner for review and approval prior to submitting a request for final acceptance testing with the Authority Having Jurisdiction.

- D. Submit a written request to local fire protection authority for formal inspection at least 14 days before the inspection date.
- E. An experienced technician regularly employed by the system installer shall be present during the inspection.
- F. At this inspection, repeat any or all of the required tests as directed.
- G. Correct defects in work provided by the Contractor and perform additional system tests until the system complies with current code and the contract requirements.
- H. Furnish appliances, equipment, electricity, instruments, connecting devices and personnel for the tests.
- I. Furnish Owner with three (3) copies of test certificates required by testing agencies.

## 3.12 FIRE ALARM SYSTEM TESTING

- A. Upon completion on the system installation, the Fire Alarm System Contractor shall conduct a system test for the Owner, Architect, Engineer, and Authority Having Jurisdiction (for those who wish to attend) to verify operation of the system.
- B. This system test shall be conducted by a factory trained technician.
- C. The Fire Alarm System Contractor shall provide a minimum of (2), two-way communication devices for the system test.
- D. The Fire Alarm System Contractor shall completely fill out all applicable documents contained Section 7.8 "Forms" of N.F.P.A. #72.
- E. If the Fire Alarm System Contractor fails the Authority Having Jurisdiction system test and inspection, the following shall occur:
  - 1. The Fire Alarm System Contractor shall make all of the necessary corrections as required, to pass the Authority Having Jurisdiction testing and inspection.
  - 2. Notify the Authority Having Jurisdiction and schedule another test.
  - 3. Pay all associated fees for additional site visits made by the Authority Having Jurisdiction.
  - 4. Continue making corrections until the Fire Alarm System has been accepted by the Authority Having Jurisdiction.
- F. After acceptance of the system testing, the Fire Alarm System Contractor shall submit a copy of approved test certificates with Authority Having Jurisdiction signature

## 3.13 AUDIBILITY REQUIREMENTS

- A. The Fire Alarm System Contractor shall perform audibility testing in each space of the building prior to acceptance testing.
- B. Decibel readings shall be taken at a point 10'-0" from the appliance at an elevation of 5'-0" above finished floor.
- C. The sound level shall meet both of the following requirements:
  - 1. A minimum of 15 decibels (dBs) above the average ambient sound level.
  - 2. A minimum of 5 decibels (dBs) above the maximum sound level having a minimum duration of 60 seconds.
- D. Decibel measurements shall be taken using the "A-weighted" measurements which are relatively flat from 600 Hz to 7,000 Hz, "B-weighted" (relatively flat from 300 Hz to 4,000 Hz) and "C-weighted" (relatively flat from 700 Hz to 4,000 Hz, measurements will not be acceptable.

# 3.14 INSTRUCTION AND TRAINING PERIOD

- A. Upon completion of the work and after all tests and inspections by the authority(s) having jurisdiction, the Fire Alarm System Contractor shall "Hands On" demonstrate and train the Owner's designated operation and maintenance personnel in the operation and maintenance of the Fire Alarm System.
- B. The Fire Alarm System Contractor's representative shall be a superintendent, foreman, or technician who is knowledgeable in the system installed.
- C. The Fire Alarm System Contractor shall arrange scheduled instruction periods with the Owner's designated operation and maintenance personnel.
- D. The Fire Alarm System Contractor shall provide in their bid the following:
  - 1. One (1) editing session of the control panel programming to address any changes required by the Owner.
  - 2. Training periods shall be based upon complexity of the system installed, but in no case be less than 4 hours in duration.
- E. Upon request of the Owner, a "DVD" of the training period shall be made available by the Fire Alarm System Contractor at no additional cost to the Owner.

# **END OF SECTION**